



NOTES:

The medication list in this guide applies to products distributed by U.S. companies only.

This book contains divrei Torah and should be placed in sheimos after use.

Articles and charts that do not appear in this year's Pesach Guide are available online at star-k.org/passover. If you are unable to access the information online, please email info@star-k.org, or call our office at 410-484-4110 and we will do our best to accommodate you.

For updated Passover product information and medicine information, visit www.star-k.org/passover.

For updated Passover medicine information, visit www.kehilasyaakov.org.

Copyright: ©2025 STAR-K Certification, Inc. All rights reserved.

May not be reproduced in any form without permission of STAR-K Certification, Inc.

STAR-K Kosher Certification

122 Slade Avenue, Suite 300, Baltimore, MD 21208-4996

Tel: 410-484-4110 Fax: 410-653-9294

www.star-k.org

Kollel Los Angeles

223 South Formosa Avenue Los Angeles, CA 90036 Tel: 323-933-7193

Distributed by:

Israel Book Shop

501 Prospect Street Lakewood, NJ 08701 Tel: 732-901-3009

Fax: 732-901-4012

e-mail: info@israelbookshoppublications.com

ISBN 979-8-88673-279-5

Thank you to Rabbi Dovid Heber and Rabbi Zvi Goldberg for their assistance in publishing this Pesach Guide. We also wish to thank our entire rabbinic staff as well as Rabbi Eli Reidler for their help.

Additionally, this publication would not have been possible without the support and dedication of our STAR-K project team: Mrs. Yehudis Barer, Mrs. Rivky Benyowitz, Mrs. Yaffa Censor, Mrs. Rivka Leah Goldman, Mrs. Pesi Herskovitz, Ms. Adina Michelsohn, Mrs. Ali Sebbag and Mrs. Margie Steinberg; and our design team at AMF Creative, headed by Mrs. Shira Pepper, with layout support by Mrs. Eliana Woodland. We also wish to thank Mrs. Brendel Plonka, RDN, for her input regarding individuals with diabetes and other medical conditions.

Kollel of Los Angeles is truly indebted to Mr. and Mrs. Chuna Zev (Leon) Garfield of PC Paramedic Inc. (323.449.2181 | Leon@Pcpar.org) for creating and maintaining the computer program for this project. Without their help, this project would not have been as successful.



FOUNDING ROSHEI KOLLEL

Rav Chaim Fasman זע"ל Rav Moshe Rubenstein שליט"א

ROSH KOLLEL

Ray Shmuel Fasman

BAIS MEDRASH

7216 Beverly Boulevard Los Angeles, CA 90036

OFFICE

223 S. Formosa Avenue Los Angeles, CA 90036

TEL 323.933.7193 FAX 323.933.7493 EMAIL: office@kollella.com Dear Friend.

Chasdei Hashem, the Kollel has been zoche to provide the tzibbur with the Passover Medicines and Cosmetics Guide for some 34 years. We daven to Hashem to be able to continue this practice for many years to come. This is done with the hope of increasing your Pesach convenience and limiting its cost. The Guide is the original research of Rav Gershon Bess אין שליט", rav of the Congregation Kehilas Yaakov and an alumnus of Kollel Los Angeles.

While several prominent *rabbonim* have questioned the need for this list, Rav Yosef Shalom Eliyashiv זצוק"ל, Rav Shmuel Wosner זצוק"ל, and other *Gedolei Yisroel* have urged, both for reasons in מנהג and that the established practice be continued. (Refer to "Medicine List Guidelines" and "Personal Care Guidelines" inside.)

For any further questions, you may email Rav Bess at rgbess@hotmail.com. To place yourself on future mailing lists, please email office@kollella.com.

As a community kollel, our Kollel Shiurim Program continues to respond to a generation that "seeks to know." Hundreds of adults presently participate in twenty-five different shiurim and Torah study groups. Numerous shiurim were added this year.

This year the Kollel maintains an all-learning component of sixteen avreichim who are totally and diligently immersed in the depths of Torah study. Fifty years ago this summer, this unique entity was established as an exemplary expression of Community Kollel, ללמד first and also ללמד. While shiurim and קירוב are important aspects of the institution, they are peripheral. The overriding focus is upon shteigen in lernen (growth in learning) on the part of the avreichim themselves. This is the קדן. All other activities are בירות. בירות This Kollel is first and foremost a kollel. It has stood, and continues to stand ד, as a magnificent example for other American cities and neighborhoods that are increasingly establishing and seeking to establish kollelim.

As a dynamic institution, there is rarely a year, ד"ב, that we are not privileged to a significant new development. ברוך ד' this year a new chaburah has formed. A group of baalabatim who insist on starting their day with לימוד התורה with a Rosh Chabura, Rabbi Yehuda Perr shlit"a.

Kollel Los Angeles does not insist that its *avreichim* enter עבודת הקודש. However, of some eighty-five alumni, all but five or six are fully installed in positions of community leadership, as מנהלים, ראשי כולל, ראשי ישיבה, מחנכים, רבנים.

ויהי ד' בעזרנו להגדיל תורה ולהאדירה, ולהוליך אותנו בדרך ישרה תמיד! ואנו תודה ותפילה למקום, שכשם שזכינו כן נזכה ביתר שאת וביתר עוז!

We extend to each and every one our best wishes for a chag kosher vesame'ach.

Kollel Los Angeles



Adar 5785

Dear Friend,

We are proud once again to present to you this year's **STAR-K Pesach Guide** along with Rav Bess's **Passover Medicines & Cosmetics** listings. The latter lists were made possible as a result of the long-standing and fruitful partnership between STAR-K and Kollel Los Angeles.

The Passover Medicines & Cosmetics lists are based on Rav Gershon Bess's extensive research with pharmaceutical manufacturers and personal care product companies. In addition to serving as rav of Congregation Kehilas Yaakov in Los Angeles, Rav Bess is considered a leading expert on Passover medications.

For over a quarter of a century, STAR-K and the Kollel have worked side by side to publish a comprehensive list of approved chometz-free medications and cosmetics that are relied upon and used by thousands of kosher consumers. Since medications and cosmetics are not formally certified as "kosher" or easily identified as acceptable for consumption or used the way food products are, the kosher consumer is often left in the dark regarding their Pesach status. As a result, well-intentioned individuals sometimes risk endangering their health by refraining from taking prescribed medications during Pesach because they assume it contains chometz.

The purpose of Rav Bess's lists is to properly guide kosher consumers as they purchase medications and cosmetics for the Yom Tov and to alleviate their stress and concerns about the reliability of these items. We are so grateful to Rav Bess and Kollel Los Angeles for all their efforts in preparing these lists every year. The lists are easily identified in the Guide as they appear on colored pages.

The Guide also includes many helpful lists, charts and articles prepared by STAR-K staff. New this year is halachic guidance for those "Going Away for Pesach" (see page 44) and our handy "Oven Guide for Shabbos & Yom Tov" chart (see page 76). For additional Pesach-related information, visit the STAR-K Passover page at star-k.org/passover. See page 5 for a quick snapshot of all the links, articles and downloadable charts available on that page. If you are unable to access the information online, please email info@star-k.org, or call our office at 410-484-4110 and we will do what we can to accommodate you.

A lot of thought and planning went into creating this year's edition of the STAR-K Pesach Guide, and it is our hope that we have succeeded in producing a resource for you, the kosher consumer, that is easy to use and will help you better prepare for Pesach with greater peace of mind.

With best wishes for a chag kasher v'same'ach,

Rabbi Moshe Heinemann Rabbinic Administrator Avrom Pollak President

TABLE OF CONTENTS

4 Baltimore Pre-Yom Toy Notices for Pesach 2025

SECTION I: PESACH PRODUCT DIRECTORY 2025

- 6 Pesach Product Directory
- 24 STAR-D Dairy Products Cholov Stam
- 26 STAR-S Non-Kitniyot Products Sephardim & Ashkenazim
- 27 STAR-S Sephardic Kitniyot Products Sephardim Only
- 28 2025 Approved for Passover Without KFP or "P" on Label

SECTION II: KASHERING GUIDELINES

- 31 Preparing & Kashering the Pesach Kitchen
- 40 Cleaning & Kashering Chart
- 43 Kashering for Pesach According to Sephardi Minhagim
- 44 Going Away for Pesach? Guidelines for Hotel & Airbnb Guests
- 46 Kashering Safety Tips

SECTION III: QUICK REFERENCE LISTS, GUIDELINES & CHARTS

- 47 USA Zmanim for Erev Pesach 2025
- 48 2025 Quick-Pick Medicine List
- 49 2025 Quick-Pick Personal Care List
- 50 2025 Medical | Geriatric | Pediatric | Infant Nutritional Supplements & Formula List
- 53 2025 Pet Food List and FAQs Regarding Pets on Pesach
- 58 Tevilas Keilim Guidelines & Chart
- 63 Selling Chometz Gamur ("Real Chometz") Before Pesach Guidelines & Chart
- 66 Kitniyos Chart
- 67 Common Pesach Foods & Their Brachos
- 69 Sheimos Guidelines
- 70 Baltimore Post-Pesach Store Info
- 72 Chometz She'avar Alay HaPesach Product List
- 75 STAR-K Certified Appliance Companies
- 76 The Guide to Using Ovens on Shabbos and Yom Tov

SECTION IV: MEDICINE LIST

- 78 Halachos of Taking Medicine on Pesach
- 84 2025 Medicine List Guidelines
- 86 2025 Medicine List

SECTION V: PERSONAL CARE LIST

- 123 Halachos of Using Cosmetics & Personal Care Items on Pesach
- 124 2025 Personal Care Guidelines
- 125 2O25 Personal Care & Cosmetics List
- 144 2O25 Chometz-Free Personal Care Products Reviewed by STAR-K

SECTION VI: EREV PESACH & SEDER GUIDE

- 146 A Guide to Erev Pesach When Falls on Shabbos
- 150 Halachos of the Pesach Seder
- 166 How to Check Matzos
- 169 Bug Checking Chart
- 172 Pesach Shiurim for Matzah & Wine For Healthy Individuals & Those with Diabetes Or Other Medical Conditions

SECTION VII: ADDENDA - MAY/DO CONTAIN CHOMETZ LISTS

- 176 2025 Chometz Medications | Vitamins | Supplements
- 181 List of Common Ingredients Derived from Chometz

SECTION VIII: INDEX



Baltimore Pre-Yom Tov Notices for Pesach 2025

Kashering of Keilim at Agudah-Park Heights:

Sunday, April 6 Limited to 10 items or less 9:30 a.m. - 10:30 a.m. More than 10 items 10:30 a.m. - 12 Noon

Baltimore Chometz Burning at Pimlico Race Track

Sponsored by

The Chesed Fund & Project Ezra of Greater Baltimore will take place on Friday, April 11 from 7:00-11:30 a.m.

For sponsorship opportunities, please call Frank Storch at 410-340-1000 or email chesedfund@amail.com.

Baltimore **Zmanim** For Erev Shabbos, April 11, 2025

Latest time to burn chometz: 11:37 a.m.*

Candlelighting: 7:22 p.m.

Baltimore **Zmanim** For Shabbos Erev Pesach, April 12, 2025

Latest time to eat chometz: 10:22 a.m.
Latest time to dispose of chometz: 11:37 a.m.
Candle lighting (Motzei Shabbos -72) - 8:54 p.m.

Erev Pesach zmanim for other cities can be found on page 47

*Bedi'eved, it can be burned or sold all day Friday until Shabbos begins.



Join our **Pesach Products Webinar - SPECIAL EDITION**On **Thursday, March 27, 2025, 12 Noon ET**

Hosted by

Rabbi Zvi Goldberg

Contact us at webinar@star-k.org to receive signup info

If you missed it:
All webinars are archived at
vimeo.com/channels/721503 and at star-k.org/videos

STAR-K.ORG/PASSOVER: YOUR ONE STOP FOR UP-TO-DATE 2025 PESACH INFO

STAR-K.ORG/PASSOVER is refreshed regularly with the most up-to-date Pesach information. Don't miss out on this invaluable resource as you prepare for Pesach 5785.

If you are unable to access the information online, please send an email to **info@star-k.org** or call our office at **410-484-4110** and we will do what we can to accommodate you.

STAR-K.ORG/PASSOVER includes all **CHARTS & ARTICLES appearing in this book** (with the exception of R' Bess's Medicines & Cosmetics lists), as well as:

- A link to purchase copies of this Pesach Guide
- A link to our STAR-K mobile app, available via iTunes and Google Play
- A link to our Passover video channel
- Many additional helpful CHARTS & ARTICLES, including:
 - Printable PDFs of all our Passover lists
 - General Passover Information
 - Post-Pesach Guidelines

Please check star-k.org/passover after Rosh Chodesh Nissan for more updates.

HOW TO USE THE PRODUCT DIRECTORY

PRODUCT DIRECTORY

KASHERING GUIDELINES

QUICK REFERENCE LISTS & CHARTS

MEDICINE LIST

PERSONAL CARE LIST

KASHERING & SEDER GUIDE

ADDENDA: CHOMETZ LISTS

INDEX

Products are Kosher for Passover only when the conditions indicated below are met.

- **★P Required -** These products are certified by STAR-K for Passover only when bearing STAR-K P on the label.
- ★ **No P Required -** These products are certified by STAR-K for Passover when bearing the STAR-K symbol. No additional "P" or "Kosher for Passover" statement is necessary.
- **P Required -** These products are certified for Passover by another *kashrus* agency when bearing their kosher symbol followed by a "P" or "Kosher for Passover" statement.

No P Required - These products are certified for Passover by another *kashrus* agency when bearing their kosher symbol. No additional "P" or "Kosher for Passover" statement is necessary.

Please also note the following:

- Packaged dairy products certified by STAR-K are Cholov Yisroel (CY).
- Products bearing STAR-K P on the label do not use any ingredients derived from kitniyos (including kitniyos shenishtanu).
- Agricultural products listed as being acceptable without certification do not require a hechsher when grown in chutz la'aretz (outside the land of Israel). However, these products must have a reliable certification when coming from Israel as there may be terumos and maasros concerns.
- Various products that are not fit for canine consumption may halachically be used on Pesach, even if they contain chometz, although some are stringent in this regard. As indicated below, all brands of such products are approved for use on Pesach. For further discussion regarding this issue, see page 123.

AIR FRESHENER

ΔII

ALCOHOL

Any isopropyl alcohol may be used for external use.

ALCOHOLIC BEVERAGES

18K

Vinho Branco Frizante Suave -ALEPH (Semi Sparkling White

(★P Required)

Vinho de Mesa Tinto Seco -ALEPH (Smooth Red Wine) (★P Required)

Vinho de Mesa Tinto Suave -ALEPH (Sweet Red Wine) (★P Required)

Vinho Fino Branco Seco - ALEPH (White Wine) (★P Required)

Brandy

Brandy X.O Avraham (★P Required)

Campari

Campari Bitter (☆P Required)

Cinzano for Spritz (★P Required)

Clarendelle

Clarendelle Medoc- Dry Red Wine 2023 (★P Required)

De La Rosa Real Foods

Eminence Late Harvest Sweet Furmint Icewine (★P Required)

Dry Red Wine

Binah Merlot (★P Required)

Lev St.Laurent (★P Required)

Oneg Pinot Noir (★P Required)

Pree-Chaviv Dry Med Zweigelt (★P Required)

Shaarei Orrah - Sweet Late Harvest Blaufrankisch (★P Required)

Shiraz 248 (★P Required)

Yakeer Cabernet Sauvignon (★P Required)

Yarum Malka Kiddush Wine -Chateau David (☆P Required)

Dry White Wine

Chai 18 - Riesling Italico (★P Required)

Revere 13 - Dry Yellow Muscat (Rare)

(☆P Required)

Sasson Sauvignon - Sauvignon Blanc

(★P Required)

Simcha Chardonnay (☆P Required)

Taryag Gruner Veltliner (☆P Required)

T-Rosh Mieslung Semi-Dry White Wine (★P Required)

Due Palme Cantinedelsud

San Marco Chardonnay 2023 (☆P Required)

San Marco Negroamaro Rosso 2023

(★P Required)

San Marco Primitivo 2023 (★P Required)

San Marco Rosato 2023 (★P Required)

Electric Bee

Primitivo IGT Salento- Red Dry Wine

(★P Required)

Grand Mayan

Teguila Blanco (☆P Required)

Grappa

Grappa 511 (★P Required)

Meiron 36 (★P Required)

Late Harvest

Ashray Chardonnay - Sweet Late Harvest Chardonnay (☆P Required)

Mud House

Sauvignon Blanc 2023 - Dry White Wine (☆P Required) Sauvignon Blanc 2024 - Dry

White Wine (★P Required)

Noble Sweet & Iced Wines

Donash 702 - Trocken Beeren Auslese (★P Required)

Kinnerett - Beeren Auslese Scheurebe (☆P Required)

Prince Valenti - Noble Ice Wine -Welsch Riesling (☆P Required)

One Hope

Cabernet Sauvignon (★P Required)

Sauvignon Blanc (★P Required)

Rioja

Blanco - Dry White Wine (☆P Required)

Rose - Red Dry Wine, (★P Required)

Tempranillo - Dry Red Wine (★P Required)

Sparkling White Wine

Ur Kasdim - Muscat Ottonel (★P Required)

Yayin Regal - Welsch Riesling (★P Required)

The Pale

Dry Rose Wine 2023 (★P Required)

Vina Eden SA

Chardonnay Pueblo Eden, Safra 2023, Bottled in 2024 (★P Required)

Chardonnay Vina Eden, Safra 2023, Bottled in 2024 (☆P Required)

Tannat Cemento, Safra 2021, Bottled in 2022 (★P Required)

Tannat Cemento, Safra 2023, Bottled in 2024 (☆P Required)

PRODUCT DIRECTORY

KASHERING GUIDELINES

QUICK REFERENCE LISTS & CHARTS

MEDICINE LIST

PERSONAL CARE LIST

KASHERING & SEDEP GUIDE

ADDENDA: CHOMET7 LISTS

PRODUCT DIRECTORY

KASHERING GUIDELINES

QUICK REFERENCE LISTS & CHARTS

MEDICINE LIST

PERSONAL CARE LIST

KASHERING & SEDER GUIDE

ADDENDA: CHOMETZ LISTS

INDEX

Tannat Pueblo Eden, Safra 2021, Bottled in 2022 (*P Required)

Tannat Pueblo Eden, Safra 2023, Bottled in 2024 (☆P Required)

Vinprom-Troyan

Apple Brandy/ Ápfel Brandy ★No P Required

Apricot Brandy/ Kaissieva Rakija/ Aprikose Brandy ★ No P Required

Plum Brandy/ Troyanska Slivova/ Slivovitz

☆No P Required

Whispering Angel

Dry Rose Wine 2023 (★P Required)

ALMOND MILK

Gefen

Almond Milk (Sweetened, Unsweetened) (P Required)

Lieber's

Almond Milk, (Original, Unsweetened, Vanilla) (P Required)

If the above products are not readily available, then see milk substitutes on page 52.

ALUMINUM FOIL PRODUCTS

A&M Judaica

Color Printed Aluminum Foil ★ No P Required

Also see page 19

AMMONIA

ΑII

APPLE SAUCE/FRUIT POUCHES

Shlook

Squeezable Apple-Apricot Applesauce (☆P Required)

Squeezable Applesauce (☆P Required)

Squeezable Fruit with Apple-Strawberries (*P Required)

Shneider's

Applesauce, Apple and Pear (★P Required)

Applesauce, Apple, No Sugar Added

(★P Required)

Applesauce, Apple, Strawberry Apple - Apple Pear, 12 Pack (☆P Required)

Unger's

Apple Sauce, Natural (☆P Required)

Vitaminchik

Banana Apple Puree Pouch (★P Required)

Pear Apple Banana Puree Pouch (★P Required)

BABY BOTTLE

Since it comes into contact with chometz (e.g., washed with dishes, boiled in chometz pot), new ones should be purchased.

BABY CEREAL

All baby cereal requires reliable KFP certification. Year-round baby rice cereal is not acceptable because it may be made on chometz equipment.

BABY FOOD

All baby food requires reliable KFP certification. See page 52

BABY POWDER

Any may be used as long as it does not list oat flour as an ingredient

BABY WIPES

Any may be used as long as it does not list alcohol (not for use on Shabbos and Yom Tov).

BAKERY PRODUCTS

Pure Bakes

Blondies / Brownies, Assorted (★P Required)

Chocolate/Truffles, Assorted (★P Required)

Cookies, Assorted (★P Required)

Granola, Assorted (☆P Required)

Muffins, Assorted (☆P Required)

Pies /Bars, Assorted (★P Required)

BAKING POWDER

Requires KFP Certification

BAKING SODA

Αll

BALLOONS

Any without powder

BAND-AIDS

Αll

BATH TREATMENT

Oatmeal Bath Treatments are made with oatmeal which is real chometz. They must be sold or disposed of before Pesach.

BLEACH

ΑII

BLUSH/ROUGE, POWDERED

Αll

CANDLES (PARAFFIN)

ΔΙΙ

CANDY & CONFECTIONS

21st Century (Ronkonkoma, NY)

(★P Required)

The Candy Store (Baltimore, MD)

(☆P Required)

Shneider's

Assorted Chocolates | Baking Chocolates | Dark Chocolates | Milk Chocolates (*P Required)

CATERERS

Quality Kosher - (Southfield, MI)

(☆P Required)

The Orchid - (Metuchen, NJ)
(☆P Required)

CHARCOAL BRIQUETTES

Any unflavored

CHEESECLOTH

Any may be used

COCOA

Any domestically produced 100% pure cocoa, with no additives, may be used.

However, if label states that it is processed in a plant that processes kitniyos or chometz, then it requires a reliable KFP certification.

COCONUT MILK

Gefen

Coconut Milk (Sweetened, Unsweetened) (P Required)

Lieber's

Coconut Milk (Original, Unsweetened) | Organic Coconut Milk (Original, Lite) (P Required)

If above is not readily available, then see milk substitutes on page 52.

COCONUT OIL

Essence of Life

Virgin Coconut Oil Organic (☆ No P Required)

Kirkland Signature

Organic Virgin Coconut Oil (VCO)

(★ No P Required)

Miditer

Organic Refined Bleached Deodorized Coconut Oil (★ No P Required)

Refined Bleached Deodorized Coconut Oil

(★ No P Required)

Virgin Coconut Oil Organic (★ No P Required)

Vita Coco

(★ No P Required)

Wholesome Pantry

Refined Organic Coconut Oil (★P Required)

Unrefined Organic Coconut Oil (★P Required)

COCONUT PRODUCTS

ALS

Desiccated Coconut Macaroon (Fine)

(★ No P Required)

Miditer

Organic Coconut Cake (☆ No P Required)

Organic Coconut Flour (★ No P Required)

Organic Coconut Water (★ No P Required)

COFFEE, PACKAGED

Amor Cafe

Cafe Organico Soluble Liofilizado (Organic Instant Coffee, Freeze-Dried) (*P Required)

Bestpresso

Regular Unflavored Ground (P Required)

Bowl & Basket

Regular Unflavored Ground (P Required)

Brooklyn Coffee House

Reg. & Decaf Unflavored Ground (P Required)

Brooklyn Roasting Co.

Reg, & Decaf Unflavored Ground (No P Required)

Cafesca

Freeze Dried Coffee (☆P Required)

Chef's Quality

Regular Unflavored Ground (No P Required)

Chock Full O' Nuts

Regular Unflavored Ground (No P Required)

Coffea

Coffee

(★P Required)

Decaf Coffee (★P Required)

Corim

Regular & Decaf Unflavored Coffee Instant Packs (*P Required)

Cosmopolitan

Regular Unflavored Ground (No P Reguired)

Daniels Blend

Regular Unflavored Ground (No P Required)

Ellis

Reg, & Decaf Unflavored Ground (No P Required)

Essential Everyday

Regular Unflavored Ground (No P Required)

European Coffee ClassicsRegular Unflavored Ground

Regular Unflavored Ground (No P Required)

Excellent Coffee

100% Colombian (☆ No P Required)

Excellent Blend (★ No P Required)

Folgers

Regular & Decaf Unflavored Instant | Regular & Decaf Unflavored Ground (No P Required)

Great Value

Regular Unflavored Ground (No P Required)

Hena

Reg. & Decaf Unflavored Ground (No P Required)

Hills Bros

Regular Unflavored Ground (No P Required)

Kobricks

Coffee, Unflavored - Reg, Decaf (★P Required)

Kirkland Signature

Regular Unflavored Ground (No P Required)

Maxwell House

Regular Unflavored Ground (No P Required)

Nature's Promise

Regular Unflavored Ground (No P Required)

Nescafe Taster's Choice

Reg. Unflavored Instant incl. House Blend & French Roast (No P Required) PRODUCT DIRECTORY

KASHERING GUIDELINES

QUICK REFERENCE LISTS & CHARTS

MEDICINE LIST

PERSONAL CARE LIST

KASHERING & SEDER GUIDE

ADDENDA: CHOMETZ LISTS

Parker House/Pinnacle

Reg, & Decaf Unflavored Ground (No P Required)

Price Chopper

Regular Unflavored Ground (No P Required)

Sanka

Decaf Unflavored Instant (P Required)

Supervalu

Regular Unflavored Ground (No P Required)

Trader Joe's

Regular Unflavored Ground (No P Required)

Viaggio Espresso

Regular Unflavored Ground (No P Required)

Wegmans

Regular Unflavored Ground (No P Required)

Weis

Regular Unflavored Ground (No P Required)

White House/Pinnacle

Reg & Decaf Unflavored Ground (No P Required)

COMMUNITY FOOD SERVICES

104 West! At Cornell University (Ithaca, NY)

Limited to kosher dining area displaying *P sign

Aventura at the Heights Assisted Living (7218 Park Heights Ave. Baltimore)

Meat dining ★P; Dairy dining ★P

Johns Hopkins Univ. (Balt.) Kosher Dining Area Café & Smokler Hillel Ctr.

All kosher dining services are certified ☆P or 🏖 P

Joseph Slifka Center for Jewish Life at Yale (New Haven, CT)

King David Nursing & Rehab (4204 Old Milford Mill Rd, Balt)

Meat dining ★P; Dairy dining 上P

Kivo @ Franklin and Marshall University

Pre-sealed meals; only when bearing KFP on label

Kosher Comfort @ Douglas Dining Hall at University of Rochester

Meat dining only when bearing ⇔P

Kosher Korner at Ithaca College (Ithaca, NY)

Meat and Dairy dining only when bearing a ★P

Loaded Latke @ Rochester Institute of Tech.

Pre-sealed meals; only when bearing KFP on label

Noshery South at Muhlenberg College (Allentown, PA)

Meat dining only when bearing
☆P

Pure @ Penn State Univ.

Meat dining only when bearing ☆P

CONTACT LENS SOLUTION

ΛΠ

CRAYOLA

All Crayola products are chometz-free with the EXCEPTION of Crayola Dough, Glitter Dots, and Easy Peel Crayon Pencils (which contain wheat and should be sold with the chometz). Silly Putty is fine. Please note that some Crayola dough products manufactured by their partner A1 Toys are chometz.

CREAM OF TARTAR

Schiff Food Products

Cream of Tartar (★ No P Required)

DAIRY PRODUCTS

Ko-Sure

Instant Hot Cocoa Mix (☆P Required)

Instant Hot Cocoa Mix, Sugar Free

(★P Required)

Mozzarella Cheese, Shredded (☆P Required)

Muenster Cheese, Sliced & Bulk (★P Required)

Pride Of The Farm

Only with KFP cap & code

2% Milk Half & Half Heavy Cream Skim Milk

Whole Chocolate Milk Whole Vitamin D Milk

Shneider's

Crème Entière Whipping Cream (☆P Required)

Parmigiano Reggiano Grated Cheese

(★P Required)

DENTAL FLOSS, PICKS/ PRE-THREADED

Any unflavored (waxed or unwaxed) may be used.

DENTURES, BITE PLATES, BRACES, INVISALIGN

Clean thoroughly after one has finished eating chometz on Erev Pesach.

DEODORANTS/ ANTIPERSPIRANTS

All that are applied in powder form may be used. This includes a solid stick powder. For full list of different varieties of these products see page 128.

PRODUCT DIRECTORY

REFERENCE

QUICK

LISTS &

CHARTS

KASHERING

GUIDELINES

MEDICINE LIST

PERSONAL CARE LIST

KASHERING & SEDER GUIDE

ADDENDA: CHOMETZ LISTS

DETERGENTS, CLEANSERS

Ajax

(No P Required)

Amway when distributed in N. America

Bus. to Bus. Heavy Duty
Degreaser | Bus. to Bus.
Multi-Surface Cleaner | Pursue
Disinfectant Cleaner
(☆KFP/No STAR-K or P Required)

Clorox

(No P Required)

EcoSense

Tough & Tender® Concentrate (★ No P Required)

Tub & Tile™ Bathroom Cleaner (★ No P Required)

Essential Everyday

(No P Required)

Fantastik

(No P Required)

Lysol

(No P Required)

Melaleuca

(★No P Required)

Tough & Tender Concentrate | Tub & Tile Bathroom Cleaner

Mr. Clean

(No P Required)

Murphy's

(No P Required)

Shaklee

Get Clean™ Basic-H2® (☆ No P Required)

Get Clean™ Basic-H2® Organic Super Cleaning Concentrate (★ No P Required)

Basic-H® Concentrated Organic Cleaner, 5 Gallon (★ No P Required)

Basic-H® Concentrated Organic Cleaner

(★ No P Required)

Get Clean™ Scour Off® Heavy Duty Paste

(☆ No P Required)

Basic -G+ Germicide (★ No P Required)

Soft Scrub

(No P Required)

Windex

(No P Required)

DETERGENTS, DISHWASHING

Ajax

(No P Required)

Cascade

(No P Required)

Dawn

(No P Required)

Ivory

(No P Required)

Palmolive

(No P Required)

DETERGENTS, LAUNDRY -LIQUID/PODS

Arm & Hammer

(No P Required)

Gain

(No P Required)

Xtra

(No P Required)

DETERGENTS, LAUNDRY - POWDER

Any with reliable kosher certification may be used on Passover

EGGS

Should be purchased before Passover. Since chicken feed may contain chometz, it is customary not to eat eggs that were laid on Passover.

EYEDROPS

ΑII

FACE POWDER

ΑII

FINGER PAINTS

Most brands including Elmer's contain wheat or oats and should be sold and put away with the chometz.

FISH PRODUCTS

LIKE

Assorted Fresh Fish (portioned, whole, dressed, fillets)
Certified only when bearing the Hebrew signature of the supervising Rabbi in addition to the Star-K tape.
(** No P Required)

FISH STORE/COUNTER

Market Maven (Balt., MD) (★P Required)

Seven Mile Market
Appetizing Dept (Balt., MD)
(**P Required)

Seven Seas Fish Dept at Seven Mile Market (Balt., MD)

(★P Required)

Shlomo's Meat Market (Baltimore, MD)

(☆No P Required)

FISH, FROZEN RAW

All frozen raw fish products should have reliable certifying agency Passover approval. If Passover-approved frozen fish is not available, or the frozen fish was already purchased without Passover approval, then it should be washed, ideally before Pesach. This should not be done over a Pesach sink.

FLAX SEED

Approved for Passover when purchased in whole grain form with no additives. Purchase from manufacturers that do not process chometz grains. Consumers are required to carefully check grains BEFORE PESACH for extraneous matter.

FLOWER FOOD

Do not use if label indicates that it is made in Holland or Netherlands, as it may be derived from chometz.

PRODUCT DIRECTORY

KASHERING GUIDELINES

QUICK REFERENCE LISTS & CHARTS

> MEDICINE LIST

PERSONAL CARE LIST

KASHERING & SEDER GUIDE

ADDENDA: CHOMETZ LISTS

PRODUCT DIRECTORY

KASHERING GUIDELINES

QUICK REFERENCE LISTS & CHARTS

MEDICINE LIST

PERSONAL CARE LIST

KASHERING & SEDER GUIDE

ADDENDA: CHOMETZ LISTS

INDEX

FRUIT, CANNED

California Delight

Canned Highland Papaya (★P Required)

Canned Mandarin Oranges (★P Required)

Canned Pineapple Chunks (★P Required)

Canned Pineapple Slices (☆P Required)

Canned Pineapple Tidbits (☆P Required)

Canned Pears in Water (☆P Required)

Canned Pears in Syrup (☆P Required)

Canned Tropical Fruit Cocktail (★P Required)

Unger's

Canned Pears in Light Syrup (★P Required)

Jellied Cranberry Sauce (★P Required)

Whole Cranberry Sauce (☆P Required)

FRUIT, DRIED

Requires reliable KFP certification. Please note: Consumers are required to check each fig and date for insects.

Akdaglar Apricot

Whole Dried Apricots (★ No P Required)

Apriturk

Dried Apricots, Whole (☆ No P Required)

Dried Apricots, Whole, Organic (☆ No P Required)

Dried Natural Apricots, Whole (★ No P Required)

Baraka

Dried Apricots, Whole (☆ No P Required)

Bozkale

Dried Apricots, Whole (★ No P Required)

Delizia

Dried Apricots, Whole (★ No P Required)

Empire

Dried Apricots, Whole (★ No P Required)

Ferit Erenler

Dried Apricots, Whole (★ No P Required)

Dried Apricots, Whole, Organic (★ No P Required)

Dried Natural Apricots, Whole (★ No P Required)

Fruitolia

Dried Apricots, Whole (☆ No P Required)

Galil

Dried Apricots, Whole (☆ No P Required)

Dried Figs, Whole (★ No P Required)

Happy Apricots

Apricots, Whole (★ No P Required)

Whole Apricots Organic (★ No P Required)

Whole Apricots Sulphured (★ No P Required)

Whole Apricots Unsulphured (★ No P Required)

Heavenly Harvest

Dried Apricots, Whole (☆ No P Required)

Dried Apricots, Whole, Organic (★ No P Required)

Dried Natural Apricots, Whole (★ No P Required)

King

Dried Whole Apricots (★ No P Required)

Dried Whole Figs (★ No P Required)

Natural Food Source

Apricots, Whole (★ No P Required)

Özkale

Dried Apricots, Whole (★ No P Required)

Royal

Dates (Khudri/Sari/Fard/ Khanezi/Khalas/Zahidi/Naghal/ Majdoul) (☆ No P Required)

Royal Palm

Dates (Ajwa/Sagai/Safawi/ Khudri/Mabroom/Sukari) (☆ No P Required)

Sed Oasis

Dates

(★ No P Required)

Smart Harvest

Apricots, Whole (★ No P Required)

Figs, Whole (☆ No P Required)

Soleil

Dates

(☆ No P Required)

Sunny Fruit

Dried Apricots, Whole, Unflavored (★ No P Required)

Dried Figs, Whole (★ No P Required)

Sunport

Dried Apricots, Whole (★ No P Required)

Sunsational Fruits

Dried Apricots, Whole, Unflavored (★ No P Required) Dried Figs, Whole

(★ No P Required) Sunshine Snacks

Dried Apricots, Whole (★ No P Required)

Dried Figs, Whole (★ No P Required)

Valley Diamond

Whole Apricots Sulphured (★ No P Required)

FRUIT, FRESH PRE-CUT

Del Monte

Packaged Fruits and Vegetables (☆P Required)

FRUIT, FROZEN

All frozen unsweetened, additive-free (without syrup, citric acid, ascorbic acid, or vitamin C), whole, sliced or formed fruit may be used without Passover certification.

Cont'd on next page.

The above applies to frozen fruits that do not have an issue with insect infestation, such as sliced peaches, melon balls and cranberries. No additional Passover symbol is required. However, frozen fruit that may be infested (e.g., strawberries) may only be used year-round, including Pesach, when bearing an approved Kashrus symbol.

Kosher Taste

IQF Mango Chunks (★P Required)

IQF Pineapple (★ No P Required)

Yerek

Frozen Cranberries (☆P Required)

Frozen Cut Rhubarb (★P Required)

FRUIT, PASTE

Royal

Date Paste (★ No P Required)

Royal Palm

Date Paste (★ No P Required)

GEFILTE FISH

Benz's

Frozen, Classic Original, No Sugar, Twin Pack (*P Required)

GIFT BASKETS/PLATTERS

21st Century-(Ronkonkoma, NY)

(★P Required)

The Candy Store - (Balt., MD)

(★P Required)

GLOVES, RUBBER (LATEX)

All without inner powder coating may be used.

If label is not marked, turn glove inside out and rub on dark clothing. Check for powder. If it contains powder, do not use near food. Hospital disposable gloves may contain oatmeal as stated on the label and, if so,

should be sold and put away with the chometz.

GLUE

All Elmer's and Krazy Glue products are made of synthetic ingredients and may be used on Pesach.

Note: Elmer's Finger Paints contain chometz.

GRAPE JUICE

18K

Suco de Uva Tinto Integral -(Whole Grape Juice) (☆P Required)

Atid Yarok

Organic Red Grape Juice (☆P Required)

Organic White Grape Juice (*P Required)

De La Rosa Real Foods

Organic Grape Juice (**P Required)

Organic White Grape Juice (★P Required)

Nitzat Haduvdevan

Organic Red Grape Juice (☆P Required)

Organic White Grape Juice (☆P Required)

HAND SANITIZER

Any that do not list alcohol or ethanol may be used. If the only alcohol listed is isopropyl alcohol, it may be used.

HEMP SEED

Approved for Passover when purchased in whole grain form with no additives. Purchase from manufacturers that do not process chometz grains. Consumers are required to carefully check grains BEFORE PESACH for extraneous matter.

HONEY

All honey requires KFP Certification.

HORSERADISH

Benz's

(☆P Required)

Noam Gourmet

Horseradish, No Sugar (☆P Required)

Horseradish, Regular (☆P Required)

Horseradish, Sharp (★P Required)

HOSPITALS

Bikur Cholim of Baltimore offers sealed ☆P meals at all area hospitals. Please note the sealed meals are delivered by Bikur Cholim upon request. Please contact Bikur Cholim at Office:410.999.3700 ext. 105 or Text:443.894.1023 www. baltimorebikurcholim.org

Bikur Cholim Hospitality Rooms are available at the following Baltimore area hospitals:

GBMC Hospitality RoomNew main entrance, hall nast

New main entrance, hall past the welcome desk Room 3281

Johns Hopkins Hosp. Room Main floor Blalock #175

Sinai Hosp. Hospitality Room off Blaustein Lobby and in ER in EMT Lounge

University of Maryland Hospitality Room

Gudelsky Building, 6th floor across from elevators

HYDROGEN PEROXIDE

All

ICE

All plain water bagged ice may be used.

ICE CREAM

Pride Of The Farm

Chocolate Ice Cream (常P Required) Vanilla Ice Cream (常P Required)

INSECT/RODENT BAITS

All insecticide sprays may be used.

Baits may contain chometz and should be put away with the chometz unless one can determine that the bait is chometz-free. PRODUCT DIRECTORY

KASHERING GUIDELINES

QUICK REFERENCE LISTS & CHARTS

MEDICINE LIST

PERSONAL CARE LIST

KASHERING & SEDER GUIDE

ADDENDA: CHOMETZ LISTS

PRODUCT DIRECTORY

KASHERING GUIDELINES

QUICK REFERENCE LISTS & CHARTS

MEDICINE LIST

PERSONAL CARE LIST

KASHERING & SEDER GUIDE

ADDFNDA: CHOMET7 LISTS

INDEX

JUICES, FROZEN

Any 100% pure frozen orange or frozen white grapefruit juices without sweeteners, additives, preservatives or enrichments (e.g., calcium) added may be used.

All other frozen juice products require reliable KFP certification.

JUICES, LEMON

ReaLemon Juice

(No P Required)

JUICES, LIME

ReaLime Juice

(No P Required)

KETCHUP

Unger's

(☆P Required)

KISHKA, PAREVE

Benz's

(☆P Required)

Unger's

(☆P Required)

LACTAID

See Milk, Lactose Free

MATZAH

Matzot Chabura Beit Shemesh

Hand Shmura Matzah: Wheat. Whole Wheat | Machine Shmura Matzah; Wheat, Whole Wheat | Machine Shmura Matzah Meal (P Required)

Rosinski - SIBR

Machine Matzah; Pain Azyme Wheat, Pain Azyme Wheat Matzah Meal (★P Required)

Seven Mile Market

Hand Shmura Matzah: Wheat, Whole Wheat (★P Required)

MATZAH, CHOCOLATE COVERED

There are brands of chocolate covered matzah on the market that are made from egg matzah and may be consumed only

by the sick or elderly. Carefully check the label

MATZAH, EGG

Matzah made with fruit juice or eggs, which includes "Kosher for Passover" Egg Matzah Crackers, Egg Matzah Tams, Chocolate Matzos, and Honey Matzos may not be eaten on Pesach according to Ashkenazic practice, except by the sick or elderly who cannot eat regular matzah and require egg matzah. Consult your rav. Please note: Even the sick and elderly cannot fulfill the obligation to eat matzah at the Seder with these types of matzos.

MATZAH, OAT

Matzot Chaburah Bet Shemesh

Machine Shemura Oat Matzah (☆P Required)

Machine Oat Matzah (★P Required)

Pupa Tzeilim Matzah Bakery

Hand Oat Gluten-Free Yoshon Shmura Matzah (P Required)

MAYONNAISE

Benz's

(☆P Required)

Unger's

Regular & Light (☆P Required)

MEAT, RAW (BEEF, LAMB, VEAL), PACKAGED

All packaged raw meat products should be used with Passover approval from a reliable certifying agency.

Note: Ground beef is not always KFP; check with certifying agency.

The following raw unprocessed meats are certified by STAR-K:

Biereg Bros

Veal (★No P Required)

Glatt Mart (Brooklyn, NY Ave. M)

(★P Required)

Only packaged products with R

Glatt Ranch (★P Required)

Grow and Behold Foods (★No P Required)

Holy Wagyu (☆No P Required)

Kol Foods

(★No P Required)

Kosh

(★No P Required)

Leafy Creek Farms

(★No P Required)

M&D Glatt

(★No P Required)

Marble and Grain

(★No P Required)

Market Maven (Balt., MD)

(★P Required)

Seven Mile Market

(☆P Required)

Shlomo's Meat Market (Baltimore, MD)

(★P Required)

Wasserman & Lemberger (Baltimore, MD)

(☆P Required)

The following raw meats are approved by Star-K without additional Passover symbol:

Aaron's

(No P Required)

Raw unprocessed (excl. ground beef)

Alle/Meal Mart

(No P Required)

Raw unprocessed (excl. ground beef)

Solomon's

(No P Required)

Raw unprocessed (excl. ground beef)

MEAT-DELICATESSEN STORE/COUNTER

Glatt Mart (Brooklyn, NY -Ave. M)

(☆P Required)

Only packaged products with $\Rightarrow P$

Market Maven (Balt, MD) (☆P Required)

Seven Mile Market (Balt., MD)

(☆P Required)

Shlomo's Meat Market (Baltimore, MD)

(★P Required)

Wasserman & Lemberger (Baltimore, MD)

(★P Required)

MESH FOOD BAGS

GMAG

Polyester Mesh Cloth Mutton Bags

(★No P Required)

MILK, LACTOSE FREE

Lactaid Brand Milk

This product is not Cholov Yisroel (contains enzyme of possible chometz origin that is batel b'shishim).

Milk may be used on Pesach if purchased BEFORE Pesach for those that require it.

Please note: Lactaid Caplets may contain chometz and may not be used on Pesach.

MINERAL OIL

ΑII

NAIL POLISH

ΑII

NAIL POLISH REMOVER

ΑII

NUTS

Raw, whether they are slivered, whole or chopped nuts (e.g., almonds, pine nuts, walnuts, etc.) without preservatives or other additives, such as BHT or BHA in corn oil, are approved for Passover.

If label states that it is processed in a plant that processes kitniyos or chometz, then it requires a reliable KFP certification. The following processed nuts require KFP certification: Dry roasted, toasted, blanched, and ground. Whole and half pecans are similar to any raw nuts mentioned above; however, pecan pieces and midget pecans must bear a KFP symbol. Many consider peanuts as kitniyos, which are not permissible on Pesach.

Cascade

Hazelnut Meal (★ No P Required)

HazeInuts (Filberts), Raw (★ No P Required)

HazeInuts in the Shell (★ No P Required)

Linden Nut

Walnuts, In-Shell (★ No P Required)

Walnuts, Shelled (★ No P Required)

Poindexter

Walnuts, Raw, Chopped (★ No P Required)

Walnuts, Raw, Meal (☆ No P Required)

Smart Harvest

HazeInuts, Raw (★ No P Required)

Stahmann's

Raw Pecans, Halves, Large and Extra Large Pieces (★ No P Required)

Turkhan Foods

Almonds, In-Shell (★ No P Required)

Almonds, Shelled (Raw) (★ No P Required)

Almonds, Shelled (Steam Treated)
(★ No P Required)

OIL, AVOCADO

De La Rosa Real Foods

Avocado Oil (☆P Required)

OIL, GRAPESEED

De La Rosa Real Foods

Grapeseed Oil (★P Required)

Pompeian

Grapeseed Oil (★ No P Required)

OIL, OLIVE

Aci Yesil

Extra Virgin Olive Oil (★P Required)

Organic Extra Virgin Olive Oil (★P Required)

Virgin Olive Oil (★P Required)

Adriana

Extra Virgin Olive Oil (☆P Required)

Organic Extra Virgin Olive Oil (☆P Required)

Virgin Olive Oil (☆P Required)

Al Ouedi

Extra Virgin Olive Oil (☆P Required)

Organic Extra Virgin Olive Oil (☆P Required)

Alfano

Extra Virgin Olive Oil (★ No P Required)

Organic Extra Virgin Olive Oil (★ No P Required)

Alhatoglu

Extra Virgin Olive Oil (☆P Required)

Organic Extra Virgin Olive Oil (★P Required)

Virgin Olive Oil (☆P Required)

Aliwen

Extra Virgin Olive Oil (★ No P Required)

Allegro

Extra Virgin Olive Oil (☆P Required)

Organic Extra Virgin Olive Oil (★P Required)

Amish

Extra Virgin Olive Oil (**P Required)

Organic Extra Virgin Olive Oil (☆P Required)

Virgin Olive Oil (★P Required) PRODUCT DIRECTORY

KASHERING GUIDELINES

QUICK REFERENCE LISTS & CHARTS

MEDICINE LIST

PERSONAL CARE LIST

KASHERING & SEDER GUIDE

ADDENDA: CHOMETZ LISTS

PRODUCT DIRECTORY

KASHERING GUIDELINES

QUICK REFERENCE LISTS & CHARTS

MEDICINE LIST

PERSONAL CARE LIST

KASHERING & SEDER GUIDE

ADDENDA: CHOMETZ LISTS

INDEX

Bake & Tango

Extra Virgin Olive Oil (★ No P Required)

Organic Extra Virgin Olive Oil (★ No P Required)

Barrio

Extra Virgin Olive Oil (*P Required)

Organic Extra Virgin Olive Oil (☆P Required)

Virgin Olive Oil (★P Required)

Bella Del Sol

Extra Virgin Olive Oil (★ No P Required)

Organic Extra Virgin Olive Oil (★ No P Required)

Bellencita

Extra Virgin Olive Oil (★P Required)

Organic Extra Virgin Olive Oil (★P Required)

Virgin Olive Oil (★P Required)

Benolio

Extra Virgin Olive Oil (*P Required)

Organic Extra Virgin Olive Oil (☆P Required)

Virgin Olive Oil (★P Required)

Bestolio

Extra Virgin Olive Oil (☆P Required)

Organic Extra Virgin Olive Oil (☆P Required)

Virgin Olive Oil (☆P Required)

Bitter Green

Extra Virgin Olive Oil (☆P Required)

Organic Extra Virgin Olive Oil (*P Required)

Virgin Olive Oil (★P Required)

Brad's Organic

Extra Virgin Olive Oil (\$\sqrt{P} Required) Organic Extra Virgin Olive Oil (\$\sqrt{P} Required) Virgin Olive Oil (☆P Required)

Bucca

Extra Virgin Olive Oil (★P Required)

Organic Extra Virgin Olive Oil (*P Required)

Virgin Olive Oil (☆P Required)

C.H.O.

Extra Virgin Olive Oil (★ No P Required)

Organic Extra Virgin Olive Oil (★ No P Required)

Casa del Agua

Extra Virgin Olive Oil (★ No P Required)

Castellano

Extra Virgin Olive Oil (*P Required)

Organic Extra Virgin Olive Oil (☆P Required)

Virgin Olive Oil (☆P Required)

Central Market

Extra Virgin Olive Oil (★ No P Required)

Chefsolio

Extra Virgin Olive Oil (★P Required)

Organic Extra Virgin Olive Oil (☆P Required)

Virgin Olive Oil (☆P Required)

Ciento Uno

Extra Virgin Olive Oil (☆P Required)

Organic Extra Virgin Olive Oil (★P Required)

Cleopatra

Extra Virgin Olive Oil

Coffee Parrot

Extra Virgin Olive Oil (☆P Required)

Organic Extra Virgin Olive Oil (☆P Required)

Virgin Olive Oil (★P Required) Coolive

Extra Virgin Olive Oil (☆P Required)

Organic Extra Virgin Olive Oil (★P Required)

Virgin Olive Oil (☆P Required)

De La Rosa Real Foods

Extra Virgin Olive Oil (*P Required)

Organic Extra Virgin Olive Oil (★P Required)

Desen

Extra Virgin Olive Oil (☆P Required)

Organic Extra Virgin Olive Oil (☆P Required)

Virgin Olive Oil (☆P Required)

Dorato

Extra Virgin Olive Oil (☆P Required)

Organic Extra Virgin Olive Oil (★P Required)

Durra

Extra Virgin Olive Oil (*P Required)

Eliana

Extra Virgin Olive Oil (☆P Required)

Organic Extra Virgin Olive Oil (★P Required)

Virgin Olive Oil (★P Required)

Ena

Extra Virgin Olive Oil (☆P Required)

Organic Extra Virgin Olive Oil (☆P Required)

Virgin Olive Oil (☆P Required)

Eterno

Extra Virgin Olive Oil (★P Required)

Organic Extra Virgin Olive Oil (☆P Required)

Virgin Olive Oil (☆P Required)

EV00

Extra Virgin Olive Oil (*P Required)

Organic Extra Virgin Olive Oil (☆P Required)

Virgin Olive Oil (★P Required)

Food Cellar

Extra Virgin Olive Oil (★P Required)

Organic Extra Virgin Olive Oil (★P Required)

Virgin Olive Oil (☆P Required)

Forelli

Extra Virgin Olive Oil (☆P Required)

Ghazala

Extra Virgin Olive Oil (★ No P Required) Virgin Olive Oil (★ No P Required)

Gold River

Extra Virgin Olive Oil (**P Required)

Organic Extra Virgin Olive Oil (☆P Required)

Golden Plate

Organic Extra Virgin Olive Oil (★P Required)

Graziano

Extra Virgin Olive Oil (★P Required)

Greenist

Extra Virgin Olive Oil (**P Required)

Organic Extra Virgin Olive Oil (★P Required)

Virgin Olive Oil (★P Required)

Imperial Delights

Extra Virgin Olive Oil (★ No P Required)

Organic Extra Virgin Olive Oil (☆ No P Required)

ıns

Extra Virgin Olive Oil (☆P Required)

Organic Extra Virgin Olive Oil (☆P Required)

Virgin Olive Oil (☆P Required)

Italione

Extra Virgin Olive Oil (★P Required)

Organic Extra Virgin Olive Oil (★P Required)

Virgin Olive Oil (★P Required)

Jaencoop

(☆P Required)

Virgin Olive Oil
(☆P Required)

Jasmin

Extra Virgin Olive Oil (Conventional/Organic) (☆P Required)

Virgin Olive Oil (Conventional/ Organic) (☆P Required)

Kekik

Extra Virgin Olive Oil (★P Required)

Organic Extra Virgin Olive Oil (☆P Required)

Virgin Olive Oil (☆P Required)

Kennes

Extra Virgin Olive Oil (★P Required)

Organic Extra Virgin Olive Oil (☆P Required)

Virgin Olive Oil (☆P Required)

Kidsolio

Extra Virgin Olive Oil (*P Required)

Organic Extra Virgin Olive Oil (☆P Required)

Virgin Olive Oil (★P Required)

Kingsolio

Extra Virgin Olive Oil (*P Required)

Organic Extra Virgin Olive Oil (☆P Required)

Virgin Olive Oil (☆P Required)

Kirkland

100% Spanish Extra Virgin Olive Oil (☆P Required)

Kristal

Extra Virgin Olive Oil (☆P Required)

Kristal Anatolia

Extra Virgin Olive Oil (★P Required)

Kristal Uzman Eller

Extra Virgin Olive Oil (☆P Required)

La Criolla

Extra Virgin Olive Oil (☆P Required)

Organic Extra Virgin Olive Oil (☆P Required)

Virgin Olive Oil (★P Required)

La Marca

Extra Virgin Olive Oil (★P Required)

Organic Extra Virgin Olive Oil (☆P Required)

Virgin Olive Oil (☆P Required)

Litaly

Extra Virgin Olive Oil (★P Required)

Organic Extra Virgin Olive Oil (☆P Required)

Virgin Olive Oil (★P Required)

Little Oliver

Extra Virgin Olive Oil (☆P Required)

Organic Extra Virgin Olive Oil (☆P Required)

Virgin Olive Oil (★P Required)

Luci De Carthage

Extra Virgin Olive Oil (*P Required)

Organic Extra Virgin Olive Oil (★P Required)

Mama Lucia

Extra Virgin Olive Oil (★P Required)

Member's Selection

Organic Extra Virgin Olive Oil (★ No P Required) PRODUCT DIRECTORY

KASHERING GUIDELINES

QUICK REFERENCE LISTS & CHARTS

MEDICINE LIST

PERSONAL CARE LIST

KASHERING & SEDER GUIDE

ADDENDA: CHOMETZ LISTS

EX

PRODUCT

DIRECTORY

KASHERING

GUIDELINES

QUICK

LISTS &

CHARTS

MEDICINE

PERSONAL

CARE LIST

KASHERING

ADDFNDA:

CHOMET7

INDEX

& SEDER

LIST

REFERENCE

Extra Virgin Olive Oil (★ No P Required)

Milasolio

Merida

Extra Virgin Olive Oil (*P Required)

Organic Extra Virgin Olive Oil (★P Required)

Virgin Olive Oil (☆P Required)

Moresh

Extra Virgin Olive Oil

★ No P Required

Noor Carthage

Extra Virgin Olive Oil (☆P Required)

Organic Extra Virgin Olive Oil (★P Required)

Oilyssa

Extra Virgin Olive Oil (Conventional/Organic) (☆P Required)

Virgin Olive Oil (Conventional/ Organic)

(☆P Required)

OlioEVOO

Extra Virgin Olive Oil (*P Required)

Organic Extra Virgin Olive Oil (☆P Required)

Virgin Olive Oil (★P Required)

Oliopure

Extra Virgin Olive Oil (*P Required)

Organic Extra Virgin Olive Oil (☆P Required)

Virgin Olive Oil (★P Required)

Oliovita

Extra Virgin Olive Oil (★P Required)

Olivar De Segura

Extra Virgin Olive Oil (*P Required)

Extra Virgin Olive Oil Organic (*P Required)

Olive Works

Extra Virgin Olive Oil (★P Required)

Organic Extra Virgin Olive Oil (★P Required)

Virgin Olive Oil (☆P Required)

Olivehills

Extra Virgin Olive Oil (*P Required)

Olizzi

Extra Virgin Olive Oil (★P Required)

Organic Extra Virgin Olive Oil (☆P Required)

Virgin Olive Oil (☆P Required)

Organic Harvest

Extra Virgin Olive Oil (☆ No P Required)

Organic Extra Virgin Olive Oil (★ No P Required)

Oro Bailen

Extra Virgin Olive Oil, Arbequina (★ No P Required)

Extra Virgin Olive Oil, Frantoio (★ No P Required)

Extra Virgin Olive Oil, Gift Variety Box (Picual, Arbequina, Frantoio, Hojiblanca)

(★ No P Required)

Extra Virgin Olive Oil, Hojiblanca (★ No P Required)

Extra Virgin Olive Oil, Picual

No P Required)

Oro de Génave

Extra Virgin Olive Oil Organic (☆P Required)

Paloma

Extra Virgin Olive Oil (☆P Required)

Organic Extra Virgin Olive Oil (★P Required)

Virgin Olive Oil (★P Required)

Pompeian

100% Spanish Extra Virgin Olive Oil

(★ No P Required)

California Dream Extra Virgin Olive Oil

(★ No P Required)

Early Harvest Extra Virgin Olive Oil, Fresh & Fruity (★ No P Required)

Extra Virgin Olive Oil (★ No P Required)

Extra Virgin Olive Oil Arbequina (★ No P Required)

Extra Virgin Olive Oil Three Branches, Smooth & Fruity (★ No P Required)

Fusion Extra Virgin Olive Oil (★ No P Required)

Gourmet Selection Extra Virgin Olive Oil, Fresh & Fruity (★ No P Required)

Grapeseed Oil (★ No P Required)

November Moon Extra Virgin Olive Oil

(★ No P Required)

Organic Extra Virgin Olive Oil (★ No P Required)

Organic Extra Virgin Olive Oil Unfiltered

(☆No P Required)
Organic Robust Extra Virgin

Olive Oil (★ No P Required)

Organic Smooth Extra Virgin Olive Oil

(★ No P Required)

Robust Extra Virgin Olive Oil (★ No P Required)

Smooth Extra Virgin Olive Oil (★ No P Required)

Pons

Extra Virgin Olive Oil (☆P Required)

Rahma

Extra Virgin Olive Oil (★P Required)

Organic Extra Virgin Olive Oil (☆P Required)

Riviere D'or

Extra Virgin Olive Oil (☆P Required)

Organic Extra Virgin Olive Oil (☆P Required)

San Marco

Extra Virgin Olive Oil (**P Required)

Saro Taormina

Extra Virgin Olive Oil (★ No P Required)

Organic Extra Virgin Olive Oil (★ No P Required)

Sofila

Extra Virgin Olive Oil (☆P Required)

Organic Extra Virgin Olive Oil (☆P Required)

Virgin Olive Oil (★P Required)

Solfrut

Extra Virgin Olive Oil (★P Required)

Stella Maris

Extra Virgin Olive Oil (★ No P Required)

Organic Extra Virgin Olive Oil (★ No P Required)

Stella Marris

Extra Virgin Olive Oil (☆P Required)

Organic Extra Virgin Olive Oil (☆P Required)

Virgin Olive Oil (★P Required)

SunFresh

Extra Virgin Olive Oil (☆P Required)

Tazah

Extra Virgin Olive Oil (☆P Required)

Terra Delyssa

Extra Virgin Olive Oil (**P Required)

Truva

Extra Virgin Olive Oil (☆P Required)

Organic Extra Virgin Olive Oil (★P Required)

Virgin Olive Oil (★P Required)

Verde Segura

Extra Virgin Olive Oil, Organic, with Protected Designation of Origin "Sierra de Segura" (*P Required)

Vilolio

Extra Virgin Olive Oil (☆P Required)

Organic Extra Virgin Olive Oil (★P Required)

Virgin Olive Oil (☆P Required)

Vitalia

Extra Virgin Olive Oil (★P Required)

Organic Extra Virgin Olive Oil (★P Required)

Virgin Olive Oil (★P Required)

Wegmans FYFGA

Extra Virgin Olive Oil (★ No P Required)

White Castle

Extra Virgin Olive Oil (☆P Required)

Organic Extra Virgin Olive Oil (★P Required)

Virgin Olive Oil (★P Required)

Zayit

Extra Virgin Olive Oil (☆P Required)

Organic Extra Virgin Olive Oil (☆P Required)

Virgin Olive Oil (☆P Required)

Zaytun

Extra Virgin Olive Oil (*P Required)

OIL, SPRAY

LIBRE

Extra Virgin Olive Oil Spray (★P Required)

Pompeian

100% Avocado Oil, Non-Stick Cooking Spray (★ No P Required)

Organic Extra Virgin Olive Oil Spray

(★ No P Required)

Wellsley Farms

Avocado Oil Spray (★ No P Required)

Organic Extra Virgin Olive Oil Spray

(★ No P Required)

ORANGE JUICE

Requires KFP Certification.

OVEN CLEANER

Easy Off

(No P Required)

Shaklee

Get Clean Scour Off Heavy-Duty Paste

PAPER/PLASTIC DISPOSABLES

Aluminum Foil Products

ΑII

Bags, Paper For cold use only

Bags, Plastic

ΑII

Coffee Filters, Paper

Crockpot Liners

Cupcake Holders, Foil

Cupcake Holders/Baking Cups, Paper

If You Care (☆P Required)

Palisades Paper (☆P Required)

Paperchef

(★No P Required)

Cups, Waxed Paper For cold use only

Cups, Plastic Coated Paper For cold use only

Cutlery, Plastic

Paper Napkins

Paper Towel Rolls

Any brand may be used in the following manner: The first three sheets and the last sheet attached to the cardboard should not come into direct contact with food, since a corn starch based glue may be used. (If using rolls of half-sized sheets, this rule applies to the first four and the last two sheets.) The rest of the roll may be used with hot or cold foods.

Plastic Wraps

All

Plates, Paper

Require KFP Certification.

PRODUCT

KASHERING GUIDELINES

QUICK REFERENCE LISTS & CHARTS

MEDICINE LIST

PERSONAL CARE LIST

KASHERING & SEDER GUIDE

ADDENDA: CHOMETZ LISTS

INDEX

19

PRODUCT

DIRECTORY

KASHERING

GUIDELINES

QUICK

LISTS &

CHARTS

MEDICINE

PERSONAL

CARE LIST

KASHERING

ADDFNDA:

CHOMET7

LISTS

INDEX

F SEDER

GUIDE

LIST

REFERENCE

Plates, Plastic Coated **Paper**

For cold use only

Plates, Plastic

Styrofoam Plates & Cups

The problems associated with styrofoam are not a Pesach issue. They may contain ingredients that are nonkosher; however, they are free of chometz. Those who use styrofoam year-round may use it on Pesach.

Tablecloths

All clear plastic, non-powdered may be used. Ensure that the plastics (even when using 'pre-cut" tablecloths) are not attached to avoid halachic issues related to Shabbos & Yom Tov.

PARCHMENT PAPER/ **PANLINERS**

Amber Paper

★ No P Required

Bake Clean ★ No P Required

Bakers Lane (★P Required)

Brown Paper Goods

(☆P Required)

Bunzl Primesource

(★No P Required)

Care Free

(★ No P Required)

Carnation

(★ No P Required)

Central Coated Products

(★ No P Required)

Chef Elite

(★ No P Required)

First Mark

(★ No P Required)

Georgia-Pacific

(★ No P Required)

GRP (Global Royal Products)

(★ No P Required)

Handy Wacks

(★ No P Required)

H-E-B

(★ No P Required)

If You Care

(★P Required)

Kirkland Signature

(★ No P Required)

Loblaw No Name

(★ No P Required)

Master Baker

(★ No P Required)

Norpak

(★ No P Required)

Nova

(★P Required)

Paperchef

(★ No P Required)

Propack

(★ No P Required)

sil RAKE

(★ No P Required)

Sunset

(★ No P Required)

ULINE

(★ No P Required)

Victoria Bay

(★ No P Required)

PICKLED PRODUCTS

Unger's

Gherkins

(P Required)

Pickle Chips

(P Required)

Pickles, Garlic

(P Required)

Pickles, Half Sour

(★P Required)

PLAY-DOH

Contains chometz and should be sold before Pesach.

POLISH, FURNITURE

All may be used.

POLISH, SHOE

All

POLISH, SILVER/METAL

Goddard's

(No P Required)

Hagerty

(No P Required)

Weiman

(No P Required)

Wright's (No P Required)

POULTRY, RAW, PACKAGED

All packaged raw chicken products should be used with Passover approval from a reliable certifying agency. The following are approved by STAR-K:

Aaron's

(No P Required)

Empire (No P Required)

Glatt Mart (Brooklyn, NY Ave. M)

(★P Required)

KJ Poultry

(No P Required)

Kol Foods

(★No P Required)

Kosh

(★No P Required)

Market Maven (Baltimore)

(★P Required)

Marvid

(No P Required)

Mesorah Farms

(No P Required)

Premier Poultry

(★No P Required)

Quality Kosher Poultry

(★No P Required)

Seven Mile Market (Baltimore)

(★P Required)

Shlomo's Meat Market (Baltimore, MD)

(☆P Required)

Wasserman & Lemberger (Baltimore, MD)

(★P Required)

Wise Organics Pastures (★No P Required)

PREPARED FOODS

Bowl & Basket

Chicken Broth, KFP (★P Required)

Essiccatá Salami Chips

Garlic Salami Chips (★P Required)

Original Salami Chips (★P Required)

Pepperoni Salami Chips (★P Required)

Spicy Salami Chips (★P Required)

Exodus Foods Beef Jerky

Bar B Que Beef Jerky (★P Required)

Original Beef Jerky (★P Required)

Spicy Beef Jerky (★P Required)

Sweet Chipotle Beef Jerky (★P Required)

Exodus Foods Salami Chips

Garlic Salami Chips (★P Required)

Original Salami Chips (☆P Required)

Pepperoni Salami Chips (☆P Required)

Spicy Salami Chips (★P Required)

Glatt Mart (Brooklyn, NY Ave. M)

(★P Required)

Noam Gourmet

Onion Bagels, Gluten Free (☆P Required)

Pizza Bagels, Gluten Free (☆P Required)

Pizza Squares, Gluten Free (★P Required)

Plain Bagels, Gluten Free (★P Required)

Shoprite

Chicken Broth, KFP (★P Required)

Seven Mile Market (Baltimore, MD)

(★P Required)

★P sign/label (non-gebrokts)

Soupergirl

Assorted Soups (☆P Required)

Tabatchnick

Cabbage Soup - Passover (Frozen)

(☆P Required)

Chicken Broth - Passover (☆P Required)

Classic Wholesome Chicken Broth - Passover (★P Required)

Old Fashioned Potato Soup -Passover (Frozen) (☆P Required)

Summerbeet & Cabbage Soup -Passover (Frozen) (☆P Required)

Tomato Basil Soup - Passover (Frozen) (☆P Required)

QUINOA

Quinoa is Kosher l'Pesach and is not related to the five types of chometz grains, millet or rice. However, because there is a possibility that quinoa grows in proximity to chometz grains and may be processed in facilities that compromise its Kosher for Passover status, quinoa should be accepted only with a reliable Kosher for Passover approval. In addition, there have been infestation issues in many brands of quinoa. We recommend quinoa be checked prior to use.

The following are certified by the Star-K:

Natural Earth

(★P Required)

RAISINS

Approved for Passover use only when "oil" does not appear in the ingredient panel.

Bowl and Basket

(No P Required)

Great Value

(No P Required)

Southern Grove

(No P Required)

Sun Valley Raisins

(No P Required)

Trader Joe's (No P Required)

Weamans

(No P Required)

Weis

(No P Required)

RUBBER BANDS. ORTHODONTIC

Rinse well with cold water before Pesach.

RUBBING ALCOHOL (AS ISOPROPYL ALCOHOL)

Any may be used for external use.

SALT

All brands of non-iodized salt that do not contain dextrose or polysorbates may be used. Even if it contains magnesium carbonate or sodium silicate it is fine to use on Pesach.

SAUCES/DIPS

Unger's

BBQ Sauce (☆P Required)

Chicken Sauce

(☆P Required) **Duck Sauce**

(☆P Required)

Rib Sauce (★P Required)

Salsa Sauce (☆P Required)

Tomato Sauce (★P Required)

SCOURING PADS/ SPONGES

Any without soap may be used.

PRODUCT DIRECTORY

KASHERING GUIDELINES

QUICK REFERENCE LISTS & CHARTS

> MEDICINE LIST

PERSONAL **CARE LIST**

KASHERING & SEDER GUIDE

ADDENDA: CHOMET7 LISTS

PRODUCT DIRECTORY

KASHERING GUIDELINES

QUICK REFERENCE LISTS & CHARTS

MEDICINE LIST

PERSONAL CARE LIST

KASHERING & SEDER GUIDE

ADDENDA: CHOMETZ LISTS

INDEX

SELTZER SUGAR, GRANULATED

All flavored seltzer requires KFP

certification.

(P Required)

Pepsi - 2 Liter

(P Required)

SOY MILK

page 52.

certification.

Cumin, Ground

(★ No P Required)

Ground

(P Required)

Ground

Pepsi

Coca-Cola Classic

"OU P" on bottle cap

Classic Coke | Diet Coke

Pepsi "KP" on bottle cap Pepsi

Soy Milk is made from kitniyos

and may possibly contain

circumstances, one may not

SPICES & SEASONINGS

Pure spices, spice blends and

International Spice

Pereg Natural Foods

Black Pepper - Whole, Crushed,

Cassia - Whole, Crushed, Ground

Ginger - Whole, Crushed, Ground

Nutmeg - Whole, Crushed, Ground

Turmeric - Whole, Crushed, Ground

White Pepper - Whole, Crushed,

seasonings require reliable KFP

consume it on Pesach. See

chometz. Under normal

Cola (regular) - 2 Liter | Diet

SODA

Any unflavored seltzer that does not list any citrates as an ingredient may be used.

SUGAR SUBSTITUTES

Gefen

Harmony Sweetener Zero Calories (P Required)

Lieber's

Stevia Sweetees (P Required)

Sucralis

Low Calorie Sweetener (★P Required)

TEA BAGS, DECAF

Swee-Touch-Nee

(P Required)

TEA BAGS, REGULAR

All herbal, flavored or decaffeinated tea bags require KFP symbol

Better Valu

Reg Unflav (No P Required)

Food Club

Reg Unflav (No P Required)

Lidl

Reg Unflav (No P Required)

Lipton

Reg Unflav (No P Required)

Newman's Own Organics

Reg Unflav (No P Required)

Royal Club

Reg Unflav (No P Required)

Signature Select

Reg Unflav (No P Required)

Stop & Shop

Reg Unflav (No P Required)

TOMATO PASTE

Martin's International

Double Concentre de Tomates (Tomato Paste) (☆P Required)

TOMATOES, SUNDRIED

Cento

Turkish RTE Sun-Dried Tomato Halves (SO2) (★P Required)

TOOTHPICKS

Any unflavored may be used.

TUNA, CANNED

Benz's

(★P Required)

California Delight

(★P Required)

VEG. FRESH PEELED - OTHER

365

Organic Peeled Garlic With no additives and must say Product of USA (*\(\alpha\) No P Required)

Chef Cuisine

Peeled Garlic With no additives and must say Product of USA (★ No P Required)

Endico Potatoes

Butternut Squash Certified Bishul Yisroel when labeled Star-K.

(★ No P Required)

First Street

Peeled Garlic With no additives and must say Product of USA (★ No P Required)

Five Star

Peeled Garlic With no additives and must say Product of USA (★ No P Required)

Fresh Express

Packaged Salads and Vegetables (途P Required)

SUGAR, BROWN/OTHER

Brown sugar, confectioners sugar, and vanilla sugar require KFP certification.

Giant Eagle

Packaged Salads and Vegetables (★P Required)

Little Salad Bar

Peeled Garlic With no additives and must say Product of USA (★ No P Required)

Pop's Valley

Peeled Garlic With no additives and must say Product of USA (★ No P Required)

Queen Anne

Peeled Garlic With no additives and must say Product of USA (★No P Required)

Sequoia Packaging

Peeled Garlic
With no additives and must say
Product of USA
(* No P Required)

Spice World

Peeled Garlic, Diced With no additives and must say Product of USA

(☆ No P Required)

Peeled Garlic, Whole With no additives and must say Product of USA (★ No P Required)

West Creek

Bulk Garlic, Whole With no additives and must say Product of USA

(★ No P Required)

Peeled Garlic With no additives and must say Product of USA

(☆ No P Required)

VEG. FRESH PEELED -CARROTS

Fresh-peeled carrots that are whole, cut or shredded require KEP certification.

VEG. FRESH PEELED -POTATOES

Fresh peeled potatoes require KFP certification.

VEG. FRESH PKGD. SALADS

All fresh packaged salads require KFP certification. All fresh packaged salads certified by STAR-K are Kosher for Passover only when bearing the STAR-K P symbol.

VEGETABLES, CANNED/ JARRED

California Delight

Hearts of Palm (★P Required)

Mushrooms (☆P Required)

Martin's International
Whole Hearts of Palm

(☆P Required)

Unger's

Mushrooms, Canned (★P Required)

Mushrooms, Pieces & Stems (★P Required)

Mushrooms, Whole Button (★P Required)

Peppers, Cherry - Hot (★P Required)

Peppers, Sliced (★P Required)

Peppers, Sweet (★P Required)

VEGETABLES, FROZEN

Kosher Taste

Butternut Squash, IQF (☆P Required)

Frozen Diced Mixed Peppers (★P Required)

Frozen Mixed Pepper Strips (**P Required)

IQF Onions, Diced (★P Required)

Riced Butternut Squash, IQF (★P Required)

Snow Fresh

Butternut Squash Certified Bishul Yisroel when labeled Star-K. (★ No P Required)

Yerek

Frozen Diced Beets (☆P Required)

Frozen Diced Sweet Potatoes (★P Required)

VINEGAR

Requires reliable KFP certification

Unger's

Vinegar (☆P Required)

WATER

Any bottled filtered, spring or distilled water does not require certification, even if it includes fluoride or minerals.

The following waters require KFP certification: Flavored; containing citrate or zinc lactate; and 5 gallon containers (since they are reused).

WAX PAPER

Cut-Rite

(No P Required)

Essential Everyday

(No P Required)

HomeLife (No P Required)

Giant

(No P Required)

Master Wrap

(No P Required)

Natural Value (No P Required)

Publix

(No P Required)

Reynolds (No P Required)

ShopRite

(No P Required)

Shurfine

(No P Required)
Waxtex

(No P Required)

Wegmans (No P Required)

Weis

(No P Required)

WHIPPED TOPPING

Unger's

Whip, Non-Dairy Topping (★P Required)

PRODUCT DIRECTORY

KASHERING GUIDELINES

QUICK REFERENCE LISTS & CHARTS

> MEDICINE LIST

PERSONAL CARE LIST

KASHERING & SEDER GUIDE

ADDENDA: CHOMETZ LISTS

STAR-D P NON-CHOLOV YISROEL PRODUCTS 2025



PRODUCT DIRECTORY

KASHERING GUIDELINES

QUICK REFERENCE LISTS & CHARTS

MEDICINE LIST

PERSONAL CARE LIST

KASHERING & SEDER GUIDE

ADDENDA: CHOMETZ LISTS

INDEX

COFFEE WHITENER/CREAMER

Lehigh Valley Dairies

Fresh Heavy Whipping Cream

Passover

Tuscan Dairy Farms

Heavy Cream 40% (bottles and cartons)

№ Passover

MILK

In areas where Kosher for Passover milk is not available, milk should be purchased before Passover. The following are STAR-D Dairy KFP:

Country Delight

1% Low Fat Milk

with P-25 in inkjet

2% Reduced Fat Milk

with P-25 in inkjet

Homogenized Vitamin D Milk

with P-25 in inkjet

Dairy Pure

2% Reduced Fat Milk

with P-25 in inkjet

Fat Free Milk

with P-25 in inkjet

Homogenized Vitamin D Milk

with P-25 in inkjet

Derle/Hygrade

1% Low Fat Milk
with P-25 in inkiet

2% Reduced Fat Milk

with P-25 in inkjet

Fat Free Milk

with P-25 in inkjet

Half & Half

🗷 with P-25 in inkjet

Homogenized Vitamin D Milk

with P-25 in inkjet

Foodtown

1% Low Fat Milk

with P-25 in inkjet

2% Reduced Fat Milk

with P-25 in inkjet

Fat Free Milk

with P-25 in inkjet

Homogenized Vitamin D Milk

with P-25 in inkjet

Great Value

1% Low Fat Milk

🔃 with P-25 in inkjet

2% Reduced Fat Milk

with P-25 in inkjet

Fat Free Milk

with P-25 in inkjet

Homogenized Vitamin D Milk

with P-25 in inkjet

Homogenized Vitamin D Whole Milk

with P-25 in inkjet

Jewel

1% Lowfat Milk

with P-25 in inkjet

2% Reduced Fat Milk

with P-25 in inkjet

Fat Free Milk

with P-25 in inkjet

Vitamin D Milk

with P-25 in inkjet

Kemps

1% Lowfat Milk

with P-25 in inkjet

2% Reduced Fat Milk

with P-25 in inkjet

Fat Free Milk

with P-25 in inkjet

Vitamin D Milk

with P-25 in inkjet

STAR-D P NON-CHOLOV YISROEL **PRODUCTS 2025**



Kreider Farms Milk

Fat Free Milk

and states Kosher for Passover on cap

Half & Half Cream

and states Kosher for Passover on cap

Heavy Cream

and states Kosher for Passover on cap

Low Fat Milk

and states Kosher for Passover on cap

Reduced Fat Milk

and states Kosher for Passover on cap

Whole Vitamin D Chocolate Milk

and states Kosher for Passover on cap

Whole Vitamin D Milk

and states Kosher for Passover on cap

Lehigh Valley Dairies

1% Low Fat Milk

with P-25 in inkjet

2% Reduced Fat Milk

with P-25 in inkjet

Fat Free Milk

with P-25 in inkjet

Fresh Half & Half

with P-25 in inkiet

Homogenized Vitamin D Milk

with P-25 in inkjet

Homogenized Vitamin D Whole Milk

with P-25 in inkjet

Lucerne

1% Lowfat Milk

with P-25 in inkjet

2% Reduced Fat Milk

with P-25 in inkjet

Fat Free Milk

with P-25 in inkiet

Vitamin D Milk

with P-25 in inkjet

McCaffrey's Food Markets

2% Reduced Fat Milk

and states Kosher for Passover on cap

Fortified Fat Free Milk

and states Kosher for Passover on cap

Low Fat Milk

and states Kosher for Passover on cap

Vitamin D Milk

and states Kosher for Passover on cap

Swiss Premium

2% Reduced Fat Milk

with P-25 in inkjet

Fat Free Milk

with P-25 in inkjet

Homogenized Vitamin D Milk

with P-25 in inkiet

Tuscan Dairy Farms

1% Low Fat Milk

with P-25 in inkiet

2% Reduced Fat Milk

with P-25 in inkjet

Fat Free Milk

with P-25 in inkjet

Homogenized Vitamin D Milk

with P-25 in inkjet

PREPARED FOODS

Tabatchnick

Cream of Mushroom Soup - Passover (Frozen)

Passover

Creamed Spinach - Passover (Frozen)

Passover

Creamy New England Potato Soup - Passover

(Frozen)

Passover

PRODUCT DIRECTORY

KASHERING GUIDELINES

QUICK REFERENCE LISTS & CHARTS

MEDICINE LIST

PERSONAL CARE LIST

KASHERING & SEDEP GUIDE

ADDENDA: CHOMET7 LISTS

STAR-S NON-KITNIYOT PRODUCTS 2025

KOSHER L'PESACH FOR BOTH SEPHARDIM AND ASHKENAZIM



PRODUCT DIRECTORY

KASHERING GUIDELINES

QUICK REFERENCE LISTS & CHAPTS

MEDICINE LIST

PERSONAL CARE LIST

KASHERING F SEDER GUIDE

ADDENDA: CHOMET7 LISTS

INDEX

STAR-S is a division of STAR-K dedicated to providing for the kashrut needs of Sephardic consumers. Ray Emanuel Goldfeiz shlit"a is the Ray Hamachshir of STAR-S.

ALCOHOLIC **BEVERAGES**

Brandy

Brandy X.O Avraham (Star-S Passover)

De La Rosa Real Foods

Eminence Late Harvest Sweet Furmint Icewine (Star-S Passover)

Dry Red Wine

Binah Merlot (Star-S Passover)

Lev St.Laurent (Star-S Passover)

Oneg Pinot Noir (Star-S Passover)

Shiraz 248 (Star-S Passover)

Yakeer Cabernet Sauvignon (Star-S Passover)

Dry White Wine

Chai 18 - Riesling Italico (Star-S Passover)

Revere 13 - Dry Yellow Muscat (Rare)

(Star-S Passover)

Sasson Sauvignon - Sauvignon

(Star-S Passover)

Simcha Chardonnay (Star-S Passover)

Taryag Gruner Veltliner (Star-S Passover)

Grappa

Grappa 511 (Star-S Passover)

Meiron 36 (Star-S Passover)

Late Harvest

Ashray Chardonnay - Sweet Late Harvest Chardonnay (Star-S Passover)

Shaarei Orrah - Sweet Late Harvest Blaufrankisch (Star-S Passover)

Noble Sweet & Iced Wines

Donash 702 - Trocken Beeren Auslese

(Star-S Passover)

Kinnerett - Beeren Auslese Scheurebe

(Star-S Passover)

Prince Valenti - Noble Ice Wine -Welsch Riesling (Star-S Passover)

Vilnius Ice Wine - Scheurebe (Star-S Passover)

Sparkling White Wine

Ur Kasdim - Muscat Ottonel (Star-S Passover)

Yayin Regal - Welsch Riesling (Star-S Passover)

Sweet Red Wine

Yarum Malka Kiddush Wine -Chateau David (Star-S Passover)

GRAPE JUICE

De La Rosa Real Foods

Organic Grape Juice (Star-S Passover)

Organic White Grape Juice (Star-S Passover)

Nitzat Haduvdevan

Organic Red Grape Juice (Star-S Passover)

Organic White Grape Juice (Star-S Passover)

MEAT - ALL **CHALAK BEIT YOSEF** L'SEPHARDIM

Bieria Brothers

Raw Boxed Veal and Lamb (when bearing STAR-S Beit Yosef)

Glatt Ranch

Boxed Raw Beef (when bearing STAR-S P Beit Yosef)

Holy Wagyu

Wagyu Beef Cuts (when bearing STAR-S Beit Yosef)

M&D Glatt

Boxed Beef | Ground Beef | Boxed Lamb | Boxed Veal (when bearing STAR-S Beit Yosef)

SALMON-BISHUL BEIT YOSEF, MASHGIACH **TEMIDI**

California Delight*

Salmon Boneless Skinless (STAR-S P Required)

TUNA- BISHUL BEIT YOSEF, MASHGIACH **TEMIDI**

California Delight*

Chunk "TONGOL" Tuna in Water | Chunk Light Tuna in Water | Chunk White Albacore Tuna in Water I Chunk Yellowfin Tuna in Water | Solid White Albacore Tuna in Water | Skipjack Chunk Tuna in Water

(STAR-S P Required)

*Available in kosher supermarkets. Distributed nationally by DS International Traders, 323-725-1045, and Quality Frozen Foods, 718-256-9100.

STAR-S KITNIYOT PRODUCTS 2025 FOR SEPHARDIM ONLY



STAR-S is a division of STAR-K dedicated to providing for the kashrut needs of Sephardic consumers.

Ray Emanuel Goldfeiz shlit"a is the Ray Hamachshir of STAR-S.

OIL, SUNFLOWER

Shneider's

Sunflower Oil (Star-S Passover)

RICE

Although the rice products in the following list have been thoroughly cleaned in the factory by advanced machinery which removes any foreign material, leading Poskim of the Sephardic community have ruled that the established custom of checking rice prior to Pesach three times, grain by grain, should still be followed

Himalayan Pride

Brown Basmati Rice (Reg, Organic) | White Basmati Rice (Reg, Organic) (★Required / No STAR-S P Reg.

Product is Kitniyot)

Super Lucky Elephant

Basmati Rice | Jasmine Rice (☆Required / No STAR-S P Req. Product is Kitniyot)

(The above 2 brands are available nationwide in Costco, Walmart, Sam's Club and other stores. Distributed on the East Coast by EMD sales 301-520-3856).

Additional Brands

The following brands of basmati, jasmine, and raw rice, when bearing a STAR-K symbol, are certified STAR-S P Kitniyot. No STAR-S P symbol is required on the label.

Kitchen King Pari Regal Harvest Roland Sarveshwar Sarveshwar 2-Star Sarveshwar 3-Star Sarveshwar 5-Star Sarveshwar Anu Sarveshwar Choice Sarveshwar Daily Sarveshwar Delight Sarveshar Fusion Sarveshwar Kheer Sarveshwar Kinki Sarveshwar Lily Sarveshwar Magic Sarveshwar Maya Sarveshwar Mithas Sarveshwar Pearl Sarveshwar PR-14 Sarveshwar Pride Sarveshwar Prime Sarveshwar Regal Sarveshwar Sara Sarveshwar Select Sarveshwar Star Sarveshwar Ultra XL Sarveshwar Unique Vallabh Ratna Yadu Chaina

VEGETABLES, CANNED/ JARRED

Bonduelle

Corn Kernels, Canned (Bishul Yisroel, Kitniyot, Kosher for Passover for Sephardim only STAR-S Passover)

Extra Fine Whole Green Beans, Canned

(Bishul Yisroel, Kitniyot, Kosher for Passover for Sephardim only STAR-S Passover)

Flat Green Beans, Canned (Bishul Yisroel, Kitniyot, Kosher for Passover for Sephardim only STAR-S Passover) Garden Peas, Canned

(Bishul Yisroel, Kitniyot, Kosher for Passover for Sephardim only STAR-S Passover)

Green Beans, Canned

(Bishul Yisroel, Kitniyot, Kosher for Passover for Sephardim only STAR-S Passover)

California Delight*

Baby Corn Whole Spears, Canned | Cut Baby Corn, Canned | Whole Kernel Corn, Canned (STAR-S P Kitniyot required)

VEGETABLES, FROZEN

Bonduelle

Frozen Extra Fine Whole Green Beans

(STAR-S Passover)

Frozen Corn Kernels

Bishul Yisroel, Kitniyot, Kosher for Passover for Sephardim only

(STAR-S Passover)

Frozen Garden Peas

Bishul Yisroel, Kitniyot, Kosher for Passover for Sephardim only

(STAR-S Passover)

Ushia

Edamame, IQF

Kosher year-round for both Sephardim and Ashkenazim.,

(STAR-S Passover)

Yerek*

Frozen Whole Green Beans | Frozen Cut Green Beans | Frozen French Cut Green Beans | Frozen Green Peas | Frozen Peas & Carrots | Frozen Cut Corn | Frozen Mixed Vegetables | Frozen Baby Lima Beans

(STAR-S P Kitniyot required)

*Available in kosher supermarkets. Distributed nationally by DS International Traders, 323-725-1045, and Quality Frozen Foods, 718-256-9100. PRODUCT DIRECTORY

KASHERING GUIDELINES

QUICK REFERENCE LISTS & CHARTS

> MEDICINE LIST

PERSONAL CARE LIST

KASHERING & SEDER GUIDE

ADDENDA: CHOMETZ LISTS

2025 APPROVED FOR PASSOVER WITHOUT KFP OR "P" ON LABEL

The following products are approved by STAR-K for use on Passover without any additional Passover certification under the conditions noted.

PRODUCT DIRECTORY

KASHERING GUIDELINES

QUICK REFERENCE LISTS & CHARTS

MEDICINE LIST

PERSONAL CARE LIST

KASHERING & SEDER GUIDE

ADDENDA: CHOMETZ LISTS

INDEX

Air Freshener - All

Alcohol - The following are chometz free:

- Alochol, Benzyl
- Alcohol, Isopropyl (For External Use)
- Alcohol, Methyl (Methanol)
- Alcohol, Stearyl (For External Use)

Aluminum Foil Products - All disposable foil products may be used.

Ammonia - All

Baby Powder - Any not listing oat flour as an ingredient may be used.

Baby Wipes - Any without alcohol may be used (except on Shabbos and Yom Tov).

Baking Soda - All

Balloons - Any without powder

Band-Aids - All

Bleach - All

Blush/Rouge, Powdered - All

Candles (Paraffin) - All

Charcoal Briquettes - Any Unflavored

Cheesecloth - Any may be used

Cocoa - Any domestically produced 100% pure cocoa, with no additives, may be used.

However, if label states that it is processed in a plant that processes kitniyos or chometz, then it requires a reliable KFP certification.

Contact Lens Solution - All

Dental Floss Picks/Pre-Threaded - Any unflavored (waxed or unwaxed) may be used.

Eggs - Should be purchased before Passover. Since chicken feed may contain chometz, it is customary not to eat eggs that were laid on Passover.

Eyedrops - All

Face Powder - All

Flaxseed - Approved for Passover when purchased in whole grain form with no additives. Purchase from manufacturers that do not process chometz grains. Consumers are required to carefully check grains BEFORE PESACH for extraneous matter.

Floor Cleaner - All

Frozen Fruit - All frozen unsweetened additive-free (without syrup, citric acid, ascorbic acid, or vitamin C), whole, sliced or formed fruit may be used without Passover certification.

The above applies to frozen fruits that do not have an issue with insect infestation, such as sliced peaches, melon balls and cranberries. No additional Passover symbol is required. However, frozen fruit that may be infested (e.g., strawberries) may only be used yearround, including Pesach, when bearing an approved Kashrus symbol.

Fruits, Raw & Whole - May be used without KFP certification as long as they are not *kitniyos* and there are no *tolaim* concerns. For more information: see Kitniyos Chart on page 66 and Bug Checking Chart on page 169.

Furniture Polish - All

Gloves - All without inner powder coating may be used. If label is not marked, turn glove inside out and rub on dark fabric. Check for powder. If it contains powder, do not use near food.

Hospital disposable gloves may contain oatmeal as stated on the label and, if so, should be sold and put away with the chometz.

2025 APPROVED FOR PASSOVER WITHOUT KFP OR "P" ON LABEL

The following products are approved by STAR-K for use on Passover without any additional Passover certification under the conditions noted.

Hemp Seed - Approved for Passover when purchased in whole grain form with no additives. Purchase from manufacturers that do not process chometz grains. Consumers are required to carefully check grains BEFORE PESACH for extraneous matter.

Hydrogen Peroxide - All

Ice - All plain-water bagged ice may be used.

Insect/Rodent Bait/Spray - All insecticide sprays may be used.

Baits may contain chometz and should be put away with the chometz unless one can determine that the bait is chometz-free.

Juices, Frozen - Any 100% pure frozen orange or frozen white grapefruit juices without sweeteners, additives, preservatives or enrichments (e.g., calcium) added may be used.

All other frozen juice products require reliable KFP certification.

Milk - In areas where Kosher for Passover milk is not available, milk should be purchased before Passover.

Mineral Oil - All

Nail Polish - All

Nail Polish Remover - All

Nuts - Raw, whether they are slivered, whole or chopped nuts (e.g., almonds, pine nuts, walnuts, etc.) without preservatives or other additives, such as BHT or BHA in corn oil, are approved for Passover.

If label states that it is processed in a plant that processes kitniyos or chometz, then it requires a reliable KFP certification.

The following processed nuts require KFP certification: Dry roasted, toasted, blanched, and ground. Whole and half pecans are similar

to any raw nuts mentioned above; however, pecan pieces and midget pecans must bear a KFP symbol. Many consider peanuts as kitniyos, which are not permissible on Pesach.

Paper/Plastic Disposables

- Aluminum Foil Products All
- Bags, Paper For cold use only
- Bags, Plastic All
- Coffee Filters, Paper All
- Crockpot Liners All
- Cupcake Holders, Foil All
- Cups, Waxed Paper For cold use only
- Cutlery, Plastic All
- Paper Napkins All
- Paper Towel Rolls Any brand may be used in the following manner: The first three sheets and the last sheet attached to the cardboard should not come into direct contact with food, since a corn starch based glue may be used. (If using rolls of half-sized sheets, this rule applies to the first four and the last two sheets.) The rest of the roll may be used with hot or cold foods.
- Plastic Wraps All
- Plates, Plastic All
- Styrofoam Plates & Cups The problems associated with styrofoam are not a Pesach issue. They may contain ingredients tha are non-kosher; however, they are free of chometz. Those who use styrofoam yearround may use it on Pesach.
- Tablecloths All clear plastic, non-powdered may be used. Ensure that the plastics (even when using "pre-cut" tablecloths) are not attached to avoid halachic issues related to Shabbos & Yom Toy.

Polish, Furniture - All Polish, Shoe - All PRODUCT DIRECTORY

KASHERING GUIDELINES

QUICK REFERENCE LISTS & CHARTS

MEDICINE LIST

PERSONAL CARE LIST

KASHERING & SEDER GUIDE

ADDENDA: CHOMETZ LISTS

2025 APPROVED FOR PASSOVER WITHOUT KFP OR "P" ON LABEL

The following products are approved by STAR-K for use on Passover without any additional Passover certification under the conditions noted.

PRODUCT DIRECTORY

Salt - All brands of non-iodized salt that do not contain dextrose or polysorbates may be used. Even if it contains magnesium carbonate or sodium silicate it is fine to use on Pesach.

KASHERING GUIDELINES

Scouring Pads/Sponges - Any without soap may be used.

QUICK REFERENCE LISTS & CHARTS **Seltzer** - Any unflavored seltzer that does not list any citrates as an ingredient may be used.

MEDICINE

sugar with no dextrose added may be used.
[Note: Confectioners Sugar and Brown Sugar require KFP Certification]

Sugar, Granulated - All pure cane or beet

Toothpicks - Any unflavored may be used

PERSONAL CARE LIST **Vegetables, Raw & Whole** - May be used without KFP certification as long as they are not *kitniyos* and there are no *tolaim* concerns. For more information: see Kitniyos Chart on page 66 and Bug Checking Chart on page 169.

KASHERING & SEDER GUIDE **Water** - Any bottled filtered, spring or distilled water does not require certification, even if it includes fluoride or minerals.

ADDENDA: CHOMETZ LISTS The following waters require KFP certification: Flavored; containing citrate or zinc lactate; and 5 gallon containers (since they are reused).

PREPARING & KASHERING THE PESACH KITCHEN

Rabbi Moshe Heinemann, STAR-K Rabbinic Administrator

See also the Cleaning α Kashering for Pesach Chart on page 40.

As the Yom Tov of Pesach nears, and the diligent balabusta begins to tackle the challenge of preparing the kitchen for Pesach, undoubtedly the light at the end of the tunnel is beginning to shine. Although moving into a separate Pesach home sounds very inviting, such luxuries are often not affordable and definitely not in the Pesach spirit. Among the basic mitzvos of the *chag* is the mitzvah of *tashbisu se'or mibateichem*, ridding one's home and possessions of chometz. However, if we are to use kitchen equipment, utensils, or articles that can be found in our kitchen year-round, it may be insufficient to just clean them thoroughly. One is forbidden to use these items unless they have been especially prepared for Pesach. This preparation process is known as *kashering*.

The Torah instructs us that the proper *kashering* method used to rid a vessel of chometz is dependent upon the original method of food preparation through which chometz was absorbed into the vessel.

When possible, it is preferable for a person knowledgeable in the laws of *kashering* to be present during the *kashering* process. *Kashering* must be finished before the latest time to burn the chometz (see page 47). If *kashering* was not done before this time, consult your *rav*. For *Kashering* Safety Tips from Hatzalah, go to star-k.org/passover.

Kashering Methods

Kashering methods can be broadly grouped into one of the following categories:

METHOD	DEFINITION
Libun Gamur	Heating metal to a glow
Libun Kal	Heating metal above the temperature that will burn paper
Hagola	Purging through immersion in hot water
Iruy Roschin	Purging through a hot water pour
Miluy V'Iruy	Soaking

It is important to note that where *libun kal* helps, certainly *libun gamur* is good; where *hagola* helps, surely *libun kal* is good; and where *iruy* helps, certainly *hagola* and *libun* help.

We will now discuss how to properly *kasher* or prepare kitchen appliances and cookware for Pesach using one of the above-described *kashering* methods.

PRODUCT

KASHERING GUIDELINES

QUICK REFERENCE LISTS & CHARTS

MEDICINE LIST

PERSONAL CARE LIST

KASHERING & SEDER GUIDE

ADDENDA: CHOMETZ LISTS

Kashering the Oven

No part of the stove can be considered *kashered* for Pesach unless it is completely clean and free from any baked-on food or grease. This includes the oven, cooktop, and broiler.

Conventional Oven

In a conventional oven, whether gas or electric, an oven cleaner may be necessary to remove baked-on grease. Be sure to check hidden areas including corners, door edges, the area behind the flame burners, and the grooves of the rack shelves. If a caustic type of oven cleaner (such as Easy-Off) was used to clean the oven, and some stubborn spots remained after a second application with similar results, the remaining spots may be disregarded. Once the oven and racks have been cleaned, they may be *kashered* by *libun kal*. The requirement of *libun kal* is satisfied by turning the oven to broil, or the highest setting for 40 minutes. In a gas oven, the broil setting will allow the flame to burn continuously. In a conventional electric oven, the highest setting (550°F) *kashers* the oven. Only *libun kal* is required for the oven racks, since it is usual to cook food in a pan and not directly on the racks themselves.

Self-Cleaning Oven

In a self-cleaning oven, before using the self-clean cycle, one should clean the inside face of the oven door as well as the opposing outer rim of the oven outside the gasket, since these areas are not necessarily cleaned during the cycle. One should ensure that the gasket itself is clean on the area outside the oven seal. (NOTE: The gasket is sensitive to abrasion.) The self-cleaning cycle will then clean and *kasher* the oven simultaneously.

Caution: There is a potential risk of fire during the self-cleaning process, especially if there is a build-up of grease on the bottom of the oven. It is recommended that one apply Easy Off, made especially for self-clean ovens, to lift and remove the grease. The oven should not be left unattended while in the self-cleaning mode.

Most oven manufacturers instruct the consumer to remove the oven racks before self-cleaning so they will not discolor. However, one may self-clean the oven with the racks inside even though they might discolor. After the self-clean cycle, one should use a little oil on the side of the racks to easily slide them in and out of the oven. There are some manufacturers that also require removal of the racks before the self-clean cycle can start. In this case, one should take the racks out, clean them very well, and then put them in the oven at the highest temperature (usually 550°F) for 40 minutes. This procedure *kashers* the racks.

Some ovens come with a convection feature. This feature allows for more uniform heat distribution by using a fan to circulate the heat. If the convection oven has the self-cleaning feature it will be sufficient to also *kasher* the fan using

PRODUCT DIRECTORY

KASHERING GUIDELINES

QUICK REFERENCE LISTS & CHARTS

MEDICINE LIST

PERSONAL CARE LIST

KASHERING & SEDER GUIDE

ADDENDA: CHOMETZ LISTS

the self-clean *kashering* method previously mentioned. If there is no self-cleaning feature, the entire oven including the fan while it is circulating, must be sprayed with a caustic cleaner and cleaned well. The oven should then be *kashered* by turning it on to the 550°F setting for forty minutes.

Please note that many ovens today have 'Aqualift' or 'Steam Clean' instead of a conventional self-cleaning feature. Neither 'Aqualift' nor 'Steam Clean' get hot enough to *kasher* the oven. Instead, use the Conventional Oven *kashering* method as described above.

PRODUCT DIRECTORY

Oven Hoods and Exhaust Fans

Hoods and exhaust fan filters should be cleaned and free of any food residue.

Broiler and Broiler Pan

The broiler pan cannot be *kashered* by merely turning on the gas or electricity. Since food is broiled or roasted directly on the pan, the pan must be heated to a glow in order to be used during Pesach. This can be done by the use of a blowtorch (but only by qualified and experienced individuals). It is recommended they do this in a darkened room to more easily observe when the metal is glowing. An alternative method is to replace the broiler pan.

The empty broiler cavity must then be *kashered* by cleaning and setting it to Broil for 40 minutes. If one does not intend to use the broiler, one may still use the oven even without *kashering* the broiler, provided that the broiler has been thoroughly cleaned.

Other inserts such as **griddles**, which come into direct contact with food, are treated the same as broiler pans. Therefore, they would also require application of direct heat until the surface glows red. Otherwise, the insert should be cleaned and not used during Pesach.

Warming Drawers

Warming drawers cannot be *kashered* because the heat setting does not reach high enough to constitute *libun*. The warming drawer should be cleaned, sealed, and not used during Pesach.

Microwave Ovens

When microwaves are used, they do not necessarily absorb chometz. The microwave should be tested to see if the walls become hot during use. To do this, one should cook an open potato in the microwave until it has been steaming for a few minutes. Immediately after the potato has been cooked, one should place his hand on the ceiling of the microwave to see if it has become too hot to touch. If one cannot hold his hand there for 15 seconds, we assume that the microwave has absorbed chometz. If this is the case, the microwave should be cleaned and sealed for Pesach. If it has not absorbed chometz (i.e., one can hold his hand there for 15 seconds), the microwave itself needs only to be cleaned well.

KASHERING GUIDELINES

QUICK REFERENCE LISTS & CHARTS

MEDICINE LIST

PERSONAL CARE LIST

KASHERING & SEDER GUIDE

> ADDENDA: CHOMETZ LISTS

It is recommended that one wait 24 hours before using the microwave on Pesach. The turntable should be replaced because it has come into contact with hot food and would not pass the hand test. One may replace the turntable with a ¼" Styrofoam board.

Microwave ovens that have a convection or browning feature must be *kashered* using the convection and/or browning mode. The *kashering* method used would be *libun kal*. The convection microwave should first be cleaned well. If the fan area cannot be properly cleaned, it should be sprayed with a caustic cleaner (e.g., Easy Off) while the fan is on, and rinsed off before *kashering*. One should then test the convection microwave to see if it reaches the required heat for *libun kal* by putting it on its highest setting for 40 minutes. A piece of paper should then be held against the interior wall to see if it gets singed.¹ If the paper is singed, the convection microwave has been heated sufficiently for *libun kal* and can be considered *kashered*. Many models fail the test because their settings do not allow the microwave to become hot enough for *kashering*. If this is the case, the microwave should be cleaned, sealed, and not used during Pesach.

Kashering The Cooktop

Gas Cooktop

On a conventional gas range, the cast iron or metal grates upon which the pots rest may be inserted into the oven after they have been thoroughly cleaned. The grates can then be *kashered* simultaneously with the oven. (If *kashering* with a self-clean cycle, the grates do not need to be cleaned first. However, it is advisable to check with the manufacturer as to whether the grates would be able to withstand a self-clean cycle. Some grates have rubber feet that may be damaged by the heat of the oven or may damage the oven itself.) **Note:** The self-cleaning cycle may remove the paint finish if the grate is not manufactured to withstand the self-clean cycle.

The rest of the range (not glasstop) should be cleaned and covered with a double layer of heavy duty aluminum foil, which should remain on the range throughout Pesach.

Please Note: Extreme caution should be taken not to cover over the vent so as to allow the oven heat to escape. The drip pans should be thoroughly cleaned and need not be *kashered*. The burners and caps do not require *kashering* or covering but should be cleaned.

Electric Cooktop

In a conventional electric cooktop, one is required to clean the burners well and then turn them on to a high heat setting until they are glowing hot. (This

PRODUCT DIRECTORY

KASHERING GUIDELINES

QUICK REFERENCE LISTS & CHARTS

MEDICINE LIST

PERSONAL CARE LIST

KASHERING & SEDER GUIDE

ADDENDA: CHOMETZ LISTS

השיעור של קש נשרף עליו הוא מבחוץ וכאן הוא מבפנים, אבל בתנורים שלנו א"א להבחין אם נשרף עליו מבחוץ, מפני שיש לתנור שני כותלים וביניהם חומר המקיים את החום, וא"א להגיע לבחוץ של כותל הפנימי. ונ"ל שכשפותחים את התנור ונכנס אויר קר לתוך התנור, אז הכותל הפנימי מבפנים הוא יותר קר מכותל הפנימי מבחוץ שמכוסה מכל הצדדים.

usually takes only several minutes.) The drip pans should be thoroughly cleaned and need not be *kashered*. The remaining cooktop areas should be cleaned and covered. The knobs with which the gas or electricity is turned on and off should be cleaned. No other process is necessary to *kasher* the knobs.

Please Note: All ovens ventilate hot steam during cooking. In the past, the hot steam was ventilated through the back of the oven. Today, many ranges no longer ventilate in this manner. The oven steam is ventilated through one of the rear cooktop burners. During oven cooking, if the rear vented burner is turned off and covered by a pot or kettle, the hot steam will condense on the burner and utensils. This could create hot zeia (condensate) that can cause serious kashrus problems with the utensil if the food cooked in the oven is a meat product and the pot on the burner is dairy or pareve, or vice versa. Care should be exercised with the vented burner to keep it clear during oven cooking or baking.

Caution: When placing aluminum foil over the oven backsplash, be careful not to trap the heat coming from the oven vent between the foil and the backsplash; doing so may melt the backsplash if the oven vents through the back.

Sensi-Temp Burner

To *kasher* a Sensi-Temp burner for Pesach, remove the burner from the range top by lifting it up halfway to vertical and pulling it out. Clean it well and wait 24 hours. Once that time has elapsed, pour boiling water over the sensor, which is located in the middle of the burner. Insert the burner back into its socket by reversing the extraction steps. Turn the burner on to its maximum setting until it glows (about 2 minutes).

Electric Cooktop with Glass Surface

Kashering a glass-ceramic electric cooktop for Pesach use is a bit complex. To kasher the burner area, one should clean it well and turn on the elements until they glow. The burner area will then be considered Kosher for Passover. However, the remaining area that does not get hot is not kashered. The manufacturers do not suggest covering this area as one would a porcelain or stainless steel cooktop, as it may cause the glass to break. Real kosherization can be accomplished by holding a blowtorch over the glass until it is hot enough to singe a piece of newspaper upon contact with the glass. However, this may cause the glass to shatter and is not recommended.

As the area between the burners cannot practically be *kashered*, it would be wise to place a trivet on the open glass area so the pots can be transferred.

In order to use a large pot that extends beyond the designated cooking area, STAR-K recommends one of these solutions: (1) Use a cooktop mat specifically made for glass stovetops. (2) Place a metal disc approximately 1/8 of an inch thick onto the burner area in order to raise the Passover pots above the rest of the glass surface. (CAUTION: This disc should not extend beyond the designated cooking

PRODUCT

KASHERING GUIDELINES

QUICK REFERENCE LISTS & CHARTS

MEDICINE LIST

PERSONAL CARE LIST

KASHERING & SEDER GUIDE

ADDENDA: CHOMETZ LISTS

area.) Or, (3) Use a stovetop heat diffuser made specifically for glass stovetops. Each of the above suggestions will help alleviate the concern of a pot boiling over, with the resulting trickle of hot liquid serving as a conduit from the Pesachdig pot to the non-Passover stovetop, posing a *halachic* concern.

NOTE: Caution should be taken to obtain devices that will not harm the surfaces. Cooking efficiency may be somewhat compromised when using these devices.

Gas Cooktop With a Glass Surface

For gas stovetops with a glass surface, one may *kasher* the grates by putting them into the oven with *libun kal* (550°F for 40 minutes). In most such models, the grates cover the entire top of the stove and there should be no problem adjusting pots on the stovetop. Food which falls through the grates and touches the glass surface should not be used.

For those models where the grates do not cover the entire cooktop surface it would be wise to place a trivet on the open glass area so that pots may be transferred. No food or pots may come into direct contact with the non-kashered glass surface.

Some gas cooktops have an electric warming area on the glasstop. In order to *kasher* this area, it would have to become red hot when turned on. Many of these warming areas do not become hot enough for *kashering* and may not be used on Pesach.

Induction Cooktop

Before *kashering* an induction cooktop, it must be thoroughly cleaned and then left unused for at least 24 hours. The cooktop then requires *iruy roschin*. (Refer to instructions below for *kashering* a stainless steel sink by using *iruy roschin*.)

Note: Induction cooktops are not permitted to be used on Shabbos and Yom Tov.

Kashering Barbeque Grills

Note: *Kashering* a grill can be dangerous and should only be performed by competent individuals.

A grill cannot be *kashered* by simply turning on the gas or electricity. Since food is roasted directly on the grill, it must be heated to a glow in order to be used. This can be done by sandwiching the grates between the charcoal briquettes and setting them on fire. An alternative method is to replace the grates of the grill. The part of the grill cavity which is level with the grate must also be *kashered* by heating it to a glow. This is due to the likelihood of food having touched that area during barbecuing. The empty gas grill cavity (and the hood) must be *kashered* by cleaning, closing the hood, and setting it to the highest setting for 40 minutes. In the case of a regular grill, the cavity should be filled with charcoal briquettes which should be set on fire.

Other inserts such as griddles, which come into direct contact with food, are

PRODUCT DIRECTORY

KASHERING GUIDELINES

QUICK REFERENCE LISTS & CHARTS

MEDICINE LIST

PERSONAL CARE LIST

KASHERING & SEDER GUIDE

ADDENDA: CHOMETZ LISTS

treated the same as a grill and would, therefore, also require application of direct heat until the surface glows red. Otherwise, the insert should be cleaned and not used during Pesach. If the grill has side burners, they should be treated like cooktop grates, assuming no food has been placed directly on them. It is easier to determine that the metal has been brought to a glow in a darkened room.

Kashering Metal Utensils

Metal utensils (e.g., stainless steel/cast iron/aluminum serveware; silver/pewter bechers/Kiddush cups) that have been used for cooking, serving, eating, or washed with hot chometz may be kashered. This may be done by cleaning the utensils thoroughly and waiting 24 hours before immersing them, one by one, into a Kosher l'Pesach pot of water heated to a rolling boil. A rolling boil should be maintained while the vessel is immersed.

Note: Follow these steps with care! The metal utensil or vessel should be submerged into the boiling water for about 15 seconds. The utensils undergoing the *kashering* process may not touch one another. In other words, if a set of flatware is being *kashered* for Pesach, one cannot take all the knives, forks and spoons and put them into the boiling water together. Each of these items should be placed into the boiling water separately.

KASHERING TIP: Loosely tie the pieces of silverware to a string, leaving three inches between each piece, and immerse the string of silverware slowly, making sure the water keeps boiling.

The process is finalized by rinsing the *kashered* items in cold water. If tongs are used to grip the utensil, the utensil will have to be immersed a second time with the tongs in a different position so that the boiling water will touch the initially gripped area. Unlike *tevilas keilim*, the entire utensil does not have to be immersed in the boiling water at once; it may be immersed in parts.

A non-Kosher l'Pesach pot may also be used, l'Halacha, for the purpose of kashering if it is clean and has not been used for 24 hours. However, it is customary to make the pot Kosher l'Pesach before using it for kashering. This is accomplished by cleaning the pot, both inside and out, and leaving it dormant for 24 hours. The pot should then be completely filled with water and brought to a rolling boil. Using a pair of tongs, one should throw a hot stone or brick into a pot that has been heated on another burner. The hot rock will cause the water to bubble more furiously and run over the top ridge of the pot on all sides at one time. (One should use caution, as the hot water may spray in all directions.) The kashering process is finalized by rinsing the pot in cold water. The pot may now be refilled, brought to a boil, and used to kasher the chometz utensils. It is a minhag to re-kasher the pot after kashering if it is intended for Pesach use.

EXTRA BONUS: After this *kashering* process has taken place, the status of these newly *kashered* utensils may be changed from *milchig* to *fleishig* or vice versa, or *pareve*.

PRODUCT

KASHERING GUIDELINES

QUICK REFERENCE LISTS & CHARTS

MEDICINE LIST

PERSONAL CARE LIST

KASHERING & SEDER GUIDE

ADDENDA: CHOMETZ LISTS

Kashering/Preparing Kitchen Sinks for Use on Pesach

Sinks are generally made from either stainless steel, granite composite, china, porcelain enamel, or man-made materials such as Corian.

Stainless Steel Sinks

Can be *kashered* using *iruy roschin*, as follows: Clean the sink thoroughly. Hot water should not be used or poured in the sink for 24 hours prior to *kashering*. It is recommended that the hot shut-off valve under the sink be turned off 24 hours before *kashering*. The sink should be dry before *kashering*. *Kashering* is accomplished by pouring boiling hot water from a Pesach kettle/pot over every part of the stainless steel sink.

TIP: If a roasting pan is filled and heated, the pouring surface is much wider than a kettle spout. It is not sufficient to pour water on one spot and let it run down the sink. The poured water must touch every part of the sink, including the drain and the spout of the water faucet. It is likely that the *kashering* kettle will need to be refilled a few times before *kashering* can be completed. After *kashering*, the sink should be rinsed with cold water. If hot water was accidentally used in the sink during the 24-hour dormant period, and there is not enough time before Pesach to leave the sink dormant for an additional 24 hours, a *shaila* should be asked.

China Sinks

These sinks cannot be *kashered* and should be cleaned, not used for 24 hours, and completely lined with contact paper or foil. The dishes that are to be washed should not be placed directly into the sink. They must be washed in a Pesach dish pan which sits on a Pesach rack. It is necessary to have separate dish pans and racks for *milchig* and *fleishig* dishes.

Porcelain, Corian or Granite Composite Sinks

These sinks should also be considered similar to a china sink, since there is a controversy as to whether these materials can be *kashered*. Granite composite is a material fashioned from granite and plastic. Many sinks that look like granite are actually granite composite.

Countertops

Silestone, Porcelain Enamel, Corian, Quartz, Plastic/Formica and Granite Composite countertops cannot be *kashered*; they should be cleaned and covered. To place hot food and utensils on these countertops, cardboard or thick pads must be used to cover the counter. **Corian** is also a form of plastic that cannot be *kashered*. Since the chometz penetrates only a thin layer of the counter, it can be sanded down to take off a layer of Corian (the thickness of a piece of paper) and is considered *Kosher l'Pesach*. However, only a qualified contractor should attempt this procedure.

PRODUCT DIRECTORY

KASHERING GUIDELINES

QUICK REFERENCE LISTS & CHARTS

MEDICINE LIST

PERSONAL CARE LIST

KASHERING & SEDER GUIDE

ADDENDA: CHOMETZ LISTS

Pure Granite (not granite composite), Marble, Stainless Steel, or Metal may be kashered through iruy roschin. Wood may also be kashered through iruy roschin if it has a smooth surface.

Iruy rochsin is accomplished by pouring boiling hot water over every part of the clean countertop. Actual water is needed to kasher, not steam. A steam machine may be used if it boils water and sprays it onto the countertops. However, if the steamer only produces steam and not actual boiling water, it can not be used to kasher, even if the steam is hotter than 212°F. STAR-K has tested many models of steamers available commercially and has found that almost all of them will only produce hot steam and not boiling water. One method of iruy rochsin is to spray or pour a small amount of hot water on the counter and then use a hot iron or heated cast iron plate on top of the water which will [re-]boil it on contact. However, this is dangerous and should only be performed by competent individuals.

Kashering Glass Drinkware

In pre-war Europe, where glass was expensive and hard to obtain, it was customary to *kasher* drinking glasses by immersing them in cold water for three periods of 24 hours. This is accomplished by submerging the glasses for one 24 hour period. The water should then be emptied, refilled and allowed to sit for another 24 hours. The procedure should be repeated a third time, for a total of 72 hours. This method of submerging cannot be used for Pyrex or glass that was used directly on the fire or in the oven. **Arcoroc** and **Corelle** should be treated similar to glass for *kashering* purposes.

In general, *kashering* glasses is recommended only in cases of difficulty. Wherever glasses are readily available for purchase, special glasses for Pesach are preferable.

For other items or questions, feel free to call or email the STAR-K Institute of Halacha at 410.484.4110 or halacha@star-k.org.

PRODUCT

KASHERING GUIDELINES

QUICK REFERENCE LISTS & CHARTS

MEDICINE LIST

PERSONAL CARE LIST

KASHERING & SEDER GUIDE

ADDENDA: CHOMETZ LISTS

INDEX

See also the Cleaning & Kashering for Pesach Chart on page 40.

CLEANING & KASHERING FOR PESACH CHART

See also "Preparing δ Kashering the Pesach Kitchen" on page 31

PRODUCT DIRECTORY The following is a checklist reviewing items commonly found in the kitchen and how to prepare them for Pesach.

	UTENSIL	PREPARATION	
ERING LINES	Baby Bottle	Since it comes into contact with chometz (e.g., washed wi dishes, boiled in chometz pot), new ones should be purchase	
	Baby High Chair	Clean thoroughly. Preferable to cover the tray with contact paper.	
C ENCE ½ TS	Blech	Should be replaced.	
	Blender/Food Processor	New or <i>Pesachdig</i> receptacle required (plus any part of unit that makes direct contact with food). Thoroughly clean appliance. The blade should be treated like any knife and should be <i>kashered</i> through <i>hagola</i> .	
CINE	Can Opener	Difficult to clean properly. Should be put away with chometz dishes.	
	Candlesticks/Tray	Clean thoroughly. Should not be put under hot water in a <i>Kosher l'Pesach</i> sink.	
DNAL LIST ERING ER	Coffeemakers	Metal coffeemakers that have brewed only unflavored pure coffee. Clean thoroughly. Replace with new or <i>Pesachdig</i> glass carafe and new filters. Metal coffeemakers that have brewed flavored coffee should be cleaned thoroughly. Do not use for 24 hours. Pour one cup of water into chamber. Water should be heated in unit and allowed to drip over the exposed metal base. Replace with new plastic filter holder, new filters, and a new or <i>Pesachdig</i> glass carafe. Plastic coffeemakers should not be <i>kashered</i> .	
	Colanders	Metal: Libun kal. Plastic: Do not use.	
NDA: IETZ	Dentures, Bite Plates, Braces	Clean thoroughly after one has finished eating chometz.	
	Dishwashers	Cannot be kashered	
	Electric Burner Drip Pans	Clean thoroughly	
	Grater	Metal: Libun kal. Plastic: Do not use.	
	Ice Cream Scooper	Hagola	
-	Ice Cube Trays	See Refrigerator, Freezer	

KASHERING GUIDELINES

QUICK REFERENCE LISTS & CHARTS

MEDICINE LIST

PERSONAL CARE LIST

KASHERING & SEDER GUIDE

ADDENDA: CHOMETZ LISTS

UTENSIL	PREPARATION		
Instant Hot Devices	Instant hot devices and individual hot/cold water filters that are connected to the sink with a separate spigot should be <i>kashered</i> along with the sink. Instant hot devices should be turned on during <i>kashering</i> of the instant hot spigot.		
Keurig	A Keurig used year-round for only coffee (reg., decaf, and/ or flavored – even without a <i>hechsher</i>) can be <i>kashered</i> for Pesach in the following manner: Clean the Keurig machine well and then replace the cup holder (many but not all, Keurig	PRODUCT DIRECTORY	
	machines have a replaceable K-cup holder). After the clean- out, do not use the machine for 24 hours. After this time has elapsed, run a cycle of hot water to <i>kasher</i> the upper metal pin. If the machine processed a non-kosher product (e.g., chicken soup), it cannot be <i>kashered</i> for year-round use. If it processed real chometz products (e.g., oatmeal), it cannot be <i>kashered</i> for Pesach.	KASHERING GUIDELINES QUICK	
Light Box	Clean thoroughly	REFERENCE LISTS &	
Metal Wine Goblets	Hagola	CHARTS	
Metal Wine Trays	Hagola		
Mixer	Do not use, even with new blades and bowls.	MEDICINE LIST	
Pump Pot	If in contact with chometz (e.g., sponge) do not use; otherwise, it does not need <i>kashering</i> .		
Refrigerator, Freezer	Thoroughly clean. Lining shelves is not necessary. Ice cube trays (that are filled with water in the sink) should be put away with chometz dishes. Ice cube bins which catch the ice made in the freezer should be thoroughly cleaned and used as usual.	PERSONAL CARE LIST	
Rings, Finger	Iruy roschin		
Rings, Napkin	Hagola	KASHERING & SEDER	
Sensi-Temp Burner	To kasher a Sensi-Temp burner for Pesach, remove the burner from the range top by lifting it up halfway to vertical and	GUIDE	
	pulling it out. Clean it well and wait 24 hours. Once that time has elapsed, pour boiling water over the sensor, which is located in the middle of the burner. Insert the burner back into its socket by reversing the extraction steps. Turn the burner on to its maximum setting until it glows (about 2 minutes).		
Smoothie Machine	See Blender	INDEX	
Tables	A table upon which chometz is eaten during the year may be used on Pesach if it is covered with a waterproof covering (e.g., sheet of plastic). It is preferable to put either cardboard or		
	a few layers of paper on the table under the plastic covering. Tablepads may be overturned and used.		

UTENSIL	PREPARATION
Towels, Tablecloths, etc.	Those used during the year with chometz may be used during Pesach if they have been laundered with soap and hot water, even if the stains do not come out. The same applies to potholders, bibs, and aprons. Synthetic material, such as Rayon and Terylene that can only withstand a warm water cycle may be used during Pesach after they have gone through a washing with detergent, and only if there are no visible stains after they have been cleaned. Transparent tablecloths may be coated with a powder and should be rinsed off before use. Regarding other tablecloths, see Pesach Product Directory.
Vases	Those used on the table during the year may be used during Pesach if they are washed, both inside and out.
Washing cup (used in kitchen)	Metal: <i>Hagola</i> Plastic: Put away with chometz dishes.
Water Pitchers	Should be put away with chometz dishes.
Water Filters, Metal	A metal water filter that has been on consistently since the previous Pesach may be left on during the <i>kashering</i> of the spigot. If it was first attached sometime after Pesach, it should be removed and the spigot and filter should be <i>kashered</i> separately. The filter may then be reattached and used during Pesach.
Water Filters, Plastic	A plastic water filter that is connected to the faucet should be removed and thoroughly cleaned, including the outside and the coupling. The spigot should be <i>kashered</i> with the filter removed. The filter may then be reattached and used during Pesach.
Water Coolers	Cold water coolers should be cleaned thoroughly. The hot spigot on a water cooler should not be used if it came into contact with chometz during the year.

ADDENDA: CHOMETZ
LISTS

PRODUCT DIRECTORY

KASHERING GUIDELINES

QUICK REFERENCE LISTS & CHARTS

MEDICINE LIST

PERSONAL CARE LIST

KASHERING & SEDER GUIDE

INDEX

KITCHEN ITEMS THAT CANNOT BE KASHERED			
Bread Machine	George Foreman Grill		Silverstone
Ceramic	Immersion Blenders	Plastic Utensils	Stoneware
China	Knives with Plastic Handles	Plastic Vegetable Steamer	Synthetic Rubber
Corningware	Melmac	Porcelain (Enamel) Utensils	Teflon
Crockpot	Mixer	Pyrex	Toaster/Toaster Oven
Dishwasher	Panini Maker	Sandwich Maker	Waffle Iron

See also "Preparing & Kashering the Pesach Kitchen" on page 31.

KASHERING FOR PESACH ACCORDING TO SEPHARDI MINHAGIM

Rabbi Emanuel Goldfeiz, Rav Hamachsir STAR-S

מקצת הלכות הגעלת והכשרת הכלים לפסח לפי מנהגי ספרדים

- 1. Utensils that are used during the year with chometz are forbidden to be used during Pesach without kashering them according to Halacha. From the time it is prohibited to eat chometz on Erev Pesach, it is forbidden to use the utensils without kashering them according to Halacha. The proper kashering method used to rid a vessel of chometz is dependent upon the original method of food preparation through which chometz was absorbed into the vessel.¹
- 2. We do not recite a *bracha* when *kashering* an item since it is a negative commandment not to consume the taste of non-kosher food.²
- 3. Sephardic custom is that the method of *kashering* depends upon the most common usage of the vessel. Therefore, it is sufficient to pour boiling hot water from a כלי ראשון on a hot plate after cleaning it to make sure there is no *chometz* on it.³
- 4. Utensils (such as cups) that were used year-round with cold *chometz*, even if they are made from earthenware or nylon, can be *kashered* by washing them well with cold water.⁴ Although the vessel may have come into contact with hot bread, as long as it was not used within the past 24 hours with hot *chometz*, it can be *kashered*.
- 5. Utensils made from wood, stone, bone, plastic or nylon can be *kashered* like metal vessels according to the method of their usage.⁵
- 6. Glassware needs to be washed well inside and out with cold water. Pyrex can be *kashered* in the same manner.⁶
- 7. A hot water urn needs to be *kashered* for Pesach, even though it was most often used for water and not *chometz*.⁷
- 8. The *halachot* of *kashering* are numerous and complex. Therefore, it is proper for a *talmid chochom* to oversee the process.⁸
 - .1 שולחן ערוך סימן תנא.
 - 2. איסור והיתר (כלל גח סימן קד) ספר הפרדס(דף כח ע"א) ולא כתוס' עבודה זרה (סז)
 - 3. שלחן ערוך סימן תנא סעיף כה ,שו"ת רב פעלים חלק ג(סימן כח), חזון עובדיה פסח עמוד קלד.
 - 4. לא הלכו בכל כלי אלא אחר רוב תשמישו. שו"ת הרשב"א חלק א סימן שעב. ש"ע סימן תנא.
 - .1 מימן עובדיה פסח עמוד קנא, ציץ אליעזר חלק ד סימן ו.
 - .6 שולחן ערוך סימן תנא סעיף כו, אבות דר' נתן פרק מא הלכה ו
- 7. מה שאמרו שהולכים בכל כלי אחר רוב תשמישו, אין הכוונה אם השתמשו בו ברוב פעמים לחמץ או לא, אלא לאופן השימוש בכלי. ילקוט יוסף איסור והיתר כרך ג עמוד תסט.
 - 8. ספר חסידים סימו תשלא.

PRODUCT

KASHERING GUIDELINES

QUICK REFERENCE LISTS & CHARTS

MEDICINE LIST

PERSONAL CARE LIST

KASHERING & SEDER GUIDE

> ADDENDA: CHOMETZ LISTS

GOING AWAY FOR PESACH? GUIDELINES FOR HOTEL AND AIRBNB GUESTS

By: Rabbi Zvi Goldberg

PRODUCT DIRECTORY Many people leave home to celebrate Pesach with extended family. If that entails staying in a hotel or an Airbnb, there are specific *halachos* to keep in mind. See below for a brief summary of these *halachos*.

KASHERING GUIDELINES

A hotel kitchenette or Airbnb requires the same method of *kashering* for Passover as a home kitchen. One should secure permission from the hotel or Airbnb owner before *kashering*.

Ideally, all *kashering* should be completed before the end time for eating chometz on Erev Pesach.¹

Sometimes, one might not arrive until later on the day of Erev Pesach, or on Chol HaMoed. If that is the case, then:

- If one arrives on Erev Pesach after the end time for eating chometz where the property is located: the oven and stovetop grates may still be kashered. A sink may be kashered if one can ascertain that the sink is aino ben yomo (i.e., has not been used with heat in the last 24 hours). Follow the kashering guidance provided in Rabbi Moshe Heinemann's article, "Preparing/ Kashering the Pesach Kitchen."
- If one arrives on Chol HaMoed: due to the strictness of Pesach halachos, it may be impractical or even ineffective to do *kashering* at that time.

BEDIKAS CHOMETZ IN A HOTEL

One who is staying at a hotel and did not bring any chometz into the room should perform *bedikas chometz* without a *bracha*.³

Some hotel rooms have a "mini-bar" that is pre-stocked with drinks and snacks by the hotel. If there are food items in the mini-bar which are not Kosher

- 1 O.C. 452:1.
- 2 This includes being certain that it has not been cleaned with hot water within 24 hours prior to *kashering*. For example if the owner or manager is a *shomer mitzvos*, you could ask them for this information. An alternative is to be *pogem* the sink first, but that process is beyond the scope of this article.
- 3 The rooms may be like a *makom she'ein machnisim bo chometz*. One must also check his car, clothes pockets, and luggage without a *bracha*. For further discussion, see *Piskei Teshuvos* 437:1. If a guest was eating chometz in the room before Erev Pesach, he should do a *bedika* with a *bracha*.

KASHERING GUIDELINES

QUICK REFERENCE LISTS & CHARTS

MEDICINE LIST

PERSONAL CARE LIST

KASHERING & SEDER GUIDE

ADDENDA: CHOMETZ LISTS

for Passover, one should ensure that the staff removes those items. Alternatively, the mini-bar should be sealed off and the staff informed that the guest bears no responsibility for those items.⁴

BEDIKAS CHOMETZ IN AN AIRBNB

- If one arrives before or on the night of the 14th of Nissan: do a bedika as usual.
- If one arrives on the 14th during the day or on Chol HaMoed: do a bedika without a bracha.
- Further, if one arrives after the time that chometz is forbidden to be owned: before entering the home, he should have in mind to not want to acquire any of the chometz. If chometz is found and the owner is non-Jewish, it should be covered. If the owner is Jewish, then a ray should be consulted.

HOTEL ICEMAKER

Ice from the icemaker may be used, but the ice bucket in the room should not be used. The coffeemaker also may not be used.

HOTEL KIDDUSH

In a hotel there is often a Kiddush before the day meal. To fulfill the mitzvah of Kiddush, one must eat a *kezayis* of *mezonos* to create "Kiddush b'makom seuda". On Pesach, this creates a unique issue since often no *gebrokts* foods are served. The cakes are typically *Shehakol*, made from potato starch or nut flour and not matzah meal.

If there are no *Mezonos* cakes, or one's custom is not to eat them, one could fulfill the Kiddush *b'makom seuda* by drinking a *revi'is* (3.8 fluid oz) of wine or grape juice. Each person listening to Kiddush must drink this amount. (The one who recites Kiddush should drink at least 5¾ oz. (This is slightly more than a half-revi'is to be *yotzei* Kiddush, and then another *revi'is* for *b'makom seuda* of wine or grape juice).⁵

For more halachic guidance related to kosher travel, see the extensive list of travel-related articles and videos on the STAR-K website at bit.ly/4beESiE.

PRODUCT



QUICK REFERENCE LISTS & CHARTS

MEDICINE LIST

PERSONAL CARE LIST

KASHERING & SEDER GUIDE

> ADDENDA: CHOMETZ LISTS

⁴ Otherwise he may have *achrayus*, responsibility, for the chometz should it be damaged or stolen, and one may not take responsibility for chometz on Passover.

⁵ Shemiras Shabbos Kehilchasa 54:23; see also Shaar Hatziyun 273:29.

PRODUCT DIRECTORY

KASHERING **GUIDELINES**

QUICK REFERENCE LISTS & CHARTS

MEDICINE LIST

PERSONAL. CARE LIST

KASHERING & SEDER GUIDE

ADDFNDA: CHOMET7 LISTS

INDEX



GO TO STAR-K.ORG/PASSOVER FOR MORE KASHERING **INFORMATION**



Hagola: Dipping in Boiling Water

Hagola is used for items such as silverware, pots, silver kiddush cups.

- Never stick your hands into a pot of boiling water.
- Never leave a pot of boiling water unattended.
- Never allow children near a pot of boiling water.
- Use extreme caution and proper safety gear if using a hot rock to kasher. For alternative methods, contact your rav or STAR-K.



Iruy: Pouring Boiling Water

Iruy is used for counters and sinks.

- One should not boil water in foil pans or other containers that are not specifically made for boiling water.
- Easiest and safest to use a tea kettle to pour water on each part of the surface.
- Be cautious about where the poured water will go once poured.
- Wear safe apparel, including waterproof apron and shoes.
- Use gloves that are heat-resistant and waterproof.



Oven Kashering

- Use gloves when handling oven cleaners or other caustic chemicals.
- Ensure area is properly ventilated.
- Keep chemicals out of reach of children.
- Don't leave oven unattended during kashering, due to high temperatures.
- Never allow children to play near an oven that has been turned on.
- Do not use a blow torch unless you're trained to do so.
- There is potential risk of fire during the self-clean process, especially if there is a build-up of grease on the bottom of the oven.
- If placing foil over the oven backsplash, do not cover the oven vent.

ZMANIM FOR EREV PESACH 2025

The following chart indicates the latest chometz times before Pesach:

A. On Friday, April 11, one should burn his chometz (except what is necessary for Shabbos) before this time.

B. On Shabbos, Erev Pesach, April 12, one may no longer eat chometz at this time.

C. On Shabbos, April 12, one must dispose of all of his chometz before this time.

All times listed are local Daylight Saving Time (unless otherwise noted).

, , ,	LATEST CHOMETZ TIMES FOR THE FOLLOW		THE FOLLOWING
OUTV	A. BURNING	B. EATING ON	C. DISPOSING
CITY	ON FRIDAY	SHABBOS	ON SHABBOS
Atlanta, GA	12:O7 PM	10:53 AM	12:O7 PM
Baltimore, MD	11:37 AM	10:22 AM	11:37 AM
Boston, MA	11:15 AM	9:59 AM	11:15 AM
Brooklyn, NY	11:27 AM	10:11 AM	11:26 AM
Buffalo, NY	11:47 AM	10:30 AM	11:46 AM
Chicago, IL	11:22 AM	10:05 AM	11:21 AM
Cincinnati, OH	12:O8 PM	10:53 AM	12:08 PM
Cleveland, OH	11:57 AM	10:41 AM	11:57 AM
Columbus, OH	12:O2 PM	10:47 AM	12:O2 PM
Dallas, TX	11:57 AM	10:43 AM	11:57 AM
Denver, CO	11:30 AM	10:15 AM	11:30 AM
Detroit, MI	12:O4 PM	10:47 AM	12:03 PM
ar Rockaway/Five Towns, NY	11:26 AM	10:10 AM	11:25 AM
Hartford, CT	11:22 AM	10:05 AM	11:21 AM
Houston, TX	11:52 AM	10:38 AM	11:51 AM
ndianapolis, IN	12:15 PM	10:59 AM	12:15 PM
akewood, NJ	11:27 AM	10:12 AM	11:27 AM
as Vegas, NV	11:11 AM	9:56 AM	11:10 AM
os Angeles, CA	11:23 AM	10:09 AM	11:23 AM
Memphis, TN	11:30 AM	10:15 AM	11:29 AM
/liami, FL	11:50 AM	10:37 AM	11:50 AM
/lilwaukee, WI	11:23 AM	10:06 AM	11:22 AM
/linneapolis, MN	11:44 AM	10:27 AM	11:44 AM
Nonsey, NY	11:27 AM	10:11 AM	11:27 AM
Nonticello, NY	11:30 AM	10:13 AM	11:29 PM
lew York, NY	11:27 AM	10:11 AM	11:26 AM
lorfolk, VA	11:35 AM	10:20 AM	11:35 AM
Orlando, FL	11:55 AM	10:42 AM	11:55 AM
Passaic, NJ	11:27 AM	10:11 AM	11:27 AM
Philadelphia, PA	11:31 AM	10:15 AM	11:31 AM
Phoenix, AZ (Mountain Standard Time)	10:58 AM	9:44 AM	10:58 AM
Pittsburgh, PA	11:51 AM	10:35 AM	11:50 AM
Portland, OR	11:41 AM	10:23 AM	11:40 AM
Providence, RI	11:16 AM	10:00 AM	11:16 AM
Queens, NY	11:26 AM	10:10 AM	11:26 AM
Richmond, VA	11:40 AM	10:25 AM	11:40 AM
St. Louis, MO	11:31 AM	10:16 AM	11:31 AM
San Diego, CA	11:18 AM	10:04 AM	11:18 AM
San Francisco, CA	11:40 AM	10:25 AM	11:40 AM
Seattle, WA	11:41 AM	10:23 AM	11:40 AM
South Bend, IN	12:16 PM	11:00 AM	12:15 PM
Tampa, FL	11:59 AM	10:46 AM	11:59 AM
		9:40 AM	
Fucson, AZ (Mountain Standard Time)	10:54 AM		10:53 AM
Vashington, DC	11:39 AM	10:23 AM	11:38 AM
Waterbury, CT	11:23 AM	10:07 AM	11:22 AM

PRODUCT DIRECTORY

KASHERING GUIDELINES

QUICK REFERENCE LISTS & CHARTS

> MEDICINE LIST

PERSONAL CARE LIST

KASHERING & SEDER GUIDE

ADDENDA: CHOMETZ LISTS

2025 QUICK-PICK MEDICINE LIST

A SAMPLE OF CHOMETZ-FREE AND KOSHER MEDICINES LISTED BY CATEGORY.

FOR USA ONLY UNDER THE BRAND NAMES INDICATED. PRODUCTS MAY CONTAIN KITNIYOS (UNLESS OTHERWISE INDICATED).

Please check back at star-k.org/passover or the STAR-K App for updates.

PRODUCT DIRECTORY

KASHERING

GUIDELINES

QUICK

CHARTS

REFERENCE

COLD, ALLERGY & DECONGESTANTS

Allegra - 12 Hr Tablets, Children's Allergy 12 Hr Dissolve Tablets (Dairy), Children's Allergy 12 Hr Liquid

Allegra-D - 12 Hr. Tablets

Benadryl - Allergy Ultratab Tablets, Children's Allergy Chewables (Grape),

Children's Allergy + Congestion Liquid (Grape),

Children's Allergy Liquid (Bubblegum Dye-Free, Cherry)

Claritin - 24 Hr. Swallowable Tablets (Dairy)

Claritin-D - 12 Hr. Swallowable Tablets (Dairy), 24 Hr. Swallowable Tablets

Zyrtec - 10 mg Allergy Swallowable Tablets (Dairy), Children's Allergy Syrup (Grape, Bubble Gum)

GASTROINTESTINAL REMEDIES

Adwe-Stool Softener

Alka-Seltzer - Original Effervescent Tablets, Extra Str Effervescent Tablets

Dramamine Tablets - Original (Dairy), Less Drowsy (Dairy), Nausea Long-Lasting (Dairy), Chewable For Kids (Orange, Grape)

Imodium A-D - Regular Caplets (Dairy), Oral Solution (Reg. Mint, Mint for Kids)

Kaopectate - Liquid (All Flavors)

Konsyl Daily Psyllium Fiber Powder - (no kitniyos)

Metamucil 4-in-1- Original Coarse Powder - unflavored with real sugar (no kitniyos),

Orange Smooth Powder (Sugar-Free), Premium Blend (Sugar-Free Orange, Berry)

Miralax (Powder)

Pepto Bismol - Original Liquid (Regular), Ultra Liquid

Phillips' Milk of Magnesia - Original Liquid (no kitniyos)

Reese's - Pinworm Medicine (Liquid)

Senokot - Extra Strength Tablets (Dairy), Regular Tablets

PAIN RELIEVERS & FEVER REDUCERS

Advil Ibuprofen - Coated Caplets, Coated Tablets

Advil - Children's Suspension (All Flavors), Infant Drops (All Flavors)

Adwe - FeverX Pain Reliever Acetaminophen (Tablets, Liquids)

Aleve - Caplets, Tablets

Bayer Aspirin - Low-Dose Chwbl. 81mg (Cherry, Orange), Genuine Tablets,

Extra Str. Caplets

Motrin - IB Coated Caplets, Children's Liquid (All Flavors), Infants Liquid (Berry, Dye-Free Berry)

Tylenol - Regular Strength Tablets, Extra Strength Caplets, Children's Suspension (All Flavors), Infants Oral Suspension (All Flavors)

MEDICINE LIST

PERSONAL CARE LIST

KASHERING & SEDER GUIDE

ADDENDA: CHOMETZ LISTS

2025 QUICK-PICK PERSONAL CARE LIST

A SAMPLE OF CHOMETZ-FREE PERSONAL CARE PRODUCTS LISTED BY CATEGORY.

FOR USA ONLY UNDER THE BRAND NAMES INDICATED. PRODUCTS MAY CONTAIN KITNIYOS.

Additional products under the brands listed below may be found in the Personal Care $\boldsymbol{\epsilon}$ Cosmetics List.

ANTI-PERSPIRANTS/DEODORANTS

Arrid - Antiperspirant (Aerosol, Solid), Spray Deodorant

Old Spice - High Endurance Deodorant Fresh

Right Guard - Antiperspirant/Deodorant (Spray Aerosol, Stick)

Secret - Deodorant (Powder Fresh, Spring Breeze)

Sure - Deodorant/Antiperspirant (All)

CREAMS & OINTMENTS

A & D Prevent & Heal Ointment - Original

Burt's Bees - Beeswax Lip Balm

Chapstick - Classic Original, Classic Strawberry

Desitin - Multi-Purpose Ointment

Neosporin - Original Ointment

Neutrogena - Hand Cream Fragrance Free

Tinactin - Cream

Vaseline Petroleum Jelly - Original

MOUTHWASHES

Listerine - Cool Mint (Antiseptic, Zero Alcohol), Fresh Burst, Sensitivity (Alcohol-Free) Scope (All) (Vegan)

SHAMPOOS, CONDITIONERS & HAIRSPRAYS

Head & Shoulders - Classic Clean (Shampoo, Conditioner, 2-in-1)

Johnson's - Baby Shampoo

Pantene - Lightweight Finish Alcohol-Free Hairspray, Flexible Hold Alcohol-Free Hairspray

Pantene Pro-V - Classic Clean (Shampoo, Conditioner)

Prell - Classic Clean Shampoo

Suave - Almond & Shea Butter Moisturizing Shampoo, Deep Moisture Hydrating Shampoo, Essentials Tropical Coconut (Shampoo, Conditioner), Naturals Daily Clarifying Shampoo

Suave Kids - 3-in-1 Watermelon Wonder (Shampoo-Conditioner-Body Wash)

SOAP/WASHES

 $\label{eq:bar-soaps-Dove} \textbf{Bar Soaps-Dove} \ (All), \textbf{Dial} \ (All), \textbf{Ivory} \ (All), \textbf{Palmolive} \ (All), \textbf{Irish Spring} \ (All) \\ \textbf{Body Wash-Dial} \ (All, \text{except Oatmeal}), \textbf{Dove} \ (\text{Deep Moisture}), \textbf{Irish Spring} \ (All) \\$

Liquid Hand Soap - Dial (Regular, Foaming, Gold)

TOOTHPASTES

Aim - (All)

Colgate - (All) (All Vegetable Glycerin)

Close Up - (All)

Crest - Cavity Protection Gel & Paste (All), Kid's Crest (All), Crest + Scope (All),

Crest 3D White (Refreshing Mint)

Pepsodent - (All)

Sensodyne - Sensitivity & Gum Whitening

PRODUCT DIRECTORY

KASHERING GUIDELINES

QUICK REFERENCE LISTS & CHARTS

> MEDICINE LIST

PERSONAL CARE LIST

KASHERING & SEDER GUIDE

ADDENDA: CHOMETZ LISTS

2025 MEDICAL | GERIATRIC | PEDIATRIC | INFANT NUTRITIONAL SUPPLEMENTS & FORMULA LIST

The following information has been provided to us by the OU.

The product brands listed below are not certified Kosher for Passover. Nonetheless, the OU has identified that these products are halachically acceptable for infants, the elderly, and those who are ill.

PRODUCT DIRECTORY

KASHERING

GUIDELINES

QUICK

LISTS &

CHARTS

REFERENCE

PLEASE NOTE THE FOLLOWING POINTS:

- Many of the products contain kitniyos, some as the primary ingredient.
- Some of the products may contain minor ingredients that are possibly, though unlikely, produced from chometz-based raw materials. All such ingredients are used at a less than 1:60 ratio.
- Liquid versions of these products are preferable to their powdered counterparts.
- Products that contain flavors should be provided only when no unflavored alternative
- Products should be purchased before Passover and segregated from Kosher for Passover foods.
- A few not all of the Ensure, Glucerna, Pediasure and Jevity products contain oat fiber; the OU has determined that the fiber is not chometz, and the products are permitted to be consumed on Passover.

/ 11 1 1

Products must bear an OU or OU-D symbol.

MEDICINE LIST

PERSONAL. CARE LIST

KASHERING F SEDER GUIDE

ADDENDA: CHOMET7 LISTS

INDEX

MEDICAL NUTRITIONAL SUPPLEMENTS:
Abound

OUT I ELIVIEITIO.
Abound
Arginaid
Arginaid Extra
Benecalorie
Beneprotein
Boost Glucose Control
Boost High Protein
Boost Nutritional Pudding
Boost Plus
Calcilo XD
Cyclinex
Diabetishield
Diabetisource AC
Elecare
Enlive
Ensure (all shakes, all
liquids, all powders, all

flavors, excluding bars)

Fibersource HN

Glucerna (all shakes,
all powders, all flavors,
excluding bars)
Hi-Cal
Hominex
Isosource
Isosource HN with Fiber
I-Valex
Jevity (all liquids, all
powders)
Juven
Ketonex
Kosher-Med's Ibuprofen
(Children's Original
Berry Flavor)
Novasource Renal
(Product Line)
Nutren (unflavored)
Osmolite - All
Peptamen
Perative
Phenex

Portagen	
Promote (Except	
Promote With Fiber)	
Propimex	
Provimin	
Pulmocare (all flavors)	
RCF	
Resource Thickened	
Juice	
Resource Shake Plus	
Simply Thick	
Resource 2.0 Mocha	
Resource 2.0 Vanilla	
Resource Diabetic Vanilla	a
Resource Fruit Flavored	
Beverage Orange	
Resource Fruit Flavored	
Beverage Peach	
Resource Fruit Flavored	
Beverage Wildberry	
Resource Kid Essentials	
1.5 Fiber Vanilla	
Resource Plus Chocolate	<u>.</u>

Resource Plus Strawberry	Pedialyte (all flavors)	H-E-B	
Resource Plus Vanilla	Top Care	Heinz Nurture	
Suplena With Carbsteady	Walgreen's	Home 360 Baby	
Thick-It	Western Family	Isomil (all liquids,	
Twocal HN	BABY/INFANT	all powders)	
Tyrex	FORMULAS:	Ketonex	
Vital Peptide	365 Everyday Value	Kirkland Signature	PRODUCT DIRECTORY
Vivonex Pediatric	Ahold	_ Laura Lynn	
Vivonex Plus	Always My Baby	Lidl	
Vivonex Ten	Baby Basics	Life Brand	
PEDIATRIC	Being Well	Meijer Baby	KASHERING GUIDELINES
SUPPLEMENTS:	Berkley & Jensen	Member's Mark	
Boost Kid Essentials,	Bobbie	Mom To Mom	
1.0, 1.5	Bright Beginnings	Mother's Choice	QUICK
Boost Kid Essentials	Byheart Whole	Nature's Place	REFERENCE LISTS &
With Fiber	Nutrition	Nestle Good Start	CHARTS
Di-Vi-Sol	Careone	_ Next Step	
Fer-In-Sol Drops	Comfort	_ O Organic	
Poly-Vi-Sol Drops	Cottontails	Parent's Choice	MEDICINE LIST
Tri-Vi-Sol Drops	Cozy Care	Premier Value	
Resource Just For Kids	CVS	President's Choice	
With Fiber	Daily Source	_ Price Chopper	
Pediasure (all shakes, all	D-G Health	Prosobee (all liquids,	PERSONAL CARE LIST
liquids, all powders, all flavors, excluding bars)	Earth's Best	all powders)	
Pro-Phree	Enfacare (all liquids,	Puramino	
ELECTROLYTES & ORAL	all powders)	Publix	KASHERING
HYDRATION:	Enfagrow (all liquids,	RCF	& SEDER GUIDE
Bright Beginnings	all powders)	- Rite Aid	
Comforts for Baby	Enfamil (all liquids,	Shopko	
Cottontails	all powders)	Signature Care	ADDENDA:
CVS Pharmacy	Enfaport (all liquids,	Similac (all liquids,	CHOMETZ LISTS
Enfamil Enfalyte Oral	all powders)	all powders)	
Electrolyte Solution	Equate Food Lion	Simply Right	
Goodness		Sound Body	
H-E-B Baby	Full Circle	Stop & Shop	INDEX
Home 360 Baby	Gerber Good Start	- Sunrise	
Meijer	Giant Circle 1 P.1	- Supervalu	
Mom To Mom	Giant Eagle Baby	Target	
Naturalyte	Good Sense	Tippy Toes By Topcare	
Parent's Choice	Hannaford	Top Care	

Happy Baby

Top Care

Parent's Choice

Торсо	Well Beginnings	Westsoy West Life Plain
True Goodness	Wellsley Farms	Soy Milk
Tyrex	Western Family	Califia Farms Go
Up & Up	MILK SUBSTITUTES	Coconuts Coconut Milk
Vermont Organics	Blue Diamond Almond	•
Walgreens	Breeze Original	
Wegmans	Unsweetened Almond	
Welby	Milk (Shelf Stable)	-

PRODUCT DIRECTORY

KASHERING GUIDELINES

QUICK REFERENCE LISTS & CHARTS

MEDICINE

PERSONAL CARE LIST

KASHERING & SEDER GUIDE

ADDENDA: CHOMETZ LISTS

INDEX

BABY FOOD OPTIONS

The following is certified for Pesach:

First Choice Baby Food (only when bearing an OU-P) - Applesauce, Carrots, Pear, Sweet Potato

Non-KFP baby food and baby cereal sold year-round may not be used on Passover. This includes rice cereal and jars of fruits and vegetables, because they may be produced on chometz equipment. The following are additional *kitniyos* options for your baby. Please note that *kitniyos* foods are permissible for a baby, if necessary (see page 80). These foods must not be prepared or cooked on utensils being used for your other Passover foods. Use specially designated utensils. Keep segregated and serve with disposables.

Recipe for Homemade Baby Rice Cereal:

- Purchase rice Use STAR-S certified Kitniyot/no P required rice as listed on page 27.
- Boil 1 cup checked rice (as above) in 2 cups water & cook for 20 minutes, in separate pot used only for kitniyos.
- For thicker consistency, strain or blend the cooked rice (with separate utensils used only for kitniyos).
- Add one scoop (1 tablespoon) Kosher for Passover vanilla sugar. Mash by hand.

2025 PET FOOD LIST

THE FOLLOWING IS A LIST OF PET FOODS APPROVED FOR PASSOVER 2025 WHEN PRODUCED IN THE U.S.

Products with identical names from foreign countries may have different formulations, thus compromising their Passover status.

Since formulas are subject to change, make sure to check all labels. There should be no chometz listed.

A product listing both meat and dairy ingredients may not be used at any time during the year.

See "Feeding Your Pet: Barking Up the Right Tree" at star-k.org/passover for more information.

CATS

CAIS	
BRAND	PRODUCT
Blue Freedom Grain- Free Indoor (canned)	Chicken for Kittens, Chicken for Cats, Fish, Flaked Chicken in Tasty <i>Gravy</i> , Chicken for Mature Cats
Evanger's	When bearing cRc Passover approval
Friskies (canned)	Paté Chicken and Tuna Dinner, Paté Turkey and Giblets, Paté Country Style Dinner, Paté Mariners Catch, Paté Salmon Dinner, Paté Poultry Platter, Paté Mixed Grill, Paté Liver and Chicken Dinner
Kirkland (Costco) (dry)	Maintenance Chicken & Rice, Natures Domain Salmon & Sweet Potato
Kirkland (Costco) (canned)	Paté Grain-Free 3-Flavor Variety (Chicken, Salmon, Turkey)
Merrick Grain-Free Limited Ingredient Diet (canned)	Real Chicken, Real Duck, Real Salmon, Real Turkey
Merrick Purrfect Bistro Grain-Free (dry)	Adult (Hairball Control, Weight Control, Real Chicken and Sweet Potato, Real Salmon and Sweet Potato, Sensitive Stomach), Healthy Kitten
Prescription Diet	a/d, d/d venison & green pea, i/d (canned with chicken), r/d, s/d, t/d, z/d
Wellness Core Grain- Free (dry)	Adult Deboned Turkey & Turkey Meal & Duck; Adult Original Turkey & Turkey Meal & Chicken Meal; Kitten Turkey & Turkey Meal & Deboned Chicken
Wellness Core Grain- Free Paté (canned)	Chicken & Turkey & Chicken Liver, Kitten, Turkey & Duck, Whitefish & Salmon & Herring NOTE: The Wellness Core "Classic" line has been discontinued.

PRODUCT DIRECTORY

KASHERING GUIDELINES

QUICK REFERENCE LISTS & CHARTS

> MEDICINE LIST

PERSONAL CARE LIST

KASHERING & SEDER GUIDE

ADDENDA: CHOMETZ LISTS

FISH

Fish food and vacation blocks often contain chometz. Refer to the list below.

BRAND	PRODUCT	NOTES
Pro Balance	Vacation Feeder: 3 days (Cat.# PBV3), 7 days (Cat.# PBV7), 14 days (Cat.# PBV14N)	Acceptable only if the listed cat.# is displayed on the back near barcode
Zoo Med Laboratories	Plankton Banquet Block Feeder (regular, mini, giant)	Acceptable

PRODUCT DIRECTORY

NOTE: Other Pro Balance or Zoo Med feeders may contain chometz.

KASHERING **GUIDELINES**

GOLDFISH and TROPICAL FISH can be given the following items, provided they do not contain fillers:

Freeze-dried or frozen brine shrimp (e.g., San Francisco Bay Brand – Freeze-Dried Brine Shrimp), Freeze-dried worms, Tubular worms

DOGS

BRAND	PRODUCT
Blue Basics Grain-Free (dry)	Adult Duck & Potato, Adult Lamb & Potato, Adult Turkey & Potato, Adult Whitefish & Potato
Blue Freedom Grain- Free (canned)	Beef Recipe Adult, Chicken Recipe (Adult, Small Breed, Puppies, Senior), Lamb Recipe Adult
Evangers	When bearing cRc Passover approval
Kirkland (Costco) Natures' Domain (canned)	Turkey & Pea Stew
Kirkland (Costco) Natures' Domain (dry)	Puppy Chicken & Pea, Salmon and Sweet Potato
Prescription Diet	a/d, d/d, h/d (canned only), i/d (canned, original flavor), s/d, u/d, r/d
Purina Pro Plan Grain- Free (canned)	Adult Beef & Salmon Entrée, Adult Chicken & Carrot Entrée, Adult Turkey & Sweet Potato Entrée
Wellness Core Grain- Free (dry)	Age Advantage, Lamb, Large Breed Original, Large Breed Puppy, Ocean, Original, Puppy, Senior, Small Breed Healthy Weight, Small Breed Original, Small Breed Puppy, Wild Game
Wellness Core Grain- Free (canned)	Beef & Venison & Lamb, Turkey & Chicken Liver & Turkey Liver, Weight Management, Whitefish & Salmon & Herring
Wellness Core Grain- Free Ninety Five Percent (canned)	Beef, Chicken, Turkey

QUICK REFERENCE LISTS & **CHARTS**

MEDICINE LIST

PERSONAL. CARE LIST

KASHERING & SEDER GUIDE

ADDENDA: CHOMETZ LISTS

FEEDING CHICKENS ON PESACH

The following information was provided to STAR-K by a veterinarian.

BRAND	PRODUCT	NOTES
Prairie's Choice	Non-GMO Backyard Chicken Starter/Grower Feed, Non- GMO Backyard Chicken Layer Feed Order at https://www.prairieschoice.com/	IMPORTANT: Chicken feed needs to be switched over slowly about 10 days before Pesach to prevent illness, as follows: add 10% the first day, 20% the second day and so on, until 100% switchover is achieved. (If less time is available, check with your veterinarian.)
Reedy Fork Organic Farm	Organic Layer Feed Order at https://reedyforkfarm.com/ organic-soy-free-gluten-free- layer-feed	If this item can be shipped faster than above Starter Feed, chicks can survive on layer feed for the 10-day period, it's just not an optimal diet for them. Owners should spend about 7-10 days prior to Pesach doing the switch as indicated above. Maintain chicks on the layer feed and gradually switch back to their regular feed after Pesach.

STAR-K thanks Julie Rabinowitz, DVM, for helping to develop the nutritional guidelines for the following animals:

AQUATIC TURTLES

- Fluker's Crafted Cuisine Turtle Diet for Aquatic Turtles
- Dark, leafy green vegetables (such as collard, mustard and dandelion greens, kale, bok choy, deep green lettuces, parsley)
- Finely chopped vegetables (such as bell peppers, carrots, squash, green beans)
- Goldfish
- Guppies

BEARDED DRAGONS

They can follow the same diet as Geckos, listed below, in addition to the following:

- Fruit (including kiwi, banana, mango, papaya, apple),
- Mixed vegetables (such as deep leafy greens, squash, carrots, greens)
- Calcium and Vitamin D supplementation (e.g., Zoo Med – Repti Calcium with D3)

NOTE: As bearded dragons age, they can move to a more vegetable-heavy diet for life.

PRODUCT

KASHERING GUIDELINES

QUICK REFERENCE LISTS & CHARTS

> MEDICINE LIST

PERSONAL CARE LIST

KASHERING & SEDER GUIDE

ADDENDA: CHOMETZ LISTS

BIRDS

BIRD TYPE/SPECIES	RECOMMENDED FOODS	NOTES
All Birds	Fruits, vegetables, fresh herbs, cooked chicken, canned tuna, pure alfalfa pellets (crushed for small birds)	
Large Birds	Millet, sorghum, sunflower seeds	Millet is easy to acquire in
Small Birds	Millet (sorghum and sunflower seeds are too large)	bulk on Amazon.com, as well as at local pet stores, and can be fed in large quantities. Note, however, that it doesn't provide a nutritionally complete diet.
Doves, Finches, Pigeons, Sparrows	Can have dog food (see above list)	

FOR ALL BIRDS, AVOID THE FOLLOWING: apple and pear seeds; all dairy – small amount of cottage cheese is okay; all fruit pits; avocado; mushrooms; peanuts

GECKOS

Most varieties are insectivores and prefer a diet of the following offered every two to four days:

- Crickets and grasshoppers
- Earthworms, mealworms, silk worms, super worms, or waxworms
- Fruit flies
- Moths

- Roaches
- Calcium and Vitamin D supplementation (e.g., Zoo Med – Repti Calcium with D3)

GERBILS & HAMSTERS

- Fruits and vegetables
- Matzah
- Millet
- Puffed rice

- Pure alfalfa pellets or hay
- Pure timothy or other pure grass hay
- Raw sunflower and pumpkin seeds
- Treats

GUINEA PIGS

- Higgins Vita Garden Grain Free Guinea Pig Pellets
- Need Vitamin C supplementation (e.g., Oasis – Vita-Drops Pure Vitamin C for Guinea pigs).
- Vegetables high in Vitamin C (e.g., broccoli, brussels sprouts, cabbage, cauliflower, green and red peppers, spinach, sweet potatoes, turnip
- greens and other leafy greens)
- Unlimited amounts of pure timothy hay (or other pure grass hay, such as orchard grass, oat or meadow hay), leafy greens, herbs, carrot tops and chopped vegetables
- NEVER feed white potatoes to guinea pigs

PRODUCT

KASHERING GUIDELINES

QUICK REFERENCE LISTS & CHARTS

MEDICINE LIST

PERSONAL CARE LIST

KASHERING & SEDER GUIDE

ADDENDA: CHOMETZ LISTS

RABBITS

- Higgins Vita Garden Grain Free Rabbit Pellets (Junior or Adult)
- Unlimited amounts of pure timothy hay (or other pure grass hay, such as orchard grass, oat or meadow hay), leafy greens, herbs, carrot tops and chopped vegetables

PRODUCT DIRECTORY

ADVICE REGARDING WEANING PETS BEFORE PESACH

Mixes sold in stores often contain chometz. It is advisable for pet owners to slowly wean their pets off their regular chometz pet food diet.

This is accomplished by mixing regular and Pesach food starting between one and two weeks prior to Pesach, before switching completely to Pesach food. The ratio of regular and Pesach food should be changed gradually to get the animal used to the new diet. Check with your veterinarian before changing your pet's diet.

KASHERING GUIDELINES

PET STORES IN BALTIMORE METROPOLITAN AREA WHERE CHOMETZ PET FOOD MAY BE PURCHASED AFTER PESACH

- Petco
- Petsmart

QUICK REFERENCE LISTS & CHARTS

MEDICINE

PERSONAL CARE LIST

KASHERING & SEDER GUIDE

ADDENDA: CHOMETZ LISTS

FAQS REGARDING PETS ON PESACH

Rabbi Zvi Goldberg, STAR-K Kashrus Administrator

Q. Are "grain-free" pet foods acceptable?

A. There are many "grain-free" dog and cat foods on the market. While we still recommend checking the ingredient panel on those foods, they are a good place to start your search for an appropriate food.

PRODUCT

Q. Is it necessary to buy a new food bowl for your pet for Pesach?

A. No. However, the bowl used year-round should be thoroughly cleaned before Pesach.

KASHERING GUIDELINES

Q. If I am going away for Pesach, what should I do with my fish?

A. Vacation blocks often contain chometz. One can purchase a block without chometz or use an automatic fish feeder and fill it with non-chometz food.

QUICK REFERENCE LISTS & CHARTS

Q. During a Pesach visit to the 200, may one purchase the animal feed?

A. No. This feed is often chometz and should not be purchased or fed to the animals during Pesach.

MEDICINE LIST

Q. Must pet food with chometz be put away and sold before Pesach?

A. Yes.

PERSONAL CARE LIST

Q. Can kitniyos, such as rice and beans, be fed to animals on Pesach?

A. Yes.

KASHERING & SEDER GUIDE

Q. What are some common chometz ingredients in pet food?

A. Wheat (cracked, flour, germ, gluten, ground, groats, middlings, starch), barley (cracked, flour), oats (flour, groats, hulled), pasta, rye, and brewer's dried yeast. Any questionable ingredient should be reviewed by a competent rabbinic authority.

> ADDENDA: CHOMETZ LISTS

Q. What are some common ingredients which may be kitniyos but are permitted in pet food?

A. Beans, buckwheat, brewer's rice, corn, grain sorghum (milo), millet, peanuts, peas, rice, sesame, soybeans, soy flour, and sunflower.

INDEX

Q. Is pet food "with gravy" permitted?

A. Most often, gravy contains chometz. Read the ingredient panel carefully.

Q. Are the vitamins or minerals in pet food chometz?

A. They may be chometz, but are batel (nullified) due to the small amount added.

TEVILAS KEILIM GUIDELINES AND CHART

Rabbi Mordechai Frankel, Director, The Institute of Halacha at the STAR-K

For more information, see "The Mitzvah of Tevilas Keilim" at star-k.org/passover.

PRODUCT DIRECTORY Utensil to be immersed must be completely clean and free of dirt, dust, rust, stickers, labels or glue. (Practical Tip: WD-40 is very effective in removing adhesive.)

KASHERING

- One wets his hands in the mikvah water, holds the vessel in the wet hand and says, "Baruch...asher kideshanu b'mitzvosav v'tzivanu al tevilas keili" (keilim for multiple utensils) and immerses the vessel(s).
- If one forgot to recite the *bracha*, the immersion is valid.
- The water of the mikvah must touch the entire vessel, both inside and out.
- The entire vessel must be under water at one time, but it does not have to be submerged for any prolonged period of time.
- If a vessel will be ruined if placed in a mikvah, a rabbinic authority should be consulted.
- It is advisable that after toveling an electric appliance that requires tevila, the appliance be thoroughly dried out for at least 48 hours before use (earlier use increases the chances of ruining the appliance).
- If a basket or net is used to hold small utensils, the basket should be immersed in the water, the utensils placed in the basket, and the basket swirled under the water so that the water will touch all areas of the utensils.
- The cover can be immersed separately if it is removable.
- A pocket knife should be immersed in its open position so that the water will touch all areas of the blade.
- Thermos bottle liners do not need to be removed before immersion.
- A narrow necked bottle should be immersed with the neck facing upwards, so that the inner surface of the bottle will fill completely with mikvah water.
- Care must be taken that no air is trapped in the submerged vessels.
- Anyone may tovel keilim, including a small child or non-Jew; however, a Jewish adult must be present to verify that the tevila took place. A bracha may be recited only if a Jew performs the immersion. Therefore, if many utensils are to be immersed with the help of a child or non-Jew, the owner should first immerse a few vessels with a bracha and then let the child or non-Jew take over.
- Utensils require tevila with a bracha when they come into direct contact with food during preparation or mealtime and are made from metal (e.g., aluminum, brass, copper, gold, iron, lead, silver, silverplated, and tin) or glass (including Pyrex, Duralex, and Corelle).

GUIDELINES

QUICK REFERENCE LISTS & CHARTS

MEDICINE LIST

PERSONAL CARE LIST

KASHERING F SEDER GUIDE

ADDFNDA: CHOMET7 LISTS

TEVILAS KEILIM CHART

Aluminum Pan, non-disposable Apple Corer (metal) Baking/Cookie sheet Barbeque Grill Bech No tevila Blender/Mixer Glass or metal bowl, metal blades and other attachments require tevila with a bracha. If bottle was bought filled with food an subsequently or glass) Plate needs tevila with a bracha; cake plate cover does not require tevila with a bracha. If bought filled with food and subsequently or glass) Can (metal or glass) Can Opener No tevila Tevila with a bracha. If bought filled with food and subsequently emptied by a Jew, it does not require tevila. Tevila with a bracha. If bought filled with food and subsequently or glass) Can (metal or glass) Can Opener No tevila Cheese Slicer (metal) Tevila with a bracha Tevila without a bracha Tevila with a bracha Tevila without a bracha Tevila with a bracha Tevila with a bracha Tevila with a bracha Tevila without a bracha Tevila with a bracha Tevila without a bracha Tevila without a bracha Tevila without a bracha Tevila without a bracha	UTENSIL	TEVILA
Apple Corer (metal) Baking/Cookie sheet Barbeque Grill Blech No tevila Glass or metal bowl, metal blades and other attachments require tevila with a bracha. Handhel immersion blender requires tevila with a bracha. If bottle was bought filled with food an subsequently emptied by a Jew, it does not require tevila. Brush (grill, egg yolk, poastry) Cake Plate (metal or glass) Can Opener No tevila Cast Iron Pot Tevila with a bracha Ceramic Knife Tevila with a bracha Challah Board Metal board or glass top on wooden board requires tevila with bracha. Wood board with a plastic top does not require tevila. Cheese Slicer (metal) China (glazed) Tevila with a bracha Coffee Grinder No tevila Coffee Grinder Does not require tevila if it will break if toveled, otherwise require tevila with a bracha. Cookie Cutter No tevila (if only used with food that is not edible).6 Cookie Sheet (metal) Cooling Rack (metal) Cooling With a bracha Tevila without a bracha	•	Tevila without a bracha if intended to be used only once; tevila with a bracha if intended to be used more than once.1
Baking/Cookie sheet Racks require tevila with a bracha, other components do not require tevila. Blech No tevila Glass or metal bowl, metal blades and other attachments require tevil with a bracha; other components do not require tevila. Handhel immersion blender requires tevila with a bracha. Bottle (metal or glass) Brush (grill, egg yolk, pastry) Cake Plate (metal or glass) Plate needs tevila with a bracha; cake plate cover does not require tevila. Can (metal or glass) Can (metal or glass) Tevila with a bracha. If bought filled with food and subsequently emptied by a Jew, it does not require tevila. Can (metal or glass) Tevila with a bracha. If bought filled with food and subsequently emptied by a Jew does not require tevila. Can Opener No tevila Cast Iron Pot Tevila with a bracha Ceramic Knife Tevila without a bracha Challah Board Metal board or glass top on wooden board requires tevila with bracha. Wood board with a plastic top does not require tevila. Cheese Slicer (metal) China (glazed) Tevila without a bracha Coffee Grinder No tevila Coffee Grinder No tevila Coffee Grinder (betvila without a bracha) Coffee Grinder (betvila with a bracha) Cookie Cutter No tevila (if only used with food that is not edible).6 Cookie Sheet (metal) Cooling Rack (metal) Cooling Rack (metal) Tevila without a bracha		Tevila with a bracha ²
Sheet Barbeque Grill Racks require tevila with a bracha, other components do not require tevila. Blech No tevila Glass or metal bowl, metal blades and other attachments require tevila with a bracha; other components do not require tevila. Handhel immersion blender requires tevila with a bracha. Bottle (metal or glass) Brush (grill, egg yolk, pastry) Cake Plate (metal or glass) Plate needs tevila with a bracha; cake plate cover does not require tevila. Can (metal or glass) Can (metal or glass) Can Opener No tevila Cast Iron Pot Tevila with a bracha Ceramic Knife Tevila with a bracha Challah Board Metal board or glass top on wooden board requires tevila with bracha. Wood board with a plastic top does not require tevila. China (glazed) Tevila with a bracha Coffee Grinder No tevila Coffee Grinder No tevila Cookie Cutter No tevila (if only used with food that is not edible).6 Cookie Sheet (metal) Tevila with a bracha Tevila with a bracha Tevila with a bracha Cooling Rack (metal) Tevila without a bracha Tevila with a bracha Tevila with a bracha Tevila with a bracha Cooling Rack (metal) Tevila without a bracha	Apple Corer (metal)	Tevila with a bracha
Blender/Mixer Glass or metal bowl, metal blades and other attachments require tevila with a bracha; other components do not require tevila. Handhel immersion blender requires tevila with a bracha. Handhel immersion blender requires tevila with a bracha. Bottle (metal or glass) Brush (grill, egg yolk, pastry) Cake Plate (metal or glass) Plate needs tevila with a bracha; cake plate cover does not require tevila. Can (metal or glass) Tevila with a bracha. If bought filled with food and subsequently emptied by a Jew does not require tevila. Can Opener No tevila Can Opener No tevila Cast Iron Pot Tevila with a bracha Ceramic Knife Tevila with a bracha Challah Board Metal board or glass top on wooden board requires tevila with bracha. Wood board with a plastic top does not require tevila. Cheese Slicer (metal) China (glazed) Tevila without a bracha Coffee Grinder No tevila Coffee Grinder Oos not require tevila if it will break if toveled, otherwise require tevila with a bracha. Cookie Cutter No tevila with a bracha Cookie Cutter No tevila with a bracha Tevila with a bracha Cookie Sheet (metal) Tevila with a bracha Tevila with a bracha Tevila with a bracha Tevila with a bracha Cookie Sheet (metal) Tevila with a bracha Cookie Sheet (metal) Tevila with a bracha Tevila with a bracha Tevila with a bracha Tevila with a bracha		Tevila with a bracha
Blender/Mixer with a bracha; other components do not require tevila. Handhel immersion blender requires tevila with a bracha. Bottle (metal or glass) Brush (grill, egg yolk, pastry) Cake Plate (metal or glass) Plate needs tevila with a bracha; cake plate cover does not require tevila. Can (metal or glass) Can (metal or glass) Can (metal or glass) Can Opener No tevila Cast Iron Pot Tevila with a bracha Ceramic Knife Tevila with a bracha Challah Board Cheese Slicer (metal) China (glazed) China (glazed) Coffee Grinder No tevila Coffee Grinder No tevila Collander (metal) Cookie Cutter No tevila (if only used with food that is not edible).6 Cookie Sheet (metal) Cooling Rack (metal) Cooling Rack (metal) Cooling Rack (metal) Cevila without a bracha Tevila without a bracha Tevila without a bracha Tevila with a bracha	Barbeque Grill	Racks require tevila with a bracha, other components do not require tevila.
Blender/Mixer with a bracha; other components do not require tevila. Handhel immersion blender requires tevila with a bracha. Bottle (metal or glass) Brush (grill, egg yolk, pastry) Cake Plate (metal or glass) Can tevila with a bracha. If bought filled with food and subsequently emptied by a Jew, it does not require tevila. Tevila with a bracha; cake plate cover does not require tevila. Tevila with a bracha. If bought filled with food and subsequently emptied by a Jew does not require tevila. Can Opener No tevila Cast Iron Pot Tevila with a bracha Ceramic Knife Tevila without a bracha Challah Board Metal board or glass top on wooden board requires tevila with bracha. Wood board with a plastic top does not require tevila. Cheese Slicer (metal) China (glazed) Tevila without a bracha Coffee Grinder No tevila Coffee Grinder No tevila Coffeemaker (electric) Colander (metal) Tevila with a bracha Cookie Cutter No tevila (if only used with food that is not edible).6 Cookie Sheet (metal) Cooling Rack (metal) Tevila without a bracha Tevila without a bracha Tevila without a bracha	Blech	No tevila
glass) subsequently emptied by a Jew, it does not require tevila. Brush (grill, egg yolk, pastry) Cake Plate (metal or glass) Plate needs tevila with a bracha; cake plate cover does not require tevila. Can (metal or glass) Can Opener No tevila Cast Iron Pot Tevila with a bracha Ceramic Knife Tevila without a bracha Challah Board Metal board or glass top on wooden board requires tevila with bracha. Wood board with a plastic top does not require tevila. China (glazed) Tevila without a bracha Coffee Grinder No tevila Coffeemaker (electric) Colander (metal) Tevila with a bracha Cookie Cutter No tevila (if only used with food that is not edible). Tevila without a bracha Tevila with a bracha Cooking Rack (metal) Tevila without a bracha Tevila without a bracha Tevila with a bracha Tevila with a bracha Cooling Rack (metal) Tevila without a bracha Tevila without a bracha Tevila with a bracha	Blender/Mixer	Glass or metal bowl, metal blades and other attachments require <i>tevila</i> with a <i>bracha</i> ; other components do not require <i>tevila</i> . Handheld immersion blender requires <i>tevila</i> with a <i>bracha</i> .
Cake Plate (metal or glass) Plate needs tevila with a bracha; cake plate cover does not require tevila. Can (metal or glass) Can Opener No tevila Cest Iron Pot Tevila with a bracha Ceramic Knife Challah Board Challah Board Cheese Slicer (metal) China (glazed) Coffee Grinder Coffee Grinder Cookie Cutter Cookie Sheet (metal) Cookie Sheet (metal) Cooling Rack (metal) Plate needs tevila with a bracha; cake plate cover does not require tevila. Tevila with a bracha. If bought filled with food and subsequentle emptied by a Jew does not require tevila. Tevila with a bracha Tevila without a bracha Tevila with a plastic top does not require tevila. China (glazed) Tevila without a bracha Cooffee Grinder No tevila Cookie Sheet (metal) Tevila with a bracha	•	Tevila with a bracha. If bottle was bought filled with food and subsequently emptied by a Jew, it does not require tevila.
can (metal or glass) require tevila. Tevila with a bracha. If bought filled with food and subsequently emptied by a Jew does not require tevila. Can Opener No tevila Cast Iron Pot Tevila with a bracha Ceramic Knife Tevila without a bracha Metal board or glass top on wooden board requires tevila with bracha. Wood board with a plastic top does not require tevila. Cheese Slicer (metal) China (glazed) Tevila without a bracha Coffee Grinder No tevila Coffeemaker (electric) Colander (metal) Tevila with a bracha. Cookie Cutter No tevila (if only used with food that is not edible). Tevila with a bracha Cookie Sheet (metal) Tevila without a bracha Tevila with a bracha		No tevila
can Opener No tevila Cast Iron Pot Tevila with a bracha Ceramic Knife Tevila without a bracha Challah Board Metal board or glass top on wooden board requires tevila with bracha. Wood board with a plastic top does not require tevila. Cheese Slicer (metal) Tevila without a bracha Coffee Grinder No tevila Coffeemaker (electric) tevila with a bracha. Cookie Cutter No tevila (if only used with food that is not edible). Cooling Rack (metal) Tevila without a bracha Tevila with a bracha		Plate needs tevila with a bracha; cake plate cover does not require tevila.
Ceramic Knife Tevila with a bracha Challah Board Metal board or glass top on wooden board requires tevila with bracha. Wood board with a plastic top does not require tevila. Cheese Slicer (metal) Tevila with a bracha China (glazed) Tevila without a bracha Coffee Grinder No tevila Coffeemaker (electric) Tevila with a bracha. Cookie Cutter No tevila (if only used with food that is not edible). Tevila with a bracha	Can (metal or glass)	Tevila with a bracha. If bought filled with food and subsequently emptied by a Jew does not require tevila. ³
Challah Board Metal board or glass top on wooden board requires tevila with bracha. Wood board with a plastic top does not require tevila. Cheese Slicer (metal) Tevila with a bracha China (glazed) Tevila without a bracha ⁴ Coffee Grinder No tevila Coffeemaker (electric) tevila with a bracha. Colander (metal) Tevila with a bracha Cookie Cutter No tevila (if only used with food that is not edible). Cookie Sheet (metal) Tevila with a bracha Cooling Rack (metal) Tevila without a bracha Tevila without a bracha	Can Opener	No tevila
Challah Board Metal board or glass top on wooden board requires tevila with bracha. Wood board with a plastic top does not require tevila. Cheese Slicer (metal) Tevila with a bracha China (glazed) Tevila without a bracha ⁴ Coffee Grinder No tevila Coffeemaker (electric) Does not require tevila if it will break if toveled, otherwise require tevila with a bracha. ⁵ Colander (metal) Tevila with a bracha Cookie Cutter No tevila (if only used with food that is not edible). ⁶ Cookie Sheet (metal) Tevila with a bracha Cooling Rack (metal) Tevila without a bracha	Cast Iron Pot	Tevila with a bracha
Cheese Slicer (metal) China (glazed) Coffee Grinder Coffeemaker (electric) Colander (metal) Cookie Cutter Cookie Sheet (metal) Evila without a bracha bracha. Wood board with a plastic top does not require tevila. Tevila with a bracha Tevila without a bracha Does not require tevila if it will break if toveled, otherwise require tevila with a bracha. Tevila with a bracha Cookie Cutter No tevila (if only used with food that is not edible). Tevila with a bracha	Ceramic Knife	Tevila without a bracha
(metal) China (glazed) Tevila without a bracha Coffee Grinder No tevila Coffeemaker (electric) Colander (metal) Cookie Cutter Cookie Sheet (metal) Cooling Rack (metal) Tevila with a bracha	Challah Board	Metal board or glass top on wooden board requires <i>tevila</i> with a <i>bracha</i> . Wood board with a plastic top does not require <i>tevila</i> .
Coffee Grinder No tevila Does not require tevila if it will break if toveled, otherwise require tevila with a bracha. Colander (metal) Cookie Cutter No tevila (if only used with food that is not edible). Cookie Sheet (metal) Cooling Rack (metal) Tevila without a bracha Tevila without a bracha		Tevila with a bracha
Colander (metal) Cookie Cutter Cookie Sheet (metal) Cooling Rack (metal) Cooling Rack (metal) Does not require tevila if it will break if toveled, otherwise require tevila with a bracha. Tevila with a bracha Tevila with food that is not edible. Tevila with a bracha Tevila with a bracha Tevila without a bracha	China (glazed)	Tevila without a bracha4
(electric) tevila with a bracha.5 Colander (metal) Tevila with a bracha Cookie Cutter No tevila (if only used with food that is not edible).6 Cookie Sheet (metal) Tevila with a bracha Cooling Rack (metal) Tevila without a bracha	Coffee Grinder	No tevila
Cookie Cutter No tevila (if only used with food that is not edible).6 Cookie Sheet (metal) Tevila with a bracha Cooling Rack (metal) Tevila without a bracha		Does not require <i>tevila</i> if it will break if <i>toveled</i> , otherwise requires <i>tevila</i> with a <i>bracha</i> . ⁵
Cookie Sheet (metal) Cooling Rack (metal) Tevila with a bracha Tevila without a bracha	Colander (metal)	Tevila with a bracha
(metal) Cooling Rack (metal) Tevila with a bracha Tevila without a bracha	Cookie Cutter	No tevila (if only used with food that is not edible).6
(metal)		Tevila with a bracha
Corelle Plate Tevila with a bracha ⁷	_	Tevila without a bracha
	Corelle Plate	Tevila with a bracha ⁷

PRODUCT DIRECTORY KASHERING GUIDELINES QUICK REFERENCE LISTS & CHARTS MEDICINE LIST PERSONAL **CARE LIST** KASHERING & SEDER GUIDE ADDENDA: CHOMETZ LISTS INDEX

UTENSIL	TEVILA
Corkscrew	No tevila
Corningware	Tevila without a bracha
Corn Skewers (metal prongs)	Tevila with a bracha
Crock Pot	Metal or glass insert requires tevila with a bracha; ceramic inserequires tevila without a bracha; glass lid requires tevila with a brach
Cup/Mug	Tevila with a bracha if metal or glass; tevila without a bracha if glaze ceramic; no tevila if plastic.
Cupcake/Muffin Pan (metal)	Tevila with a bracha
Cutlery (metal) i.e., forks knives, spoons	Tevila with a bracha. Knife used for arts and crafts only does n require tevila.
Cutting Board (metal or glass)	Tevila with a bracha
Dentures	No tevila
Dishes	Tevila with a bracha if metal or glass, or tevila without a bracha glazed ceramic.
Dish Rack	No tevila
Egg Slicer (metal)	Tevila with a bracha
Flour Sifter	No tevila ⁶
Frying Pan (metal)	Tevila without a bracha if Teflon coated, with a bracha if uncoated
George Foreman Grill	Tevila without a bracha. ⁸ Does not require tevila if it will break toveled. ⁵
Glasses (metal or glass)	Tevila with a bracha
Grater (metal)	Tevila with a bracha
Grill	See Barbeque Grill
Hot Plate/Platta	No tevila
Ice Cream Scooper (metal)	Tevila with a bracha
Immersion Blender	Metal blades and other attachments require tevila with a bracha.
Immersion Heater	No tevila
Kettle (metal or glass)	Tevila with a bracha
Keurig Machine	Does not require <i>tevila</i> if it will break if <i>toveled</i> , otherwise require <i>tevila</i> with a <i>bracha</i> . ⁵
Kiddush Cup (metal)	Tevila with a bracha. Does not require tevila if manufactured in Isra but does require tevila if sold in Israel and manufactured elsewher

PRODUCT DIRECTORY

KASHERING GUIDELINES

REFERENCE LISTS & CHARTS

MEDICINE LIST

PERSONAL CARE LIST

KASHERING & SEDER GUIDE

ADDENDA: CHOMETZ

UTENSIL	TEVILA	
Ladle (metal)	Tevila with a bracha	
Measuring Spoon (metal)	Tevila without a bracha ⁹	
Meat Grinder (metal)	Attachments require <i>tevila</i> with a <i>bracha</i> (if only used for raw meat, <i>tevila</i> without a <i>bracha</i>). ⁶	
Meat Tenderizer (metal hammer)	No tevila ⁶	PRODUCT DIRECTORY
Meat Thermometer	No tevila	
Medicine Spoon (metal or glass)	Tevila without a bracha if used solely for medicine.	KASHERING GUIDELINES
Melon Baller (metal)	Tevila with a bracha	GOIDELINES
Microwave Turntable (glass)	Tevila without a bracha; tevila with a bracha if food is placed directly on the turntable.	QUICK REFERENCE
Oven Rack	No tevila. See Toaster Oven.	LISTS & CHARTS
Peppermill	Tevila without a bracha	
Peeler	Requires <i>tevila</i> with a <i>bracha</i> if blade is metal, even if the rest of the unit is plastic.	MEDICINE
Plastic Utensil	No tevila	LIST
Popcorn Maker (metal)	Tevila with a bracha. It does not require tevila if it will break if toveled. ⁵	
Pot (metal or glass)	Tevila with a bracha. If Teflon, enamel or plastic coated requires tevila without a bracha.	PERSONAL CARE LIST
Pot Cover (metal or glass)	Tevila with a bracha	
Pyrex Cookware	Tevila with a bracha ¹⁰	KASHERING
Roasting Pan (metal)	Tevila with a bracha	& SEDER GUIDE
Rolling Pin	No tevila	
Salt Shaker (metal or glass)	Tevila with a bracha. Metal cap on a plastic salt shaker requires tevila without a bracha.	ADDENDA: CHOMETZ
Sandwich Maker	Tevila without a bracha ⁸	LISTS
Scissors/Shears (poultry)	Tevila with a bracha if used for edible food. If only used for raw food, requires tevila without a bracha.	
Sieve (metal)	Tevila with a bracha	INDEX
Silicone Bakeware	No tevila	
Sink Rack	No tevila	
Skewer (metal)	Tevila with a bracha	
Spoon Rest	No tevila	

UTENSIL	TEVILA
Storage Container	Tevila without a bracha if container is not brought to the table at meals. 11
Sugar Bowl (metal or glass)	Tevila with a bracha
Teflon Coated Pan (metal)	Tevila without a bracha
Thermos	Thermos (metal or glass) with no insert requires tevila with a bracha. Casing of thermos which has an insert does not require tevila, and insert (metal or glass) requires tevila with a bracha.
Toaster	Tevila without a bracha
Toaster Oven	Rack and tray require <i>tevila</i> (with a <i>bracha</i> if food will directly touch the surface), other components do not.
Trivet	No tevila
Urn (metal)	Tevila with a bracha
Waffle Maker	Tevila without a bracha ⁸
Warming Tray	No tevila
Washing Cup (metal)	No tevila if used only for washing hands.
Wooden Cask	No tevila. Requires tevila without a bracha if it has metal straps.

PERSONAL CARE LIST

MEDICINE

PRODUCT

KASHERING GUIDELINES

QUICK REFERENCE LISTS & CHARTS

KASHERING & SEDER GUIDE

ADDENDA: CHOMETZ LISTS

רבו הדעות בדין טבילת כלי העשוי לשמוש חד פעמי, עי' בשו"ת אגרות משה יו"ד ח"ג סי' כג ושו"ת מנחת יצחק ח"ה סי' לב ושו"ת חלקת יעקב יו"ד סי' מו ושו"ת חשב האפוד ח"ג סי' ע ושו"ת שלחן הלוי פכ"ד אות לה וספר אשרי האיש יו"ד פ"ט אות ג ואות ד, ומש"כ בפנים הוא דעת מו"ר ר' היינעמאן שליט"א.

ואות ד, ומש"כ בפנים הוא דעת מו"ר ר' היינעמאן שליט"א. 2. ערוך השלחן יו"ד סי' קכ סעי' כג ושו"ת אג"מ יו"ד ח"ג סי' כב וספר אשרי האיש יו"ד פ"ט אות ה, וע"ע בזה באמת ליעקב על שו"ע יו"ד סי' קכ ובחלקת בנימין שם סעי' א ביאורים ד"ה 'מתכות' ובספר טבילת כלים פי"א הערה קיג.

^{3.} שו"ת אגרות משה יו"ד ח"ב סי" מ וסוף סי' קלז, אמנם עי' בטבילת כלים פ"ד הערה טו בשם הגרש"ז אויערבאך זצ"ל ושם הערה כ מהגר"ח קניבסקי זצ"ל בשם החזו"א ובשו"ת חלקת יעקב יו"ד סי' מב ושו"ת ציץ אליעזר ח"ח סי' כו וחלקת בנימין סי' קכ ס"ק צב 4. עי' בחי' רע"א יו"ד סי' קכ על הש"ך ס"ק ד וערוך השלחן שם סעי' כט, ועי' מש"כ באמת ליעקב סי' קכ הערה 25 לגבי כלי חרסינה של ימינו, ועי' בשו"ת שלחן הלוי להגר"י בעלסקי שליט"א פכ"ד סעי' לב הערה ה' תהליך עשיית הציפוי לכלי חרסינה בימינו, ופסק שם ש בימינו יש לטבול כלי חרסינה המצופה בגליזיר"ט בלי ברכה, וכן פסק מו"ר הר' היינעמאן שליט"א.

^{5.} מו"ר ר' היינעמאן שליט"א אמר שאם בודאי יתקלקל הכלי ע"י טבילה וא"א לטבלו ולהשתמש בו אח"כ, א"כ הרי הוא אנוס שא"א לקיים המצוה, וכיון שכל האיסור להשתמש בכלי מאכל בלי טבילה נובע מהחיוב דאורייתא לטבלו א"כ במקום שפטור מטבילה מחמת אונס שוב מותר להשתמש בכלי זה לכתחלה.

^{6.} עי בש"ך סי 'קכ ס"ק יא שכלי שמתקנים בו אוכל ועדיין צריך האוכל תיקון אחר חייב בטבילה בלא ברכה, ואם הכלי הזה א"א להשתמש בו למאכל אחר כמו הברולים שמתקנים בהם המצות א"צ טבילה כלל, אבל הט"ז שם ס"ק ז כתב שדינם כסכין של שחיטה שכתב הרמ"א שטוב לטובלו בלא ברכה, ו בביאור הגר"א שם ס"ק יד השיג על הש"ך. והפר"ח שם ס"ק יד פסק שהברזילים אינם צריכים טבילה (מטעם אחר של הש"ך, עיי"ש), והחכמת אדם כלל עג סעי' ט פסק כדעת הש"ך, ואמר מו"ר ר' היינעאמן שליט"א שיש לסמוך על דברי החכמת אדם. אמנם עי' בחלקת בנימין שם ס"ק לט ובספר טבילת כלים פ"א הערה ה מש"כ בזה.
7. שמעתי ממו"ר ר' היינעמאן שליט"א שדינו ככלי זכוכית.

^{8.} מפני שכלי זה מצופה בטפלון.

^{.*}עי' בספר טבילת כלים פי"א אות עז.

^{.10.} שו"ת יביע אומר ח"ו יו"ד סי' יב וספר אשרי האיש יו"ד פ"ט אות ט וספר טבילת כלים פרק יא הערה ל.

^{11.} עי בחי' רע"א סי' קכ על הרמ"א סעי' א מש"כ בזה, ועי' ביד אפרים שם בשם שו"ת בית יהודה יו"ד סי' גב והובא ג"כ בדרכי תשובה שם ס"ק ו, וע"ע בשו"ת ציץ אליעזר ח"ח סי' כו, וכן פסק מו"ר ר' היינעאמן שליט"א. אמנם עי' בספר טבילת כלים פי"א הערה יג ובחלקת בנימין סי' קכ ס"ק ד מש"כ בזה.

SELLING CHOMETZ GAMUR ("REAL CHOMETZ") BEFORE PESACH - GUIDELINES & CHART

Rabbi Dovid Heber, STAR-K Kashrus Administrator

Although *l'Halacha*, any chometz may be sold before Pesach, there are pious individuals who do not sell "real" chometz, but rather give it away, burn it, or eat it before Pesach. How does one define *chometz gamur*, "real" chometz? A food for which there is an *issur* of *bal yeira'eh u'bal yematzeh d'Oraysa* (there is a *Torah* prohibition of ownership on Pesach) is "real" chometz. This includes all items that are *chometz gamur*, real chometz (bread, cake, cookies, pretzels, pasta, etc.). It should be noted that people who do not sell real chometz may purchase real chometz after Pesach from a Jewish owned store that sold their chometz.

Ta'aroves chometz, food consisting of chometz ingredients, where the chiyuv biur (obligation to burn) is only m'drabanan (rabbinic), or at least according to some opinions only m'drabanan, is not chometz gamur. In addition, safek chometz medications (i.e., one is unable to determine whether it is chometz) and non-edible items, as well as products processed on chometz equipment, are not considered to be chometz gamur. These products are sold before Pesach even by individuals who are stringent not to sell chometz gamur. Many individuals who do not sell chometz gamur will sell alcoholic beverages before Pesach. Each family should follow their own custom.

The following chart offers guidelines as to which products are considered "real" chometz. 'Chometz Gamur' means it is 'real' chometz. Pious individuals customarily do not sell these products before Pesach. Rather, they either consume it, burn it, or give it away as a gift to a non-Jew before Pesach. 'Not Chometz Gamur' indicates the product is not "real" chometz. Even pious individuals will generally sell such products to a non-Jew before Pesach. (Where indicated, some products may remain in one's possession during Pesach, and a sale is not required.)

PRODUCT	STATUS
Barley (if pearled, raw and packaged)	Not Chometz Gamur
Beer	Chometz Gamur
Bread	Chometz Gamur
Cake	Chometz Gamur
Cake Mixes (dry)	Not Chometz Gamur
Cereal with primary ingredient of wheat, oats or barley	Chometz Gamur
Chometz content is more than a <i>kezayis</i> . A <i>kezayis</i> of chometz can be eaten in a time span of kedei <i>achilas pras</i> ² (e.g., box of Froot Loops cereal).	Chometz Gamur
Chometz content is more than a <i>kezayis</i> . A <i>kezayis</i> of chometz cannot be eaten <i>b'kedei achilas pras²</i> (e.g., box of Cap 'N Crunch cereal).	Chometz Gamur

PRODUCT

KASHERING GUIDELINES

QUICK REFERENCE LISTS & CHARTS

MEDICINE LIST

PERSONAL CARE LIST

KASHERING & SEDER GUIDE

ADDENDA: CHOMETZ LISTS

SELLING CHOMETZ GAMUR ("REAL CHOMETZ") BEFORE PESACH - GUIDELINES & CHART

PRODUCT	STATUS
Chometz content in entire package is less than a <i>kezayis</i> but is greater than 1/60 of the product (e.g., Corn Flakes cereal).	Not Chometz Gamur ⁸
Chometz content is less than 1/60 of the product	Not Chometz Gamur ⁴
Chometz Nokshe (e.g., chometz glue)	Not Chometz Gamur
Chometz products non-edible even for canine consumption (nifsal mei'achilas kelev)	Not Chometz Gamur³
Condiments containing vinegar (e.g., ketchup, mayonnaise, mustard, pickles)	Not Chometz Gamur
Cooked on chometz equipment (not during Pesach) but contains no chometz in the product	Not Chometz Gamur ⁵
Cookies	Chometz Gamur
Corn Flakes (even if contains malt flavor)	Not Chometz Gamur ⁸
Cosmetics	Not Chometz Gamur ⁴
Cream of Wheat	Chometz Gamur
Couscous	Chometz Gamur
Detergents	Not Chometz Gamur ⁴
Extracts	Not Chometz Gamur
Farfel	Chometz Gamur
Flour (includes oat, regular wheat, whole wheat, spelt and flour that contains malted barley)	Not Chometz Gamur ^e
Food Coloring	Not Chometz Gamur
Gefilte Fish (even if contains matzah meal & is not KFP as long as label does not state chometz content)	Not Chometz Gamur
Ketchup	Not Chometz Gamur
Kitniyos	Not Chometz Gamur
Licorice	Chometz Gamur
Malt extract	Chometz Gamur ⁹
Maltodextrin/ Maltose (in product and from unknown source)	Not Chometz Gamur
Matzah and Matzah Meal - not certified for Pesach (label does not state chometz)	Not Chometz Gamur
Mayonnaise	Not Chometz Gamur
Medicine (tablets & caplets) containing chometz	Not Chometz Gamur
Modified Food Starch (from unknown source)	Not Chometz Gamur
Mustard	Not Chometz Gamur
Oatmeal (Instant, Regular, Baby cereal)	Chometz Gamur
Oat Flour	Not Chometz Gamur

PRODUCT DIRECTORY

KASHERING **GUIDELINES**

QUICK REFERENCE LISTS & **CHARTS**

MEDICINE LIST

PERSONAL CARE LIST

KASHERING & SEDER GUIDE

ADDENDA: CHOMETZ

SELLING CHOMETZ GAMUR ("REAL CHOMETZ") BEFORE PESACH - GUIDELINES & CHART

PRODUCT	STATUS
Pasta	Chometz Gamur
Pet Food made from chometz (i.e., if there is more than a <i>kezayis</i> of wheat or barley in the package of pet food)	Chometz Gamur
Pickles	Not Chometz Gamur
Pretzels	Chometz Gamur
Rice Krispies (even if contains malt flavor)	Not Chometz Gamur ⁸
Rolled Oats	Chometz Gamur
Salad Dressing	Not Chometz Gamur
Soy Sauce (if contains wheat)	Chometz Gamur
Vanillin/Ethyl Vanillin	Not Chometz Gamur
Vinegar (from unknown source)	Not Chometz Gamur
Vitamin Tablets containing chometz	Not Chometz Gamur
Wheat Germ	Not Chometz Gamur
Wheat Gluten/Wheat Protein (unknown amount in product)	Chometz Gamur
Whiskey ⁷	Follow family custom ¹
Yeast (Baker's)/Yeast Extract	Not Chometz Gamur³
Yeast (Brewer's)	Chometz Gamur

- 1. Some individuals sell this chometz, others do not. One should follow his family custom.
- 2. Kedei achilas pras is the amount of time it takes to eat the volume of buttered bread equaling three to four eggs (approximately 2-4 minutes). For example, if one eats a bowl of Froot Loops cereal, he will eat a kezayis of chometz within 2-4 minutes. However, if one eats Cap'N Crunch cereal he will not eat a kezayis of chometz fast enough since the amount of chometz in Cap'N Crunch cereal is relatively minimal. Nonetheless, since there is a kezayis of chometz in the box, it is chometz gamur.
- 3. These products are not chometz. One may even retain possession on Pesach. Sale is not necessary (mutar behana'a b'Pesach). The product may not be eaten on Pesach.
- 4. These products are not chometz. One may even retain possession on Pesach. Sale is not necessary (mutar behana'a b'Pesach).
- 5. One may retain possession of these products on Pesach. Sale is not necessary. They may not be eaten on Pesach.
- 6. This applies to flour that is not an ingredient in a product (e.g., flour sold in bags). However, as an ingredient in a product it is usually *chometz gamur*.
- 7. This includes bourbon, rye, liquor, gin, scotch & whiskey (unless they are certified for Pesach or are known to be from non-chometz sources).
- 8. Consumer boxes of Corn Flakes contain less than a *kezayis* of malt extract. The same is true with other cereals that contain barley or malt extract and are therefore not *chometz gamur*. Industrial-sized boxes of Corn Flakes (e.g., for food service) and other cereals that contain malt extract likely contain more than a *kezayis* of malt extract and would therefore be considered *chometz gamur*.
- 9. Malt extract is *chometz gamur*. If malt extract is an ingredient in an otherwise non-chometz product, see footnote #8.

PRODUCT DIRECTORY

KASHERING GUIDELINES

QUICK REFERENCE LISTS & CHARTS

MEDICINE LIST

PERSONAL CARE LIST

KASHERING & SEDER GUIDE

ADDENDA: CHOMETZ LISTS

2025 KITNIYOS CHART

NOTE: Products bearing STAR-K P on the label DO NOT contain kitniyos or kitniyos shenishtanu (kitniyos that have been manufactured and transformed into a new product).

See also star-k.org/passover for "Understanding Kitniyos - What They Are, What They Aren't"

PRODUCT DIRECTORY

KASHERING GUIDELINES

QUICK REFERENCE LISTS & CHARTS

MEDICINE

PERSONAL CARE LIST

KASHERING & SEDER GUIDE

ADDENDA: CHOMETZ LISTS

Aniseeds ^{4,6}	Dextrose ⁷	Peanuts² & Peanut Oil	
Ascorbic Acid ¹	Emulsifiers ³	Peas	
Aspartame ¹	Fennel ^{4,6}	Poppy Seeds	
Beans (including green beans, edamame, etc.)	Fenugreek ^{2,6}	Rice ⁵ and Rice Vinegar	
Bean Sprouts	Flavors ⁷	Sesame Seeds	
BHA (in corn oil)	Glucose ⁷	Sodium Erythorbate ¹	
BHT (in corn oil)	Guar Gum³	Sodium Citrate ⁷	
Buckwheat (Kasha)	Hydrolyzed Vegetable Protein ⁷	Sorbitan ⁷	
Calcium Ascorbate ¹	Isolated Soy Protein	Sorbitol ⁷	
Canola Oil (Rapeseed)	Isomerized Syrup	Soybeans & Soybean Oil	
Caraway Seeds ²	Lecithin	Stabilizers ³	
Chickpeas	Lentils	Starch ⁷	
Citric Acid ⁷	Maltodextrin ⁷	String Beans	
Confectioners' Sugar ⁷	Millet	Sunflower Seeds	
Coriander ^{4,6}	MSG ⁷	Tofu	
Corn & Corn Oil	Mustard flour, prepared seeds	Vegetable Oil ³	
Cumin ^{4,6}	NutraSweet ¹	Vitamin C¹	

^{1.} Kitniyos Shenishtanu even with KFP symbol.

^{2.} Should be avoided on Pesach.

^{3.} Unless bearing a reliable Passover certification.

^{4.} Only acceptable when the certifying agency has documented that all chometz issues have been resolved. *Mishnah Berura* 453:13.

^{5.} Those people who eat rice on Pesach should confirm their rice is *Kosher l'Pesach* and free of problematic additives. For more information, see www.star-s.org.

^{6.} The bulbs, root, and greens of these items are not kitniyos; it is only the seeds that are an issue.

^{7.} This ingredient can be sourced from chometz, kitniyos, or Kosher l'Pesach sources. It may not be used on Pesach unless it has approved certification. Even with a valid certificate, it may be kitniyos shenishtanu.

COMMON PESACH FOODS AND THEIR BRACHOS

Rabbi Dovid Heber, STAR-K Kashrus Administrator

FOOD	BRACHA RISHONA	BRACHA ACHARONA		
Egg Matzah ⁵	Mezonos ⁵	Al Hamichya⁵	•	
Gefilte Fish (with or without matzah meal)	Shehakol	Borei Nefashos	PRODUCT DIRECTORY	
Grape Juice	Hagafen	Al Hagefen See footnotes #1 and #6		
Grape Juice mixed with water or other beverages	See Footnote #2	See Footnote #2	KASHERING GUIDELINES	
Kneidlach (matzah balls)	Mezonos	Al Hamichya		
Macaroons (from shredded coconut - still nikkar³)	He'eitz	Borei Nefashos		
Macaroons (from ground coconut or paste)	Shehakol	Borei Nefashos	QUICK REFERENCE	
Matzah (wheat, whole wheat, oat, spelt)	Hamotzi	Birchas Hamazon	LISTS & CHARTS	
Matzah Brei	See Footnote #4	See Footnote #4		
Matzah Cereal (from matzah meal)	Mezonos	Al Hamichya		
Matzah Kugel/Stuffing	Mezonos	Al Hamichya	MEDICINE	
Matzah Lasagna ⁷	Hamotzi	Birchas Hamazon	List	
Matzah Meal Cake	Mezonos ¹⁰	Al Hamichya		
Matzah Meal Rolls ⁸	Mezonos	Al Hamichya	PERSONAL CARE LIST	
Matzah Pizza ⁷	Hamotzi	Birchas Hamazon		
Nut Flour Cake (e.g., made from almond flour etc.)	Shehakol ¹¹	Borei Nefashos		
Potato Kugel (made from shredded potatoes - still nikkar³)	Ho'adama	Borei Nefashos	KASHERING & SEDER GUIDE ADDENDA: CHOMETZ	
Potato Kugel (from potatoes ground into a pudding-like substance so potatoes are no longer nikkar³)	Shehakol	Borei Nefashos		
Potato Starch Cake	Shehakol ¹¹	Borei Nefashos		
Quinoa (cooked) ⁹	Ho'adama	Borei Nefashos	LISTS	
Quinoa Flour Products (e.g., quinoa cake and cookies, quinoa pancakes)	Shehakol	Borei Nefashos		
Teiglach (matzah meal cooked in sweet syrup)	Mezonos	Al Hamichya	INDEX	
Wine	Hagafen	Al Hagefen See footnotes #1 and #6		

Footnotes to "Common Pesach Foods and Their Brachos" Chart

- 1. A bracha acharona is recited when drinking at least a revi'is (3.8 fl. oz.) within a 30 second span. If one drank more than 1.0 fl. oz. (kezayis according to some opinions) and less than 3.8 fl. oz. (and cannot drink more) even within a 30 second span, a bracha acharona is not recited. However, if one also requires an Al Hamichya or Al Ha'eitz at this time, one can also include Al Hagefen. See Mishnah Berurah [M.B.] 208:82.
- 2. This depends on the percentage of grape juice. If there is a majority (*rov*) of grape juice (51%), recite *Hagafen/Al Hagefen*. However, if the mixture is *rov* water (or *rov* of another beverage, such as apple juice) the *bracha* depends on various factors. See *Rama* 202:1, *M.B.* & *Biur Halacha*. Consult a *rav*.
- 3. Nikkar means it is still noticeable. Typically, shredded coconut or grated potatoes are considered *nikkar* and the original *bracha* is retained. However, if finely ground or processed the original form is no longer *nikkar* and the *bracha* is changed to *Shehakol*. See M.B. 208:37-38.
- 4. Matzah brei is typically made from matzah that was broken into pieces less than a kezayis. The fact that they are reformed into a kezayis is irrelevant. The halacha is as follows: If the pieces of matzah were boiled in water (or submerged into a kli rishon), or the matzah is no longer nikkar (e.g., fried in oil with eggs), one recites Mezonos/Al Hamichya. If, however, the matzah was not boiled but only pan fried with no oil or butter, and the matzah is still nikkar, one recites Hamotzi/Birchas Hamazon. See Shulchan Aruch Orach Chaim [S.A. O.C.] 168:10 & M.B.
- 5. Egg matzah and *matzah ashira* may not be eaten on Pesach according to Ashkenazic practice, except by the sick or elderly who cannot eat regular matzah and require egg matzah. Consult your *rav*. Please note: Even the sick and elderly cannot fulfill the obligation to eat matzah at the Seder with these types of *matzos*. As noted in the chart, in general, the *bracha rishona* is *Mezonos* and the *bracha acharona* is *Al Hamichya*. However, if one is *kovea seuda* on it (e.g., as part of a full meal) recite *Hamotzi* and *Birchas Hamazon*. See *Rama O.C.* 462:4.
- 6. The bracha acharona on wine and grape juice produced in Israel ends with the words "v'al pri gafna" (instead of "v'al pri hagafen"). See Birkei Yosef O.C. 208:58.
- 7. We assume the pieces of matzah are still *nikkar* as matzah, or at least one piece of matzah remained a *kezayis*. See S.A. O.C. 168:10 & M.B.
- 8. We assume that the matzah rolls are made from matzah meal that was put into a *kli rishon* of water, or the 'rolls' do not have the texture of bread (i.e., no *tzuras hapas*). See S.A. O.C. 168:10 & M.B.
- 9. Quinoa may need to be checked for possible insect infestation. See star-k.org.
- 10. If matzah meal cake is eaten for dessert at the end of a meal that began with matzah/ Hamotzi, no bracha is recited on the cake.
- 11. If potato starch cake (or any other *Shehakol* 'cake,' e.g., made from almond flour) is eaten for dessert at the end of a meal that began with matzah/*Hamotzi*, a *Shehakol* is recited.

PRODUCT DIRECTORY

KASHERING GUIDELINES

QUICK REFERENCE LISTS & CHARTS

MEDICINE LIST

PERSONAL CARE LIST

KASHERING & SEDER GUIDE

ADDENDA: CHOMETZ LISTS



STAR-K SHEIMOS GUIDELINES

The Torah forbids discarding objects with innate *kedusha* (holiness) into the trash or recycling bin. Objects which have *kedusha* must be placed in *sheimos*, which must be buried. Objects that acquire *kedusha* after being used for a mitzvah do not need to be placed in *sheimos* but do need to be disposed of with special care.

Is it Sheimos?

See the chart below to determine which objects need to be put into *sheimos* and which do not.

YES -

- · Any of the names of Hashem.
- · Sefer Torah or Sefer Torah cover
- Seforim, whether handwritten, printed, photocopied, or downloaded and printed (e.g., Chumashim, Siddurim, Machzorim, Gemara, bentchers etc.)
- Pages or fragment of a sefer that got detached, even if there is no writing or print on it
- Cover of a sefer or binding tape that became detached from a sefer
- Printed material primarily intended to quote or to explain Torah, even when containing non-Torah portions. This includes Mishna, Midrash, Gemara, Rishonim, Achronim, and any three consecutive words of a posuk from Tanach that have been written in one line, with the intention of quoting Torah (as opposed to a melitza, an incidental use of a common expression, which is not sheimos)
- Homework and test papers in limudei kodesh subjects when containing any of the above
- Material written or printed in English or any other language if they conform with the above
- Halachic and other Torah material (such as this poster)
- · Tefillin or tefillin bag
- · Mezuzah or mezuzah cover
- Invitations from organizations or individuals that contain parts of pesukim, written with the intention of quoting Torah (as opposed to a melitza, which are often included in wedding invitations)

NO

Items that should be double-wrapped (kli besoch kli) when placed into the trash (can be single-wrapped if placing in a recycling bin)

- Jewish books, newspapers, etc. which primarily contain non-Torah information.
 (Pages that contain Torah may be removed and placed into sheimos if the other side also contains Torah or is blank.)
- Missionary material that contain pesukim Items that should be single-wrapped before placing into the trash
- Talis, talis bag, tzitzis (Ideally, strings of a talis or tzitzis should be removed and placed in sheimos.)
- · S'chach, esrogim, lulavim, hadasim, aravos
- · Tapes and CDs containing divrei Torah
- Gartel

Items that can be placed directly in the garbage/recycling bin

- Plastic case used to protect a talis or tefillin bag
- Hebrew letters ד"סם (B'siyata D'Shmaya)
- Hebrew letters ה"ז (Im Yirtzeh Hashem), מבעז"ה (Baruch Hashem), and ה"ב (Be'ezras Hashem). It is considered an act of piety to tear off those letters and put them into sheimos.
- · Yarmulka
- · Bookmark used in a sefer
- Hebrew language books, newspapers, etc. that are completely secular

PRODUCT DIRECTORY

KASHERING GUIDELINES

QUICK REFERENCE LISTS & CHARTS

MEDICINE LIST

PERSONAL CARE LIST

KASHERING & SEDER GUIDE

> ADDENDA: CHOMETZ

> > INDEX

STAR-K.ORG

2025 BALTIMORE POST-PESACH STORE INFO

The information below is the most current available as of the time we went to print. Check star-k.org/passover after Pesach for updates.

CHOMETZ MAY BE PURCHASED AT ALL STAR-K AND STAR-D ESTABLISHMENTS IMMEDIATELY AFTER PESACH.

Chometz may be purchased immediately after Pesach at the following stores located in the Baltimore Metropolitan Area

When noted, chometz may be purchased only at the specified addresses.

Consumers in other communities should check with their local Vaad Hakashrus for regional store information.

7-11 Rite-Aid 6401 Reisterstown Rd (at Fords Ln) Royal Farms 1801 Reisterstown Rd (at Hooks Ln) 1 Greenwood PI (at Old Court Rd) Safeway 620 Reisterstown Rd (near Slade/Milford Mill) Sam's Club A to Z Savings 6307 Reisterstown Road Save-A-Lot Accents Liquor Store Savings Center Aldi 4003 Seven Mile Lane BJ's Seven Mile Market Costco Shoprite (the following MD store) -37 Aylesbury Rd, Timonium **CVS** Trader Joe's Dugan's Liquor Village Wine & Liquors (Colonial) *Dunkin' 7002-A Reisterstown Rd. (near Fallstaff Rd.) Walareens Food Lion Walmart Giant - except frozen foods Wegmans Kosher Bite Liquor Store Whole Foods Market Mayen Wine Loft Petco Petsmart

PRODUCT

KASHERING GUIDELINES

QUICK REFERENCE LISTS & CHARTS

> MEDICINE LIST

PERSONAL CARE LIST

KASHERING & SEDER GUIDE

ADDENDA: CHOMETZ LISTS

INDEX

For updated information regarding stores where chometz may be purchased, please see **star-k.org/passover**.

*Only this location of Dunkin' is certified STAR-D. Please note that it is permissible to purchase products at this Dunkin' store on Motzei Pesach, April 20, **ONLY AFTER 9:40 p.m.** (This time meets the requirement of בכרי שינשו.)

2025 WHEN CHOMETZ MAY BE PURCHASED AFTER PESACH FROM STORES/DISTRIBUTORS THAT DO NOT SELL THEIR CHOMETZ

PRODUCT DIRECTORY

KASHERING GUIDELINES

QUICK REFERENCE LISTS & CHARTS

MEDICINE LIST

PERSONAL CARE LIST

KASHERING & SEDER GUIDE

ADDENDA: CHOMETZ LISTS

INDEX

MAJOR JEWISH OWNED SUPERMARKETS THAT DO NOT SELL THEIR CHOMETZ

Monday, May 5, 2025 (2 weeks after Pesach)

SUPERMARKETS THAT PURCHASE FROM JEWISH OWNED DISTRIBUTORS THAT DO NOT SELL THEIR CHOMETZ

Monday, May 19, 2025 (4 weeks after Pesach)

JEWISH OWNED LIQUOR STORES THAT DO NOT SELL THEIR CHOMETZ

Wednesday, June 4, 2025 (after Shavuos)

CHOMETZ SHE'AVAR ALAV HAPESACH PRODUCT LIST

ITEMS OWNED BY A JEW ON PESACH THAT ARE FORBIDDEN AFTER PESACH

Rabbi Dovid Heber, STAR-K Kashrus Administrator

PRODUCT DIRECTORY

KASHERING GUIDELINES

QUICK REFERENCE LISTS & CHARTS

MEDICINE LIST

PERSONAL CARE LIST

KASHERING & SEDER GUIDE

ADDENDA: CHOMETZ LISTS

INDEX

The following are guidelines for *chometz she'avar alav haPesach* - the prohibition of consuming or deriving benefit from chometz that was owned by a Jew during Pesach. "**Prohibited**" items are subject to the *halachos* of *chometz she'avar alav haPesach* and may not be purchased from a Jewish-owned store whose owner did not properly sell his chometz before Pesach. "Allowed" items are not subject to the *halachos* of *chometz she'avar alav haPesach* and may be purchased at any store after Pesach.

PRODUCT	POST-PESACH STATUS IF OWNED BY A JEW DURING PESACH
Barley (if pearled, raw and packaged)	Allowed
Beer	Prohibited
Bran (Wheat, Oat)	Prohibited
Bread	Prohibited
Cake	Prohibited
Cake Mixes	Allowed
Cereal with primary ingredient of wheat, oats or barley	Prohibited
Chometz content is more than a kezayis.	Prohibited
Chometz content in entire package is less than a kezayis but is greater than 1/60 of the cooked product (e.g., Corn Flakes cereal)	Prohibited
Chometz content in entire package is less than a kezayis but is greater than 1/60 of the uncooked product	Allowed
Chometz content is less than 1/60 of the product	Allowed
Chometz Nokshe (e.g., chometz glue)	Prohibited
Chometz products non-edible even for canine consumption	Allowed
Condiments containing vinegar (ketchup, mayonnaise, mustard, pickles)	Allowed
Corn Flakes (brands that contain malt flavor – e.g., Kellogg's)	Prohibited
Cookies	Prohibited

^{1.} This applies to flour that is not an ingredient in a product (e.g., flour sold in bags). However, as an ingredient in a product it is usually *chometz gamur*. Note: Oat Flour is prohibited.

PRODUCT	POST-PESACH STATUS IF OWNED BY A JEW DURING PESACH		
Cosmetics	Allowed		
Couscous	Prohibited		
Detergents	Allowed	PRODUCT	
Extracts	Allowed	DIRECTORY	
Flour (wheat or whole wheat - with or without malted barley)	Allowed ¹		
Food coloring	Allowed	KASHERING	
Gefilte fish (that contains chometz or non-KFP matzah meal)	Prohibited	GUIDELINES	
Ketchup	Allowed		
Kitniyos	Allowed	QUICK REFERENCE	
Licorice	Prohibited	LISTS & CHARTS	
Malt extract in product (e.g., Rice Krispies, Corn Flakes)	Prohibited		
Maltodextrin (from unknown source)	Allowed		
Maltose (in product)	Prohibited	MEDICINE LIST	
Matzah and matzah meal (not certified for Pesach)	Prohibited		
Mayonnaise	Allowed		
Medicine (tablets and caplets) containing chometz	Allowed	PERSONAL	
Modified food starch (from unknown source)	Allowed	CARE LIST	
Mustard	Allowed		
Oat Flour	Prohibited	VACUEDING.	
Oatmeal (instant, regular, baby cereal)	Prohibited	KASHERING & SEDER GUIDE	
Pasta	Prohibited	33.22	
Pickles	Allowed		
Pretzels	Prohibited	ADDENDA:	
Processed on chometz equipment with no chometz content in product (if it was not known to have been processed on Pesach)	Allowed	CHOMETZ LISTS	
Rice Krispies (brands that contain malt flavor - e.g., Kellogg's)	Prohibited	INDEX	
Rolled oats	Prohibited	INDEX	
Salad Dressing	Allowed		
Slurpees	Allowed		

Soy Sauce (containing wheat)

Prohibited

PRODUCT	POST-PESACH STATUS IF OWNED BY A JEW DURING PESACH
Vanillin and Ethyl Vanillin	Allowed
Vinegar (from unknown sources)	Allowed
Vitamin tablets containing chometz	Allowed
Wheat germ	Prohibited
Wheat gluten or wheat protein (unknown amount in product)	Prohibited
Whiskey ²	Prohibited
Yeast (Baker's)	Allowed
Yeast (Brewer's)	Prohibited
Yeast extract	Allowed

2. This includes bourbon, rye, liquor, gin, scotch, and whiskey (unless they are certified for Pesach or are known to be from non-chometz sources).

PRODUCT	
DIRECTORY	

KASHERING GUIDELINES

QUICK REFERENCE LISTS & CHARTS

MEDICINE LIST

PERSONAL CARE LIST

KASHERING & SEDER GUIDE

ADDENDA: CHOMETZ

STAR-K CERTIFIED APPLIANCE COMPANIES

For details regarding specific models and guidelines on how they may be used on Shabbos and Yom Tov, please visit our website, www.star-k.org, or call our office at 410.484.4110.

Amana Cooking Products	Landmark Refrigeration Products	Sub-Zero Refrigeration Products
Bosch Cooking Products Refrigeration Products	LG Cooking Products Refrigeration Products	Thermador Cooking Products Refrigeration Products
Dacor Cooking Products Refrigeration Products	LG Signature Refrigeration Products	True Manufacturing Refrigeration Products
Electrolux Cooking Products Refrigeration Products	LG Studio Cooking Products Refrigeration Products	U-Line Refrigeration Products
Fisher & Paykel Cooking Products	Liebherr Refrigeration Products	Viking Cooking Products Refrigeration Products
Frigidaire Cooking Products Refrigeration Products	Maytag Cooking Products	Vintec Refrigeration Products
Gaggenau Cooking Products Refrigeration Products	Midea Cooking Products	Whirlpool Cooking Products Refrigeration Products
Hestan Cooking Products	Mora Cooking Products	White- Westinghouse Refrigeration Products
Hisense Cooking Products	Perlick Refrigeration Products	Wolf Cooking Products
Ikea Cooking Products Refrigeration Products	Samsung Cooking Products Refrigeration Products	Zephyr Refrigeration Products
llve Cooking Products	Sapphire Refrigeration Products	Zline Refrigeration Products
JennAir Cooking Products Refrigeration Products	Signature Kitchen Suite Cooking Products Refrigeration Products	
KitchenAid Cooking Products Refrigeration Products	Smeg Cooking Products	

PRODUCT DIRECTORY

KASHERING GUIDELINES

QUICK REFERENCE LISTS & CHARTS

> MEDICINE LIST

PERSONAL CARE LIST

KASHERING & SEDER GUIDE

ADDENDA: CHOMETZ LISTS



Guide to Using Ovens on Shabbos

It is important to be aware that it is forbidden to cook on Shabbos, even if the oven is equipped with a STAR-K certified Sabbath Mode. STAR-K Sabbath Mode is designed only to provide a lechatchila method of keeping food warm on Shabbos.

PRODUCT

Before Shabbos – Turn on the oven and activate the STAR-K Sabbath Mode.

- All food must be put in the oven before Shabbos. The food should be fully cooked before Shabbos. Food cannot be put in the oven on Shabbos.
- The controls should be covered even though the oven is in Sabbath Mode.
- Ovens equipped with a Time Bake feature offer an ideal way to keep food warm using Sabbath Mode: before Shabbos, set the timer to turn the oven off for before you will want to remove the food. Doing this will turn off the heat at the set time without exiting Sabbath Mode. Once the oven is off, you may open and close the door as often as needed and leave food inside to stay warm.

NOTE: The oven cannot be turned on or off on Shabbos, even when in Sabbath Mode, and the oven temperature cannot be adjusted on Shabbos.

On Shabbos

- If the oven is deactivated, you may open and close the door as often as needed and leave food inside to stay warm.
- Any time the heating element is active, food may be removed on Shabbos only as follows:
 - The oven may be opened **one time** to remove the food.
 - The oven should not be closed until all the food has been removed.
 - Food should not be left in the open oven to keep it warm.
- Ovens with "New Sabbath Mode" may be opened and closed multiple times even when the heat is still on, provided no new food is placed in the oven.

NOTE: After a power outage, Sabbath Mode will resume upon regaining power, but most ovens will not reactivate the heating elements (so effectively the oven will be off). In this case, the oven may be opened at any time to remove food inside.

PERSONAL

Electric and Gas Cooktops

In general, cooktops operate separately from the oven and don't have Sabbath Mode. They function as normal even when the appliance is in Sabbath Mode. They may be used on Shabbos as follows:

- Electric and gas burners must be turned on before Shabbos.
- The setting of the flame/burner cannot be adjusted on Shabbos.
- All food must be placed on the flame before Shabbos and should be fully cooked before Shabbos. The flame should be covered by a blech and knobs should be covered.
- Some glass stovetops may shatter if they are covered. In such circumstances, it is sufficient to cover/remove the knobs or to cover the control panel.

ADDFNDA: CHOMET7 LISTS

Induction Cooktops

Induction cooktops cannot be used on Shabbos since removing the pot deactivates the element.

WARMING DRAWERS generally operate separately from the oven and don't have a Sabbath Mode, even if the oven is in Sabbath Mode. Some warming drawers turn off when opened and cannot be used on Shabbos under any circumstances.

If opening the drawer does not turn it off, and no lights or icons are activated by opening the drawer, it may be used as follows:

- Cooked food may be placed in the warming drawer before Shabbos begins. None may be placed in the drawer on Shabbos.
- The drawer may be opened once, at which time all the food should be removed, and the drawer should then be closed.

DIRECTORY

KASHERING GUIDELINES

QUICK REFERENCE LISTS & **CHARTS**

MEDICINE LIST

CARE LIST

KASHERING & SEDER GUIDE

COOKTOPS

INDEX

See star-k.org/appliances for more information about STAR-K certified appliances or background material about the information on this sheet. Contact us at appliances@star-k.org | 410-484-4110.



Guide to Using Ovens on Yom Tov

It is important to be aware that it is always forbidden to light a new flame or to extinguish an existing one on Yom Tov. It is also forbidden to adjust an existing flame for any non-Yom Tov purpose, even if the oven is equipped with a STAR-K certified Sabbath Mode. STAR-K Sabbath Mode is designed only to provide a lechatchila method of cooking on Yom Tov.

 $\label{eq:control_ent$

NOTE: The oven cannot be turned on or off on Yom Tov, even when in Sabbath Mode.

On Yom Tov

- Food may be placed in the oven on Yom Tov.
- The oven may be opened and closed at any time on Yom Tov.
- According to STAR-K Rabbinic Administrator Rabbi Moshe Heinemann, the temperature may be changed as needed for Yom Tov. The display will not indicate the change in temperature. (NOTE: Not all models have this functionality.)

NOTE: After a power outage, Sabbath Mode will resume upon regaining power, but most ovens will not reactivate the heating elements. One may not restart the elements. The oven may be opened to remove any food inside.

In general, cooktops don't have Sabbath Mode. They function as normal even when the appliance is in Sabbath Mode.

NOTE: Models with responsive lighting or LED display of the burner setting may not be adjusted at all on Yom Tov.

Gas Cooktops

- Gas burners should be lit before Yom Tov.
- · A burner that was not lit before Yom Tov may be lit from a pre-existing flame if it is possible to turn on the gas flow without activating the electronic igniter. One should determine if this is feasible for their cooktop before Yom Tov.
- A gas burner may be adjusted on Yom Tov as needed for food preparation.
- One may lower the flame on a gas burner on Yom Tov only for the food's benefit (i.e., to prevent food from burning).
- One may not turn off the flame completely.

NOTE: Double-ring burners with a Simmer Setting have separate burner flames in each ring that are adjusted by one control. One may not change the burner from cook to simmer, since this extinguishes the outer flame. Likewise, one may not change it from simmer to cook, because this ignites the outer flame.

Electric Cooktops – may be used on Yom Tov only in the following manner:

- The electric burners must be turned on before Yom Tov.
- The electric burners cannot be turned off during Yom Tov.
- Electric burners may be adjusted only as follows: the set temperature may be raised only when the element is on and lowered only when the element is off. The practicality of this greatly varies from model to model and should be determined before Yom Tov.

NOTE: Double-ring burners with a Simmer Setting have separate burner coils for each ring that are adjusted by one control. One may not change the burner from cook to simmer, since this extinguishes the outer coil. Likewise, one may not change it from simmer to cook, because this ignites the outer coil.

Induction Cooktops

Induction cooktops should not be used on Yom Tov since the presence/removal of the pot activates/ deactivates the element.

WARMING DRAWERS generally operate separately from the oven and don't have Sabbath Mode, even if the oven is in Sabbath Mode. Some warming drawers turn off when opened and cannot be used on Yom Tov under any circumstances.

If opening the drawer does not turn it off and no lights or icons are activated by opening it, the drawer may be used on Yom Tov in the same manner as the oven.

See star-k.org/appliances for more information about STAR-K certified appliances or background material about the information on this sheet. Contact us at appliances@star-k.org | 410-484-4110.

PRODUCT DIRECTORY

KASHERING GUIDELINES

QUICK REFERENCE LISTS & **CHARTS**

> MEDICINE LIST

PERSONAL **CARE LIST**

KASHERING & SEDER GUIDE

> ADDENDA: CHOMETZ LISTS

HALACHOS OF TAKING MEDICINE ON PESACH

Rabbi Dovid Heber, STAR-K Kashrus Administrator

PRODUCT DIRECTORY

KASHERING GUIDELINES

QUICK REFERENCE LISTS & CHARTS

MEDICINE LIST

PERSONAL CARE LIST

KASHERING & SEDER GUIDE

ADDENDA: CHOMETZ LISTS

INDEX

For many years, Rav Gershon Bess has prepared a Guide for Pesach Medications and Cosmetics which was published and distributed by Kollel Los Angeles. A partnership with STAR-K and the Kollel to make this information more widely available to the general public is still going strong after more than a quarter century. The Medications and Cosmetics Guide, available in Jewish bookstores nationwide, serves as an invaluable resource for kosher consumers seeking to purchase these items for Yom Tov.

Sefer Kovetz Halachos (Hilchos Pesach 12:4) states in the name of HaRav Shmuel Kamenetzky, shlit"a, that lechatchila one should take a medication approved for Pesach and mentions the availability and use of reliable Pesach lists and guides (see Hilchos Pesach, ibid., footnote 5).

The halachos pertaining to medication and cosmetic use on Pesach are based on the joint psak of Rabbi Moshe Heinemann, shlit a, and Rav Gershon Bess, shlit a.

THE MEDICINE LIST DOES NOT ADDRESS KITNIYOS OR YEAR-ROUND KASHRUS

Except where indicated, the Medicine List does not address the kosher status of the product, ONLY its chometz-free status. Therefore, products appearing on the list may be both non-kosher and chometz-free. Also note that this brief article does not address the many *halachos* concerning taking medication on Shabbos and Yom Tov.¹

The Medicine List primarily addresses the "chometz-free" status of a medication. Unless otherwise indicated, it does not address the *kitniyos* status of the product, since *kitniyos* is permissible for a *choleh* and/or is *batel b'rov* (see discussion of "Choleh She'ein Bo Sakana" below).

IMPORTANT GUIDELINES REGARDING MEDICATION USAGE ON PESACH

No one should refrain from taking any required medication, even if it contains chometz, without first consulting his physician and rav.

^{1.} For a full discussion regarding the laws of taking non-kosher medication during the year, as well as on Shabbos and Yom Tov, see *Kashrus Kurrents* article "A Kashrus Guide to Medications, Vitamins, and Nutritional Supplements," at www.star-k.org or call our office.

All medications for a heart condition, diabetes, abnormal blood pressure, stroke, kidney disease, lung disease, depression, epilepsy, the immune system (transplant anti-rejection), and cancer treatment (including precautionary) may be taken on Pesach.

Furthermore, prescription medication taken on a regular basis for **chronic conditions** should be changed only with the consultation of your physician. (If you cannot reach your physician, you should continue to take your regular prescription without change.) Some examples of such chronic conditions include: Any psychiatric condition, prostate condition, Crohn's disease, celiac disease, colitis, high cholesterol, Parkinson's disease, anemia, Multiple Sclerosis, thyroid condition, and asthma.

PRODUCT

KASHERING GUIDELINES

CATEGORIES OF CHOLIM

There are three main categories of cholim that we will address: choleh sheyeish bo sakana, choleh she'ein bo sakana, and mechush or bahree. Each has different halachos with respect to medications on Pesach.

(1) Choleh Sheyeish Bo Sakana: Someone whose life is/may be in danger

L'Halacha, such a choleh may take anything if a substitute is not readily available. If someone's life is in danger, or may be in danger, he must take any chometz medication unless an equally effective non-chometz medication is readily available. If an equally effective non-chometz medication is available, lechatchila it should be taken. If necessary, one may also take chometz medication to prevent a possible sakana. This is true regardless of the form of the medication (i.e., swallowable tablets & caplets / capsules / liquid & chewable tablets). Swallowable tablets or caplets are preferred if readily available. Individuals in a sakana situation should not switch medications and should continue with their regular prescriptions, whether or not they contain chometz, unless a doctor advises otherwise.

This category includes:

- Someone with an infection (except for those skin infections known to be non-life-threatening, e.g., acne) should take prescribed antibiotics. One should finish the course that is prescribed.
- An elderly person with the flu.
- Someone who has Covid-19 with moderate or severe symptoms of coronavirus and is either elderly, or has underlying medical conditions that cause an increased risk for severe illness from Covid-19 (e.g., diabetes, heart condition, etc.).
- A pregnant woman whose life is at risk (e.g., blood clotting disorder, toxemia) or who is in active labor or in danger of having a miscarriage.
- A woman who has given birth within the past seven days or who has

QUICK REFERENCE LISTS & CHARTS

MEDICINE LIST

PERSONAL CARE LIST

KASHERING & SEDER GUIDE

> ADDENDA: CHOMETZ LISTS

postpartum complications that are or may become life-threatening. This may apply for an extended period of time greater than seven days, depending upon her condition.

Unfortunately, there are individuals who inappropriately discontinue medication for life-threatening conditions during Pesach without consulting a physician, unless the medicine appears on an approved list. This Medicine List provides necessary information for consumers, ensuring that such mistakes are not made.

(2) Choleh She'ein Bo Sakana: Someone whose life is not in danger

Such a *choleh* may not consume chometz in a normal manner but *may* eat kitniyos. This includes anyone who is bedridden, noticeably not functioning up to par due to pain or illness, or has a fever which is not potentially life-threatening.

This category also includes:

- One who suffers from chronic debilitating arthritis pain.
- One who suffers from migraine headaches or mild depression.
- A pregnant woman suffering from non-life-threatening complications (e.g., lower back pain).
- A woman who has given birth between 7 and 30 days prior to Yom Tov without any known problems or sakana, or who is experiencing non-life-threatening postpartum complications. This may apply for an extended period of time after 30 days.
- Someone recovering from Covid-19 who is weak but no longer in a sakana state.
- A child under age six with any illness or discomfort.

L'Halacha, such a person may swallow any tablet, caplet or capsule that is manufactured with the intent for the consumer to swallow, regardless of whether or not it contains chometz (unless an equally effective non-chometz medicine is available).

A choleh she'ein bo sakana may consume kitniyos (Mishnah Berurah 453:7) even in a normal manner. Choleh she'ein bo sakana has the same definition in these cases as it does in Hilchos Shabbos, when taking medication on Shabbos would be permissible (i.e., "nafal l'mita" - ill enough to feel like he needs to go to bed). Therefore, medication in any form (i.e., liquid, powder, chewable tablet, swallowable tablet/capsule/caplet) may be taken by a choleh she'ein bo sakana if it appears on the approved Pesach Medicine List or if one can determine that it is chometz-free. This is true even if the product contains corn starch or other *kitniyos* ingredients. Similarly, non-chometz baby formula (e.g., Enfamil) and nutritional products (e.g., Ensure) which contain kitniyos are permissible for use by infants and the elderly since, with regard to this Halacha, such individuals are considered a choleh she'ein bo sakana.

PRODUCT DIRECTORY

KASHERING GUIDELINES

QUICK REFERENCE LISTS & **CHARTS**

MEDICINE LIST

PERSONAL. CARE LIST

KASHERING & SEDER GUIDE

ADDFNDA: CHOMETZ

KEILIM NOTE

Products that contain *kitniyos* should be prepared on disposable or non-chometz utensils. Also, one should purchase new baby bottles for Pesach. These *keilim* should not be used with *Kosher l'Pesach* products, and the work area for preparation and rinsing should not be in the Kosher *l'Pesach kitchen* (i.e., one should use a laundry room or bathroom sink).

Medicine taken by a *choleh she'ein bo sakana* often lists ingredients that may be derived from chometz. For example, sorbitol – a sweet calorie-free sugar alcohol derived from glucose found in medication, mouthwash, and toothpaste – is often derived from corn but could also come from wheat (e.g., sorbitol from Europe is often chometz-based). There is no way to know its source by reading the label. 'Gluten-free' does not necessarily mean chometz-free. For instance, a product with chometz-based sorbitol can still be labeled gluten-free as it no longer contains gluten but is still chometz.

Rav Bess' research confirms which products are chometz-free, something often impossible for a *rav* or *choleh* to ascertain on his own. (See the end of this article for additional details about the research process.)

(3) Mechush (slight discomfort) or Bahree (healthy) - A person who has a mechush or is considered bahree may consume only chometz-free and preferably kitniyos-free products.

This Medicine List provides chometz-free information (e.g., identifying which aspirin or ibuprofen brands are approved for Pesach) and often indicates when there is no *kitniyos*, as well.

One who is experiencing a slight discomfort (e.g., slight joint pain or runny nose), or who is in good health, may take only those products that are chometz-free and not considered *kitniyos*. As noted above, a medicine that is 'gluten-free' might not necessarily be 'chometz-free.'

If one must chew a tablet or take a liquid medication for minor discomfort, he may do so if it appears on the approved Medicine List or if someone knowledgeable in *kashrus* can ascertain this by reviewing the ingredients. The medicine should preferably be *kitniyos*-free. *Halachically*, it may be permissible to ingest a medication even if it contains *kitniyos* when the *kitniyos* are *batel brov*, since *shishim* is not required (see *Mishnah Berurah* 453:9).

Since one who has a *mechush* or is a *bahree* may not consume *kitniyos* in a normal fashion (i.e., chew a pleasant tasting *kitniyos* tablet or *kitniyos* liquid), he should ascertain that the medication is not only chometz-free but also *kitniyos*-free (or at least confirm that the *kitniyos* is *batel b'rov*).

Furthermore, in most cases information gathered for the Medicine List is not

PRODUCT

KASHERING GUIDELINES

QUICK REFERENCE LISTS & CHARTS

MEDICINE LIST

PERSONAL CARE LIST

KASHERING & SEDER GUIDE

ADDENDA: CHOMETZ LISTS

based on a mashgiach inspection of the facility but rather on information provided by the manufacturer. Although, l'Halacha, this information is reliable, nonetheless it is praiseworthy for one who has a mechush or is healthy to refrain from taking medicinal products kederech achila (eaten in a normal manner – e.g., pleasant tasting chewable tablets or liquid) unless these items are certified for Pesach. This Halacha generally also applies to vitamins taken to maintain good health.

PRODUCT DIRECTORY

Bal Yeira'eh u'Bal Yematzeh

One can assume there are no bal yeira'eh or bal yematzeh (owning chometz) issues regarding owning any medicine on the chometz-free list. The reason is because we rely upon information provided by the company. Furthermore, if a tablet (not on the approved Medicine List) contains chometz, it is unlikely that there is a kezayis of chometz in the entire container; therefore, there is no prohibition of ownership during Pesach. (See "Chometz She'avar Alav HaPesach Product List" and the "2025 Buying Chometz After Pesach Chart" at star-k.org/passover)

REFERENCE LISTS & **CHARTS**

QUICK

KASHERING

GUIDELINES

Compiling the Medicine List: How the Information Is Obtained and The Halachic Rationale

MEDICINE LIST

In order to compile the annual Medicine and Cosmetics lists, Rav Bess contacts the company and asks numerous questions. The information is updated anew every year and accepted only when submitted by the company in writing. Rav Moshe Feinstein, zt"l, was of the opinion that one may rely on written information provided by a company (Igros Moshe Y.D. I:55). Additionally, a medicine can be added to the list if it contains only ingredients that are definitively chometz-free.

PERSONAL. CARE LIST

> This system of review is implemented for this project only and would not be relied upon for products certified by STAR-K and other reliable hechsheirim. When a company is certified by STAR-K, detail-oriented reviews of ingredients, formulations and factories are conducted, and the halachic leniencies of compiling lists based on written responses are not relied upon. Nevertheless, with regard to approved medication, l'Halacha, one may rely upon this information. As indicated in Igros Moshe, we consider the information on the list to be accurate.

KASHERING & SEDER GUIDE

> Even if one suspects that a company provided inaccurate information (e.g., they could not adequately determine the type of alcohol in use), halachically, additional leniencies that one may rely upon often apply.

ADDFNDA: CHOMETZ

> A full discussion of these leniencies is beyond the scope of this article but include:

- The halachos that are applied to a choleh.
- The unpleasant taste of a medicine, which according to some opinions, makes its consumption shelo kederech achila.
- Swallowing a tablet made to be swallowed (vs. chewed) is shelo kederech achila.
- A halachic rov (majority) of chometz-free sources may also apply.

STAR-K Kosher Certification is grateful to both Rav Gershon Bess for all of his tireless research, and to Kollel Los Angeles, for providing this Medicine List to a diverse group of kosher consumers who have referred to this guide for decades for reliable Pesach information. This Pesach Guide has benefited many conscientious consumers who require medication and who wish to fulfill the "chumros d'Pesach". It has also assisted many rabbonim and kashrus professionals who must answer numerous shailos regarding Pesach, thus facilitating a chag kosher vesame'ach for Klal Yisroel.

PRODUCT

KASHERING GUIDELINES

QUICK REFERENCE LISTS & CHARTS

MEDICINE LIST

PERSONAL CARE LIST

KASHERING & SEDER GUIDE

ADDENDA: CHOMETZ LISTS

2025 MEDICINE LIST

Prepared by Rav Gershon Bess

PAGES 84-122

This information is available in book form at your local Jewish bookstore, and on the new STAR-K app, available on Google Play and the App Store.

You can also purchase it directly from Kollel Los Angeles. Their contact info is TEL: 323-933-7193 | FAX: 323-933-7493 | EMAIL: office@kollella.com

2025 MEDICINE LIST GUIDELINES

Prepared by Rav Gershon Bess

Disclaimer and Important Information

We have made every effort to obtain and provide accurate information. We cannot, however, accept responsibility for incorrect information provided to us. The reason a medicine does not appear on the list is either because we did not contact the company or the company did not respond. Please see page 78 for the Pesach Medication article by Rabbi Dovid Heber for important information regarding the halachos of taking medication on Pesach.

No one should refrain from taking any required medication, even if it contains chometz, without first consulting his physician and rav. All medications for various life-threatening and chronic conditions may be taken on Pesach. For guidelines and a list of conditions see page 79.

For a full discussion regarding the laws of taking non-kosher medication during the year, see Kashrus Kurrents article "A Kashrus Guide to Medications, Vitamins and Nutritional Supplements". This is available at www.star-k.org or call STAR-K at 410-484-4110.

For a quick-pick list of kosher and chometz-free medications, see page 48.

How to Use this Guide

The following list includes items that are both approved for Passover and those that are chometz. The chometz items are flagged with an asterisk and display in red.

This list is in alphabetical order by product name. The name of the manufacturer appears in parentheses following the product name.

A separate list, listing only medications, vitamins & supplements that may/do contain chometz can be found at the end of the book in Addendum I starting on page 176.

This listing is for Passover 5785/2025 only and cannot be relied upon in forthcoming years since there may be changes in product processing and suppliers.

The following pages contain an alphabetical listing of chometz-free medications, vitamins and dietary supplements along with the name of the manufacturer. Chometz free products on the list may be non-kosher. However, we have indicated "no animal" or "contains animal" when that information has been provided to us. When no mention of animal is made next to a product, the product may still be non-kosher. Kashrus information for OTC items can be found at www.star-k.org. We have indicated "Kitniyos" or "No Kitniyos" when the information has been provided to us and it is relevant. When no statement

PRODUCT DIRECTORY

KASHERING GUIDELINES

QUICK REFERENCE LISTS & **CHARTS**

MEDICINE LIST

PERSONAL CARE LIST

KASHERING & SEDER GUIDE

ADDFNDA: CHOMET7

regarding kitniyos has been made, the product may or may not contain kitniyos.

Note: Manufacturer names are important, since many medications have similar names but are not manufactured from the same source material. A cough elixir produced by one company may be permitted since it uses a synthetic alcohol, while the elixir from another company may be forbidden since it uses a chometz-based grain alcohol. We have contacted many companies, including generic manufacturers, and have included medications from the companies that responded to us. Products with identical names from generic companies, or products distributed outside the United States, may have different formulations, thus compromising their Passover status.

One may use only containers of Passover approved medicines or supplements whose contents have not come into contact with chometz. Consult your *rav* for specific details.

See the next section for information about using cosmetics and personal care products on Pesach.

PRODUCT

KASHERING GUIDELINES

QUICK REFERENCE LISTS & CHARTS



PERSONAL CARE LIST

KASHERING & SEDER GUIDE

> ADDENDA: CHOMETZ LISTS

HALACHOS OF USING COSMETICS AND PERSONAL CARE ITEMS ON PESACH

Rabbi Dovid Heber, STAR-K Kashrus Administrator

In addition to pharmaceutical companies, Rav Gershon Bess also contacts many cosmetic companies and bases the following chometz-free list on his research.

L'Halacha, all non-food items not fit for canine consumption (*nifsal mei'achilas kelev* i.e., something that one would not feed his dog) may be used on Pesach. This includes all cosmetics, soaps, ointments, and creams. Nonetheless, people have acted stringently with regard to these items.

BELOW ARE SEVERAL REASONS WHY PEOPLE ARE STRICT:

- 1. *Many products*, including shaving lotion and perfume, contain denatured alcohol which can be restored to regular alcohol (see *Igros Moshe* O.C. 3:62). According to some opinions, one should not use such products, if chometz-based (*Sefer Kovetz Halachos Pesach* Chapter 12, footnote 7 has a brief discussion regarding the different opinions). The list notes products which do not use chometz-based alcohols.
- 2. The Biur Halacha (326:10 B'shaar) writes in the name of the Gra that one should be strict and not use non-kosher soap all year (sicha k'shtiya). Although we are not accustomed to this stringency, many individuals have adopted this chumra during Pesach and do not permit the use of chometz items even if they are used externally.
- 3. Some are of the opinion that we do not say "nifsal" (food is unfit for canine consumption) applies to a chometz item that has a good fragrance even if it is a non-food item, since the purpose of having a good fragrance is still being fulfilled. According to this, deodorants, etc. that contain a chometz derivative could not be used on Pesach, even if it is inedible. See Maharam Shick, Orach Chaim 242.
- 4. *Lipstick* is often inadvertently ingested when eating food. If it contains chometz, it is *halachically* permissible to apply to the lips since the lipstick is unfit for canine consumption. Nevertheless, most women prefer not to consume even a trace of anything prohibited. The Pesach list provides chometz-free lipsticks.
- 5. Mouthwash and Toothpaste contain sorbitol and other ingredients which may be derived from chometz. Although, l'Halacha, these items are permissible to use since they are nifsal mei'achilas kelev, many prefer not to use them since they are taken orally (Sefer Kovetz Halachos Pesach 12:11). The Pesach list provides chometz-free brands of such products.
- 6. Historically, it has been the custom to follow stringent opinions regarding Hilchos Pesach. In addition, it seems to have been a prevalent custom to restrict the use of items which may contain chometz, even when they are clearly nifsal mei'achilas kelev. The Pesach list provides accurate information for those who wish to continue to follow the more strict opinion and prevailing custom when using such products.

PRODUCT

KASHERING GUIDELINES

QUICK REFERENCE LISTS & CHARTS

MEDICINE LIST

PERSONAL CARE LIST

KASHERING & SEDER GUIDE

> ADDENDA: CHOMETZ LISTS

^{1.} There are numerous *halachos* beyond the scope of this article regarding which personal care items and cosmetics may or may not be used on any Shabbos or Yom Tov. For a full discussion, see "The Kashrus, Shabbos, and Pesach Guide to Cosmetics" at star-k.org/passover or call STAR-K.

2025 PERSONAL CARE GUIDELINES

Prepared by Rav Gershon Bess

DISCLAIMER AND IMPORTANT INFORMATION FROM RAV BESS

We have made every effort to obtain and provide accurate information. We cannot, however, accept responsibility for incorrect information provided to us. The reason a product does not appear on the list is either because we did not contact the company or the company did not respond.

For a quick-pick list of chometz-free personal care products, see page 49.

How to Use this Guide

This listing is for Passover 5785/2025 only and cannot be relied upon in forthcoming years since there may be changes in product processing and suppliers.

This section contains a list of chometz-free cosmetics and personal care products (e.g., blush, deodorant, creams, toothpaste, etc.). It also includes items that may contain chometz. The chometz items are flagged with an asterisk and display in red.

One may use containers of Passover-approved products only when their contents have not come in contact with chometz. Please note that most cosmetics, creams, ointments, lotions, etc. may not be applied on Shabbos and Yom Tov. Consult your *rav* for specific details.

PRODUCT DIRECTORY

KASHERING GUIDELINES

QUICK REFERENCE LISTS & CHARTS

MEDICINE LIST

PERSONAL CARE LIST

KASHERING & SEDER GUIDE

ADDENDA: CHOMETZ LISTS

2025 PERSONAL CARE LIST

Prepared by Rav Gershon Bess

PAGES 124-143

This information is available in book form at your local Jewish bookstore, and on the new STAR-K app, available on Google Play and the App Store.

You can also purchase it directly from Kollel Los Angeles. Their contact info is TEL: 323-933-7193 | FAX: 323-933-7493 | EMAIL: office@kollella.com

2025 CHOMETZ-FREE PERSONAL CARE PRODUCTS & COSMETICS

The following products have been reviewed by STAR-K and have been determined to be chometz-free.

ES-GE COSMETICS

Baltimore, MD | 410.484.2254 | 410.299.5505

Blush - Baked, Crème, Liquid, Mineral, Mineral Matte, Blush Glows, Bronzer/Blush Duo, Molten Powder for Cheeks & Eyes

Eye Cosmetics - Automatic Long Lasting Eyeliner, Brow Highlighter, Brow Ink, Brow Pencil: Blonde, Brunette, Deep Brunette, Brow Set, Brow Tint with Fibers, Dual Action Makeup Remover, Eye Shadow: Bold Effects, Eye Lights, Frosted, Matte, Metallic, Super Silky, Felt Tip Liquid Liner, Gel Eyeliner Pencil: Regular, Indelible, Indelible Eyes Waterproof Automatic Eyeliner, Indelible Makeup Remover, Infinite Matte Eyeliner, Lash Primer, Liquid Liner 3, Mascara: Amplified, Lash Extension, Original, Sensitive, Oil Free Eye Makeup Remover, Precision Brow Pencil, Shadow Base, Ultimate Eyeliner Pencil

Facial Care - Advanced Microbiome Eye Cream, Brightening Day Protection, Cooling Stick, Daily Moisturize Protection, Exfoliating Enzyme Scrub, Hydrating Cream Extreme, Hydrating Lotion, Hydrating Spray, Hydrating Toner, Hydration X3 Cream, Lifting & Firming Face Primer, Peptide Cream, Peptide Lotion, Pore Perfecting Face Primer, Retexturecreme Face Primer, Retexturizing Face Primer, Radiance Priming Balm, Smoothing Eye Balm

Lip Products - Color Stick for Lips, Lip Plumping Gloss, Lipstick: Cream, Pearl, Satin, Lipsticks (LL Cream): Matte, Shimmer Matte, Liquid Lips, Luxury Lip Gloss, Luxury Matte Lipstick, Overnight Recovery Lip Treatment, Pearl Lipstick, Refine Line, Smoothing Lip Balm, Ultimate Lip Liner, Vitamin E Stick, Waterproof Gel Lip Liner

Makeup - Adjustable Coverage Concealer, Bronzing Powder: Baked, Mineral Sheer, Powdered, Crème Concealer Stick, Dual Active Powder Foundation, Dual Action Concealer, Finishing Powder: Baked, Matte, Foundation Stick, Full Coverage Concealer, High Performance Powder Blot + Set, Invisible Blotting Powder, Liquid Concealer, Luminous Foundation, Mineral Liquid Powder Foundation, Mineral Powder Foundation, Mineral Photo Touch Concealer, Mineral Sheer Bronzer, Mineral Sheer Tint, Perfect Cover Plus, Perfect Finish Corrector, Stick Illuminator

KASHERING

ADDFNDA:

CHOMETZ LISTS

GUIDE

PRODUCT DIRECTORY

KASHERING GUIDELINES

QUICK

LISTS &

REFERENCE

MEDICINE

PERSONAL

CARE LIST

LIST

SAPHYRE BY TOVA Lakewood, NJ | 443-608-9863 | tovabeauty.com

Eye Products - Slay Everyday Eyeliner

Facial Makeup - AirLight Foundation, Angel Glow Highlight Powder, Angel Glow Primer, Angel Glow Setting Spray, Slim-it Contour Powder, Smooth-it Pressed Powder, U Blush

Lip Products - GlossFinity Lipgloss

Skin Care - Clear Canvas Night Serum, Tinted Moisturizer

INDEX

PICNTELL Brooklyn, NY | 347 902 0336 | www.picntell.com

P1 Impression of Baccarat Rouge 540 - Perfume Oil \mid P4 Impression of Flowerbomb \mid U1 Impression of Le Labo - Santal 33

For a list of chometz-free products from the following companies go to star-k.org/listings/star-k or contact the STAR-K office.

AMWAY | MELALEUCA | SHAKLEE

144

2025 CHOMETZ-FREE PERSONAL CARE PRODUCTS & COSMETICS

The following products have been reviewed by STAR-K and have been determined to be chometz-free.

ADINAB

Baltimore, MD | 443.803.9234 | adinabsalon.com

Eye Products - Brow Ink, Brow Pencil: Blonde, Brunette, Deep Brunette, Brow Set, Cream Eyeshadow, Careline Bold Waterproof Mascara, Careline Everlast Semi Permanent Eyeliner, Careline Everlast SLL Eye pencil: Automatic, Regular, Careline Inkliner, Eyeliner Pencil, Eyeshadow Palette: Matte, Velvet, Mineral, Lights, Sweet Dreams, Velveteen, GA-DE Everlasting Intense Brown Eyeliner, GA-DE Highlash Mascara, GA-DE Intense Eyeliner, GA-DE Longevity Pure Black Waterproof Eyeliner, GA-DE Metallic Eyeliner, GA-DE Metallic Velveteen & Velveteen Eyeshadow, GA-DE Selfie Lash Stretch Mascara, Gel Eyeliner, Indelible Crème Eye Shadow, Indelible Eyes Waterproof Automatic Pencil, Liquid Liner 3, Liquid Metal Shadow, Luxe Crème Liner, Metallic Eyeliner, Peptide Eye Cream, Precision Brow Pencil, Ultimate Eyeliner, Shadow Base, XL XL Mascara

Facial Makeup - BB Cream, Baked Bronzing Powder, Baked Finishing Powder, Blush (Duo, Glow, Sheer Satin), Bronzers, Careline Bold BB Cream, Careline Staylong Foundation, Crème Blush, Conceal – Neutral Dark, Dual Activ Powder Foundation, Dual Action Makeup Remover, GA-DE Everglow Hydrating Illuminator, GA-DE Idyllic Concealer, GA-DE Velveteen Blush & Shimmer Duos, HD Finishing Powder, Indelible Makeup Remover, Liquid Concealer, Mineral Blush Matte, Mineral Liquid Powder Foundation - SPF 15, Mineral Powder Foundation, Mineral Sheer Tint, Molten Powders for Eyes and Cheeks, Perfect Finish Liquid Foundation, Pore Perfecting Face Primer

Lip Products - Careline Everlast Automatic Lip Pencil, Careline Everlast Lip Seal, Careline Everlast SLL Lip Liner, Color Stick Lipsticks, GA-DE Crystal Lights Lip Gloss, GA-DE Lip Liner: Everlasting, On Point, Hyaluronic Acid Lip Booster, Lip Oil, Lipstick LL Cream Matte, Lumi Shine, Luxury Lip Gloss, Rose Lip Balm, Rose Lip Mask, Satin Lipstick, Ultimate Lip Liner, Waterproof Gel Lip Liner

Skin Care - Brightening Day Protection, Careline Facial Scrub Brusher, Cleansing Milk, ClearSkin, Creamy Cleanser, Facial Wash: Oily/Problem Skin, Glow Mask, Hyaluronic Acid Boosting Serum, Hydrating Cleanser, Hydrating Cream Extreme, Hydrating X3 Cream, Hydrating X3 Serum Concentrate, Ideal Complex Revitalizing Eye Gel, Intensive Clarity Treatment, Micro Derm Cleanser

STATIC COSMETICS

Monsey, NY | 845-721-7332 | www.staticmakeup.com

Eye Makeup - BrowMaster Gel | BrowMaster Powder: Dark Brown, Medium Brown, Taupe | BrowMaster Pencil: Dark Brown, Medium Brown, Taupe | Eyeshadow Primer | Eyeshadows: Amethyst, Canary Gold, Champagne, Chocolate, | Coffee, Jasper, Midnight, Seashell, Summer Sky, Twilight | Forever Waterproof Eyeliner (Black) | Precision Liquid Eyeliner | Pro Volume Mascara (Black) | Pro Volume Mascara 2 (Black & Brown) | Pro Volume Mascara Waterproof | Stay 4ever Eyeliner (6 colors)

Glamour Gloss - 13th Hour | Cranford's Charm | Mainstream | Marietta's Muse | Mohawk Meadow | Parker's Petal

Lipliners - Angel | Beautiful | Beloved | Heart | Honey | Sweetie

Lipsticks - Bella | Carol | Chloe | Daniella | Debbie | Dina | Donna | Ellen | Estelle | Eve | Fay | Hannah | Jamie | Judy | Kenzy | Lia | Lily | Mali | Melissa | Michelle | Raquel | Rebecca | Remy | Rose | Sarah | Shay | Sheva | Sophia | Sue | Tara

Pinch Perfect Liquid Blush - Ahava | Cara Mia | Mi Amour | Mon Cher | Precious | Sweetheart

Sprays - Ready Spray Control | Ready Spray Glow | Ready Spray Go

Makeup Brush Cleanser

PRODUCT

KASHERING GUIDELINES

QUICK REFERENCE LISTS & CHARTS

MEDICINE LIST

PERSONAL CARE LIST

KASHERING & SEDER GUIDF

ADDENDA: CHOMETZ LISTS

A GUIDE TO EREV PESACH THAT OCCURS ON SHABBOS

Rabbi Dovid Heber, STAR-K Kashrus Administrator

PRODUCT DIRECTORY

KASHERING GUIDELINES

QUICK REFERENCE LISTS & CHARTS

MEDICINE LIST

PERSONAL CARE LIST

KASHERING & SEDER GUIDE

ADDENDA: CHOMETZ

INDEX

Many of us are quite familiar with the regular Erev Pesach routine: The *bechorim* go to a *siyum*, the chometz is burned, and we prepare for the Seder. However, every so often, ¹ Erev Pesach occurs on Shabbos and we must modify our routine. Let us review the *balachos* of Shabbos Erev Pesach. (After this year, it will not occur for another twenty years. The next occurrences will be in 2045, 2048, 2052, and then not again until 2072.)

Thursday – Taanis Bechorim/Bedikas Chometz

On a regular Erev Pesach the first-born males (bechorim) are obligated to fast. This year the fast is pushed back to Thursday. Those bechorim who do not wish to fast should attend a siyum. Thursday night after tzeis hakochavim (when it gets dark), one should immediately perform bedikas chometz. A bracha and Kol Chamira (same as usual) are recited.

Friday - Erev Shabbos

Chometz which is necessary for Friday night and Shabbos morning meals should be placed in a disposable container away from all Pesach food. Although chometz may be purchased and eaten all day Friday, the custom is to sell and burn the chometz before the *sof zman biur chometz* (i.e., end of the 5th *halachic* hour of the day) corresponding to when that time occurs on the actual day of Erev Pesach.² Burning it later could lead to confusion in subsequent years. *Kol Chamira* is not recited at the time of burning. All *keilim* should *l'chatchila* be *kashered* by this time. *Bedi'eved* one could *kasher keilim* until candle lighting on Friday.

The following preparations for the Seder should be made on Erev Shabbos: Roast the egg and *z'roa*, check and clean lettuce leaves, chop the nuts for the *charoses*, and grate the horseradish. Food cooked for Shabbos and Yom Tov should be *kosher l'Pesach* and cooked in Pesach pots.

After *chatzos* (midday) on a regular Erev Pesach, one may not perform various *melachos* (e.g., shaving, doing laundry).³ These *halachos* do not apply this year since Erev Shabbos is not actually Erev Pesach.

¹ This occurs on average once every nine years, as frequently as every three years (e.g., 2005 and 2008), and as infrequently as every 20 years.

² Bedieved, it can be burned or sold all day Friday until Shabbos begins.

³ See "The Busiest Day of the Year: The Laws of Erev Pesach" available at star-k.org.

Friday Evening and Shabbos Day

Except for *Hamotzi*, all meals should be eaten on *Pesachdig* utensils. These utensils should not be brought to the table until after all crumbs have been cleared away. Alternatively, one may use disposable utensils.

The procedure for Hamotzi for all Shabbos meals is as follows:

- Place the lechem mishneh on tissues or paper napkins on the table. No Kosher l'Pesach utensils should be on the table with the rolls.
- Eat the rolls carefully over tissues/napkins, so that any remaining crumbs can be wrapped in the tissues and flushed or shaken out of the napkins and flushed.
- It is advisable to use small fresh rolls for lechem mishneh (fresh rolls make fewer crumbs).
- Clear the table of all chometz.
- Discard all disposable items (e.g., plastic tablecloth, plates) used with chometz into a trash can.
- Serve the rest of the Kosher l'Pesach meal on Pesachdig or disposable dishes.
- For children who may leave crumbs, egg matzah may be substituted. Because the *bracha* on egg matzah is a matter of dispute, adults should use rolls for *lechem mishneh*.
- After making Hamotzi and eating more than a kebei'a (i.e., more than two kezeisim) of the roll, adults may eat egg matzah until the sof zman achilas chometz.
- On Shabbos Erev Pesach, regular matzah may not be eaten by anyone except children under six.

If one is concerned with eating any bread indoors, one may eat outdoors on the porch or in the backyard (if it is permissible to carry – i.e., within a reshus hayachid). Recite Hamotzi, eat the rolls, then sweep the crumbs off the table and off the porch. One may not sweep the crumbs into the wind or out of an eruv. Alternatively, eat over tissues or napkins and flush as above. One may finish the meal inside. Birchas Hamazon should l'chatchila be recited where the bread was eaten.

Shabbos Morning Meal

Shacharis on Shabbos morning should be scheduled earlier than usual because one must recite *Hamotzi* on *lechem mishneh* and finish all bread before the sof *zman achilas chometz* (i.e., end of the 4th *halachic* hour of the day).

After disposing of all chometz, one must recite the same *Kol Chamira* that is usually said when burning the chometz. This must be done before the *sof zman biur chometz* (end of the 5th *halachic* hour). It is recited even if it was already recited by mistake on Friday at the time of *biur chometz*.

One may continue his Kosher l'Pesach meal and recite Birchas Hamazon after these times.

PRODUCT

KASHERING GUIDELINES

QUICK REFERENCE LISTS & CHARTS

MEDICINE LIST

PERSONAL CARE LIST

KASHERING & SEDER GUIDE

ADDENDA: CHOMETZ LISTS

Shabbos Afternoon Meal

During Seuda Shlishis on an ordinary Shabbos, one must have lechem mishneh and l'chatchila eat more than a kebei'a (i.e., more than two kezeisim) of bread after the time of Mincha Gedola (1/2 halachic hour after chatzos/midday). On this Shabbos, one may not eat bread or matzah at this time. What is the solution?

One should eat "other foods" during the afternoon meal, such as fish, fruits or Shehakol cakes (cakes made only from potato starch) any time between Mincha Gedola and sunset. However, if one eats these foods after the beginning of the tenth hour, one should be especially careful not eat too much thereby diminishing his appetite for the Seder.

For those who follow the custom of eating gebrokts on Pesach, cooked products containing matzah meal (e.g., kneidlach) may be eaten if they are consumed before the 10th hour of the day. Baked matzah meal products, including cake, may not be eaten anytime during the day.4

Splitting the Morning Meal

If time permits, it is preferable to "split the morning meal" by doing the following:

- Recite Hamotzi and eat more than a kebei'a from the rolls.
- Recite Birchas Hamazon and take a walk outside.
- Then, wash for Seuda Shlishis⁵ and recite Hamotzi.
- Be careful to finish the bread and dispose of the crumbs by the times indicated above.

If one "splits" the morning meal in this way, one must still eat something after Mincha Gedola as described above to fulfill the mitzvah of Seuda Shlishis in the prescribed time according to most opinions.

Motzei Shabbos and the Seder

All preparation for Yom Tov and the seder may not begin until Shabbos is over (tzeis hakochavim). As previously indicated, some preparations should be done before Shabbos. One may also wish to set the Seder table before Shabbos and eat in the kitchen on Shabbos to allow the Seder to begin as early as possible after Shabbos.

Kiddush and Havdalah (yaknahaz)6 are recited together at the Seder as printed in the Haggadah. One should recite Borei Me'orei Ha'aish using the Yom Tov candles, putting them together side by side while upright. They should not be tilted to touch each other. Alternatively, one may recite the bracha using a non-frosted

KASHERING GUIDELINES

QUICK REFERENCE LISTS & CHARTS

MEDICINE LIST

PERSONAL. CARE LIST

KASHERING F SEDER GUIDE

ADDFNDA: CHOMET7

PRODUCT DIRECTORY

Whether or not one eats gebrokts, baked (and certainly cooked) matzah meal products may be eaten on Friday night.

This fulfills the obligation according to additional opinions.

Yaknahaz is a well-known acronym for Kiddush and Havdala on Motzei Shabbos. It stands for Yayin, Kiddush, Ner, Havdala and Zman (i.e., Shehecheyanu).

incandescent light bulb which was turned on before Shabbos (or was turned on by a timer that was set before Shabbos).

Besides yaknahaz, there is one additional change to the Haggadah: In the bracha of Asher G'alanu prior to drinking the second cup of wine, we reverse the order and say min hapesachim u'min hazevachim (instead of the opposite order). This is due to the change in the order of korbanos when Pesach occurs on Motzei Shabbos.

Final Thoughts

When Erev Pesach occurs on Shabbos, it affords a rare opportunity to rest on Erev Pesach.

When I was a student in yeshiva, I once commented to Mr. Hyman Flaks z"l, the Executive Director of the Vaad Hoeir of St. Louis, that when Erev Pesach occurs on Shabbos, preparations are so difficult. He answered, "This type of year is my favorite year. My work in the field of kashrus is so hectic before Pesach. With a Shabbos to rest, I can come to the Seder feeling like a mentch!"

Today, I understand exactly what he meant. As we all prepare for Pesach, amidst the hectic frenzy, we can look forward to the rare⁸ Erev Pesach which affords us an extra special *Yom Menucha*.

PRODUCT

KASHERING GUIDELINES

QUICK REFERENCE LISTS & CHARTS

MEDICINE LIST

PERSONAL CARE LIST



ADDENDA: CHOMETZ LISTS

⁷ On that Shabbos, one should be careful not to say something like, "I am taking a nap this afternoon to be rested for the Seder."

⁸ All the following events are unique to the rare year when Erev Pesach is Shabbos:

Purim and Lag Ba'omer are on Friday

Fast of B"HB falls on Pesach Sheini

[•] We recite the Slichos before Rosh Hashana for eight days, the most days possible

During the following Tishrei we read the Torah for 11 days in a row – from Monday, Erev Sukkos, through Thursday, Isru Chag, more than is done at any other time

HALACHOS OF THE PESACH SEDER

Rabbi Mordechai Frankel, Director, The Institute of Halacha at the STAR-K

PRODUCT DIRECTORY The following contains halachic guidance concerning some of the common issues that arise when conducting a Pesach Seder. In particular, it discusses preparation for the Seder, the four cups of wine, and the obligation to eat matzah, Maror, Koreich and Afikomen. This is by no means comprehensive. For a more comprehensive guide, see HaSeder HaAruch by Rabbi Moshe Yaakov Weingarten (three volumes, 1431 pages)^{*}

KASHERING GUIDELINES

Preparations for the Seder

A person should complete all of the necessary preparations for the *Seder* on Erev Pesach to enable him to start the *Seder* without delay.¹ (If Erev Pesach falls on Shabbos, he cannot prepare for the *Seder* on Erev Pesach since he may not prepare for Yom Tov on Shabbos.)

The following preparations should be made prior to Yom Tov:

- 1. If **meat** or chicken will be eaten at the *Seder*, it may not be roasted. Meat or chicken cooked with a quarter inch or more of water at the bottom of a pot is not considered to be roasted and may be eaten at the *Seder*.²
- 2. If **horseradish** is being used for *Maror*, it should be grated.³ If one forgot to do this, then he may grate it on Yom Tov if he employs a *shinuy* and grates in an unusual manner, such as grating it onto the table rather than onto a plate.⁴
- 3. If **lettuce** leaves are being used for *Maror*, they should be checked to ensure that they are not harboring insects. To check romaine lettuce leaves, one method is to separate the leaves, soak them in water, and then make a thorough leaf-by-leaf inspection. Any insects which are found must be removed. See page 169 for detailed checking instructions. Alternatively, he may use romaine stalks for *Maror* instead of the leaves. To do this, he should remove the leaves from the

LISTS & CHARTS

QUICK REFERENCE

MEDICINE LIST

PERSONAL CARE LIST

KASHERING & SEDER GUIDE

ADDENDA: CHOMETZ LISTS

INDEX

The following abbreviations have been used: M.B. – Mishnah Berurah, S.A. – Shulchan Aruch, S.H. – Sha'ar HaTziyun, B.H. – Biur Halacha. All citations to Shulchan Aruch refer to section Orach Chayim.

^{1.} S.A. 472:1.

^{2.} Heard from Ray Moshe Heinemann shlit"a.

^{3.} See M.B. 473:36; Rama 495:1; M.B. 495:10; S.H. 495:12; B.H. 'Miyhu'. M.B. 473:36 states that the Gra would not grate the Maror until the start of the Seder, due to concern that it may lose its sharpness.

^{4.} See *Rama* 504:1; *M.B.* 504:11; *M.B.* 504:19; *S.H.* 504:33. See also *Orchos Rabbeinu* vol. 2 page 73. If Pesach occurs on Shabbos, one must grate the *Maror* on Erev Pesach; if he did not do so, he should prepare it in the manner prescribed by *M.B.* 321:45.

^{5.} M.B. 473:42.

^{6.} S.A. 473:5.

stalks and rinse them under a strong stream of water, while rubbing the stalks during the rinsing. No further checking is required.

- 4. Prepare the *Karpas* vegetable and the salt water into which it will be dipped.⁷ Any vegetable may be used for *Karpas*, except those which may be used for *Maror*.⁸ However, the custom is to use celery,⁹ radishes,¹⁰ or cooked potatoes.¹¹
- 5. Prepare the *charoses*.¹² The ingredients for *charoses* typically include grated apples, almonds and other nuts,¹³ cinnamon, ginger, and red wine.¹⁴ The *charoses* should have the texture of apple sauce.¹⁵
- 6. The bone which will be used for the z'roa on the Seder plate should be roasted over a fire, as was done to the Korban Pesach. Some people first boil the z'roa and then singe it over a flame. This preferable to use the forearm of an animal or bird, which is the z'roa bone. The equivalent limb of a chicken is the part of the wing that is directly attached to the body. The z'roa must have some meat on the bone. It may not be eaten on Seder night because we do not eat roasted meat at the Seder. The meat of the z'roa should ideally be eaten on the second day of Yom Tov, as it is not proper to dispose of the z'roa in an unfitting manner.

PRODUCT

KASHERING GUIDELINES

QUICK REFERENCE LISTS & CHARTS

MEDICINE LIST

PERSONAL CARE LIST



ADDENDA: CHOMETZ LISTS

^{7.} See Chayei Odom - klal 130 (129 in old editions) Haseder B'ktzara #1. See M.B. 473:21 concerning the preparation of salt water on Shabbos.

^{8.} M.B. 473:20.

^{9.} See Minhagei Maharil, Machon Yerushalayim edition, page 96; Teshuvos Chasam Sofer, Orach Chaim 132 quoting Rav Nosson Adler; Tosafos Yom Tov Shabbos 9:5; Magen Avraham 473:4; Chok Yaakov 473:12; Chayei Odom - klal 130 (129 in old editions) Haseder B'ktzara #5.

^{10.} Kitzur Shulchan Aruch 118:2; Aruch HaShulchan 473:10.

^{11.} Aruch HaShulchan 473:10.

^{12.} M.B. 473:47. See M.B. 473:47; M.B. 321:67; M.B. 321:45 concerning the preparation of *charoses* on Shabbos.

^{13.} See Rama 473:5; M.B. 473:49.

^{14.} Rama 473:5; M.B. 473:48.

^{15.} Heard from Rav Heinemann.

^{16.} S.A. 473:4; M.B. 473:28-29. See M.B. 473:32 concerning roasting the z'roa on Yom Tov.

^{17.} See Magen Avraham 473:8 quoting Maharil; Piskei Teshuvos 473:12 and footnote 58.

^{18.} S.A. 473:4: M.B. 473:27.

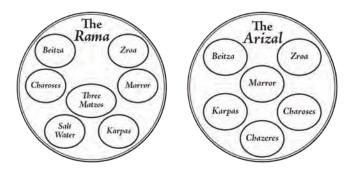
^{19.} Heard from Rav Heinemann. *Pri Megadim siman* 473 *Aishel Avraham* 7 writes that there are those who use the neck of a bird for the z'roa, although he does not know why.

^{20.} M.B. 473:27.

^{21.} M.B. 473:32.

^{22.} See M.B. 473:32.

- 7. Boil and then roast the **egg** to be used on the *Seder* plate.²³ A person whose custom is to eat eggs at the *Seder* meal should also prepare these eggs.²⁴
- 8. Open the wine bottles to be used at the *Seder*. In particular, wine bottles that have a screw cap should be opened before Yom Tov.²⁵ One should also open the boxes of matzah that will be needed for the first days of Yom Tov.²⁶
- 9. Children should rest so that they will be awake during the Seder.²⁷ If possible, adults should also rest.²⁸
- 10. Set the Seder table with elegant dishes and arrange the chairs which will be used for leaning.²⁹ Even though throughout the year one should minimize luxury as a *zecher l'churban*, on *Seder* night it is appropriate to use the finest dishes available.³⁰ Some people have a custom that the husband arranges the *Ke'ara*.³¹ There were *gedolim* who insisted on personally setting the table for the *Seder*.³²
- 11. Prepare the Ke'ara. There are differing customs as to the layout of the various components of the Ke'ara.



LISTS & CHARTS

QUICK REFERENCE

PRODUCT DIRECTORY

KASHERING

GUIDELINES

MEDICINE LIST

PERSONAL CARE LIST

KASHERING & SEDER GUIDE

ADDENDA: CHOMETZ

^{23.} S.A. 473:4; M.B. 473:32. M.B. writes that if one does not intend to eat the egg on that day, then the egg cannot be roasted on Yom Tov and must be prepared before Yom Tov.

^{24.} See Rama 476:2, that it is customary to eat a hard boiled egg at the start of the Seder meal.

^{25.} M.B. 509:28. See also Igros Moshe, Orach Chaim 1:122 anaf 10; Minchas Shlomo 1:91 section 12.

^{26.} See Shemiras Shabbos Kehilchasa 9:10-12.

^{27.} See S.A. 472:1; Rashi and Rashbam, Pesachim 109a.

^{28.} See Matteh Moshe siman 600.

^{29.} S.A. 472:2.

^{30.} M.B. 472:6.

^{31.} See Chidah, Moreh BeEtzbah siman 206.

^{32.} See Haggadah Shel Pesach'Chasam Sofer' page 34; Haggadah Shel Pesach'MiBeis Halevi' hosofos page 64.

One prevalent custom is that of the *Arizal*.³³ According to this *minhag*, beginning at the top of the *Ke'ara* is the *z'roa*, which is placed on the upper right side of the *Ke'ara*, and the *beitza* which is placed on the upper left side. The *Maror* is placed in the middle of the *Ke'ara*, with the *charoses* underneath and to the right, and the *karpas* underneath and to the left. The *chazeres* is placed closest to the leader of the *Seder*, at the bottom of the *Ke'ara*. Three *matzos* are placed either underneath or outside the *Ke'ara*,³⁴ next to the *z'roa* and *beitza*.³⁵

12. Another custom is that of the Rama.³⁶ According to this minhag, the *karpas* and salt water are placed nearest the leader of the *Seder* with the matzah above them, the *maror* and *charoses* above the matzah, and the *beitza* and *z'roa* above them furthest from the leader of the Seder.

There are other customs regarding the arrangement of the items on the *Ke'ara*. The Gra³⁷ and Maharal³⁸ each have differing customs. A person should follow his own particular *minhag*.

Some have the custom to place a covering between each of the three *matzos*, while others do not.³⁹ The *matzos* should be covered before *Kiddush*.⁴⁰ Often, families that join together for the Seder have the custom of providing a separate *Ke'ara* for the head of each individual household.⁴¹

PRODUCT

KASHERING GUIDELINES

QUICK REFERENCE LISTS & CHARTS

MEDICINE LIST

PERSONAL CARE LIST

KASHERING & SEDER GUIDE

ADDENDA: CHOMETZ LISTS

^{33.} Chayei Odom siman 130 kelalei haseder b'ketzara 1; Kitzur Shulchan Aruch 118:8; Be'er Heiteiv 473:8; M.B. 473:26; Aruch HaShulchan 473:11.

^{34.} The Arizal, quoted by Be'er Heiteiv 473:8 states that the Ke'ara should be 'on' the matzos. Shulchan Aruch HaGra"z 473:26 understands this to mean that the Ke'ara should be on top of the matzos. In order to facilitate this, the Ke'ara is built with slots under the plate into which the matzos can be inserted.

^{35.} Kaf HaChayim 473:58 understands the Arizal to mean that the Ke'ara should be next to the matzos.

^{36.} Rama 473:4.

^{37.} Ma'aseh Rav 187.

^{38.} Haggadah Shel Pesach attributed to the Maharal page 41. However, it has been argued that the work is a forgery and was not written by the Maharal. See the essay of Rav Benedict in the journal Moriah, Sivan 5745. Rav Benedict points out that in the Maharal's sefer Gevuros Hashem, which extensively discusses the Pesach Seder, there is no mention of the Ke'ara being arranged this way.

^{39.} See Chayei Odom, kelal 130 dinei haseder b'ketzara 1; Taamei HaMinhagim #520.

^{40.} See S.A. 473:4; Pri Megaddim Mishbetzos Zahav start of siman 486; S.A. 271:9, M.B. 271:41. See also Matteh Moshe siman 613 quoting the Maharil (Minhagei Maharil page 95).

^{41.} See S.A. 473:4; M.B. 473:17; Piskei Teshuvos 472:11 and footnote 51. See also Shemiras Shabbos Kehilchasa, vol. 2 chap. 55 footnote 15; Halichos Shlomo Pesach chap. 9 footnote 65.

13. Make an *Eruv Tavshilin*, if necessary. One should take a baked item such as matzah and a cooked item⁴² such as fish, meat or an egg.⁴³ He should hold the items⁴⁴ and recite the text found in the Siddur. The *Eruv Tavshilin* should not be eaten until all of the preparations for Shabbos are completed.⁴⁵ It is customary to eat the *Eruv Tavshilin* at *Shalosh Seudos*.⁴⁶

PRODUCT DIRECTORY

KASHERING GUIDELINES

The Four Cups

One is required to drink four cups of wine at the *Seder*;⁴⁷ women have the same obligation as men.⁴⁸ If a person drinks four cups of wine in a row, he is not *yotzei* this mitzvah.⁴⁹ Rather, he must recite the *Haggadah* and drink each of the *Arba Kosos* at the appropriate point.⁵⁰ For this reason, he may not drink the fourth cup immediately after the third cup.⁵¹ A woman should make sure that she either recites the *Haggadah* herself or hears the leader of the *Seder* recite the *Haggadah*, so that she will be able to drink the *Arba Kosos* at the appropriate times.⁵²

The cup should hold the measurement of a *revi'is* of wine.⁵³ According to Rav Chaim Noeh, a *revi'is* is calculated at 86 cubic centimeters of wine (בוס בגימטריא), hit equivalent to slightly less than 3 fl. oz. According to the Chazon *Ish*, it equals 150 cubic centimeters of wine (גימטריא כוס הגון) which is equivalent to slightly more than 5 fl. oz. his asset on the ruling of the *Mishnah Berurah*, Rav Heinemann, *shlit"a*, hit is necessary to use a cup which holds 3.8 fluid ounces. his output to should be stated that it is necessary to use a cup which holds 3.8 fluid ounces.

CHARTS

MEDICINE

LIST

QUICK

REFERENCE LISTS &

- 42. S.A. 527:2.
- 43. M.B. 527:11.
- 44. See Maharsham 2:36.
- 45. S.A. 527:16-17.
- 46. See M.B. 527:48; Piskei Teshuvos 527:12.
- 47. S.A. 472:8, M.B. 472:24.
- 48. S.A. 472:14, M.B. 472:44.
- 49. S.A. 472:8.

50. B.H. 472:8 'Shelo' states that if one drinks the Arba Kosos with a pause between each cup, but does not recite the Haggadah in between, it is questionable whether he is yotzei.

- 51. M.B. 472:26.
- 52. End of B.H. 472:8 'Shelo'.
- 53. S.A. 472:9.
- 54. Rav Chaim Noeh, Shiurei Torah page 176. 86 cm³ = 2.91 fl. oz.
- 55. The Steipler Gaon, Shiurin Shel Torah page 65. 150 cm³ = 5.08 fl. oz.
- 56. Heard from Ray Heinemann.
- 57. See Eruvin 83a that a revi'is is equivalent to the volume of 1½ eggs. Tzlach, Pesachim 109 argues that the eggs referred to by Chazal are twice the size of present day eggs. Rav Chaim Noeh, Shiurei Torah Sha'ar 3, disagrees with the Tzlach. See further M.B. 271:68; B.H. 271:13 'Shelo'; Chazon Ish, Orach Chaim 39. M.B. states that for Kiddush one should, lechatchila, consider a revi'is

PERSONAL CARE LIST

KASHERING

GUIDE

ADDENDA: CHOMETZ

Ideally, a person should drink a *revi'is* of wine.⁵⁸ Some opinions state that if the cup holds more than a *revi'is* he should drink the entire cup;⁵⁹ others dispute this.⁶⁰ If it is difficult to drink an entire *revi'is* of wine, one should drink slightly more than half the cup.⁶¹ If a person has difficulty drinking four cups of wine, he should make sure that he has a cup that holds exactly a *revi'is* so that he will need to drink only slightly more than half a *revi'is*.⁶² For the fourth cup, he should either drink enough wine to be able to recite a *bracha acharona* himself or have someone be *motzi* him.⁶³

It is preferable to drink the majority of the *revi'is* at one time.⁶⁴ If a person cannot do so, he should at least drink the majority of the *revi'is* within *kedei shti'as* revi'is,⁶⁵ which is approximately half a minute.⁶⁶

An alcoholic wine should be used for the *Arba Kosos*.⁶⁷ The wine can be diluted with grape juice.⁶⁸

Rav Moshe Heinemann *shlit"a* is of the opinion that the resulting mixture should contain at least 4% alcohol.⁶⁹ Therefore, wine which has 12% alcohol content can be diluted into ½ wine and ½ grape juice or water. Alternatively, it can be diluted into ½ wine, ½ grape juice, and ½ water.⁷⁰ If a person cannot drink wine, then he

as equivalent to the volume of two present day eggs. Rav Dovid Feinstein zt"l, Sefer Kol Dodi Al Hilchos HaSeder, states that the volume of a large present-day egg is 2.2 fl. oz. Rav Bodner, Sefer Kezayis Hashalem, page 24 footnote 24, states that it has a volume of 1.87 fl. oz. He further states that he discussed the issue with Rav Dovid Feinstein, who agreed that this was a more accurate measurement. Rav Heinemann measured a present-day egg as having the volume of 1.9 fl. oz. The volume of two eggs would, therefore, equal 3.8 fl. oz.

- 58. S.A. 472:9; M.B. 472:30.
- 59. Chok Yaakov 472:20 quoting Bach; Shulchan Aruch HaGra"z 472:19.
- 60. Chok Yaakov 472:20. See also Orchos Rabbeinu vol. 2 page 60.
- 61. S.A. 472:9, M.B. 472:30.
- 62. M.B. 472:33. 'Rov revi'is' is equivalent to 'meloh lugmav', the amount of liquid that a person can hold in his cheeks. B.H. 472:9 'veyishteh' states that a larger person, whose meloh lugmav is greater than rov revi'is, would need to drink his personal meloh lugmav.
- 63. M.B. 472:30.
- 64. M.B. 472:34 writes that ideally the *rov revi'is* should be drunk at one time. Kol Dodi explains this to means that the *rov revi'is* should be drunk without taking the cup from one's mouth. See also his rebuttal of Machatzis Hashekel 472:1.
- 65. M.B. 472:34.
- 66. Heard from Rav Heinemann. See M.B. 472:34; S.H. 472:49 concerning a person who took a longer time than this.
- 67. Kol Dodi quoting Rav Moshe Feinstein zt"l. He further states that one should push himself to drink the Arba Kosos in this optimal manner. See also Pri Chadosh end of siman 483; Mikra'ei Kodesh (and footnotes entitled Harerei Kodesh) Pesach vol. 2 page 35.
- 68. See M.B. 472:37.
- 69. Heard from Rav Heinemann.
- 70. See M.B. 204:32; M.B. 272:16, that wine can be diluted one part in six and still retain the bracha of Borei Pri Hagafen. See Machaztis Hashekel 204:16 quoting Eliyahu Rabba; Pri Megadim

PRODUCT

KASHERING GUIDELINES

QUICK REFERENCE LISTS & CHARTS

MEDICINE LIST

PERSONAL CARE LIST



ADDENDA: CHOMETZ LISTS

PRODUCT

DIRECTORY

KASHERING GUIDELINES

QUICK REFERENCE LISTS & CHARTS

MEDICINE LIST

PERSONAL CARE LIST

KASHERING & SEDER GUIDE

ADDENDA: CHOMETZ LISTS

INDEX

can use grape juice for the four cups.⁷¹ If unable to drink pure grape juice, he may dilute it with water. The resulting mixture should contain at least 51% grape juice (i.e., up to 49% water.) 'Light' grape juice should not be further diluted. A person who will become incapacitated is not obligated to drink the *Arba Kosos*.⁷²

Red wine should be used for the *Seder*.⁷³ Throughout the year, it is preferable not to use cooked wine for *Kiddush*; the same is true for the *Seder*.⁷⁴ This is because uncooked wine tastes better than cooked wine.⁷⁵ It is debatable as to whether pasteurized wine has the same status as cooked wine in this regard.⁷⁶

A child who has reached the age of *chinuch*, about five or six years old,⁷⁷ should also be given *Arba Kosos* to drink;⁷⁸ however, it is not essential to do so.⁷⁹ A child does not need to drink a full *revi'is* of wine or grape juice and should instead drink *meloh lugmav*, the amount of wine he can hold in his cheeks.⁸⁰ It is customary to give *Arba Kosos* even to younger children, although they can be given a minimal amount of grape juice.⁸¹

siman 204 Aishel Avraham 16; Kol Dodi. The wine used for the Arba Kosos should not be diluted to this extent because such a mixture would be only minimally alcoholic. Hilchos Chag Be'chag (Chag HaPesach), page 422, states that it is customary to dilute 1/3 wine with 1/3 grape juice. Rav Heinemann is of the opinion that the mixture should retain a 4% alcohol content.

71. M.B. 472:37. Teshuvos VeHanhogos 2:243 states that a sick person or old person may, lechatchila, use grape juice for Arba Kosos and notes that the Chebiner Rav and the Brisker Rav did so. See also Shulchan Aruch HaGra"z 472:17; Hilchos Chag Be'chag page 415; Halichos Shlomo Pesach 9:11. Concerning the dilution of grape juice, see Minchas Shlomo 1:4; Vezos Habracha page 116 and Hilchos Shabbos BeShabbos page 386 quoting Rav Yosef Shalom Elyashiv zt"l. According to their viewpoint, grape juice that is used for Arba Kosos should not be mixed with more than a little amount of water.

72. M.B. 472:35. S.A. 472:10 states that even a person who does not generally drink wine because it is harmful or distasteful should force himself to drink the *Arba Kosos*.

73. S.A. 472:11. See also Rama 472:1; M.B. 272:10.

74. S.A. 272:8; Rama 272:8; M.B. 272:23; S.A. 472:12; M.B. 472:39.

75. M.B. 272:19.

76. The laws of *stam yayin* do not apply to cooked wine. *Igros Moshe*, *Yoreh De'ah* 2:52 and *Yoreh De'ah* 3:31, states that these laws similarly do not apply to pasteurized wine. However, *Minchas Shlomo* 1:25 and Rav Elyashiv *Kovetz Teshuvos* 1:75 disagree. It is not clear whether the *Igros Moshe* would also treat pasteurized wine as cooked wine with regard to *Kiddush*. The Meiri, *Bava Basra* 97 is of the opinion that cooked wine should not be used for *Kiddush*, even if the cooking did not result in any taste change. Presumably, the Meiri would consider pasteurized wine as being in this category.

77. See Chok Yaakov 472:27; Shulchan Aruch HaGra"z 472:25.

78. S.A. 472:15.

79. M.B. 472:46.

80. M.B. 472:47.

81. Chok Yaakov 472:27 quoting Maharil (Minhagei Maharil page 94); Kaf Hachaim 472:91. The Chavos Yair, in his sefer Mekor Chaim (Piskei Dinim 472:15), states that it is customary to give wine (or grape juice) even to small babies.

When drinking the first cup, a person should have in mind that he is fulfilling the obligations of both *Kiddush* and the first of the *Arba Kosos*.⁸²

A man should drink the *Arba Kosos* while leaning to his left side.⁸³ If he did not lean while drinking the first, third or fourth *kos* he should not drink that *kos* a second time.⁸⁴ If he did not lean while drinking the second *kos*, he should drink another *kos* during the meal while leaning to his left side.⁸⁵

Matzah

Both men and women are commanded by the Torah to eat matzah at the Seder.⁸⁶ A child who has reached the age of *chinuch* should also be given matzah to eat at the Seder.⁸⁷

The *matzos* being used for the *mitzvah* should be *shmura matzos*. This is *matzah* that has been watched since the harvesting of the wheat to ensure that nothing has occurred which might cause it to become *chometz*. 88 Many people have the custom to use only hand-baked *matzos* for this *mitzvah*; others use machine *matzos*. 89

A person must eat one *kezayis* of matzah at the *Seder*. The Steipler Gaon and Rav Dovid Feinstein zt write that ideally one should eat $\frac{2}{3}$ of a machine matzah or the equivalent volume of hand-baked matzah.

PRODUCT

KASHERING GUIDELINES

QUICK REFERENCE LISTS & CHARTS

MEDICINE LIST

PERSONAL CARE LIST



ADDENDA: CHOMETZ LISTS

^{82.} M.B. 473:1. M.B. says that some people have the custom to state this verbally. He adds that before reciting the Haggadah, one should verbalize or think that he is going to fulfill the mitzvah of sippur yetzias mitzrayim. See also Haggadah Shel Pesach MiBeis Halevi page 93.

^{83.} S.A. 473:2.

^{84.} See S.A. 472:7; Rama 472:7.

^{85.} See S.A. 472:7; Rama 472:7; M.B. 472:21; S.H. 472:31.

^{86.} There is a Torah obligation to eat matzah on the first night of Pesach and a rabbinic obligation on the second night, as stated by M.B. 475:44. M.B. 472:44 states that women have the same obligation as men.

^{87.} See M.B. 343:2-3; M.B. 269:1; Halichos Shlomo Pesach 9:43.

^{88.} See S.A. 553:4; M.B. 553:21-22; B.H. 553:4'tov'; B.H. 460:1'ein'.

^{89.} Rav Shlomo Kluger *paskened* that matzah made by a hand powered machine is not acceptable for the mitzvah, whereas Rav Yosef Shaul Natansohn (author of *Teshuvos Shoel U'meishiv*) was lenient, as recorded in *Sdei Chemed* vol. 7 page 397. Concerning matzah made by an electric machine, *Maharsham* 4:129, 9:31 is stringent and *Divrei Malkiel* 4:20 is lenient. See also *Chazon Ish*, *Orach Chaim* 6:10; *Hilchos Chag* Be'chag page 337.

^{90.} Rambam, Hilchos Chometz U'Matzah 6:1.

^{91.} M.B. 486:1 implies that one should eat the amount of matzah which has the same volume as a present day egg. Shiurin Shel Torah, page 65 and footnote on page 66, states that in order to meet this requirement it is appropriate to ensure that the first kezayis be approximately the size of 1/3 of a machine matzah.

^{92.} Rav Dovid Feinstein *Kol Dodi* writes that the matzah which is eaten for the *kezayis* should have the volume of 1.5 fl. oz. *Sefer Kezayis Hashalem*, page 91, states that this is equivalent to the size of 3/3 of a machine matzah. *Kol Dodi* further states that this measurement is given for the first night of Pesach, but on the second night of Pesach one can be more lenient.

PRODUCT DIRECTORY

KASHERING GUIDELINES

QUICK REFERENCE LISTS & **CHARTS**

MEDICINE LIST

PERSONAL. CARE LIST

KASHERING F SEDER GUIDE

ADDFNDA: CHOMET7 LISTS

INDEX

In 5780/2020, Rav Heinemann conducted extensive testing to calculate the volume of Pupa Tzelem hand matzah equivalent to a kezayis. He applied a waterproofing sealant to the matzos and performed water displacement testing to determine their volume. It was determined that half of a Pupa Tzelem hand matzah contains the volume of matzah necessary for a kezayis. 93 Other brands of matzah may produce different results. As for machine matzos, Rav Heinemann's testing found that half of a machine matzah is sufficient.

A person who has difficulty chewing may crush the kezayis of matzah before eating it. 94 If necessary, he may also soak the matzah in water to facilitate eating the kezayis. 95 When appropriate, a person with a medical condition which could be negatively impacted by consumption of this amount of matzah may eat a smaller portion of matzah. One should consult his rav as to whether he falls in this category. Measurements suitable for such individuals are listed on page 172.

The kezayis of matzah should be eaten within the time span of kedei achilas pras. 6 The kezavis should preferably be eaten within two minutes. 7 If this cannot be done, it should at least be eaten within three 98 or four minutes. 99 A man should eat the matzah while leaning to his left side. 100 If he did not do so, he should eat another kezayis without another bracha while leaning to his left side. 101

After everyone at the Seder has finished washing Netilas Yadayim and returned to the table, the leader of the Seder should take the three matzos in front of him and recite the bracha of Hamotzi. The top and bottom matzos, which are both whole, will serve as the lechem mishneh. 102 If feasible, he should then set down the bottom matzah and recite the bracha of Al Achilas Matzah while holding the

^{93.} This measure should ideally be used on the second night as well, in order to fulfill the stringency of eating two kezaysim. Orchos Rabbeinu vol. 2 page 66 writes that the Steipler Gaon noted that the Chazon Ish would take 1/4 of a hand baked matzah as a kezayis for both Achilas Matzah and Koreich, and eat additional matzah during the meal while leaning so as to fulfill the mitzvah without any doubt. See further Orchos Rabbeinu ibid.

^{94.} B.H. 461:4 'yotzei'.

^{95.} See M.B. 461:17-18; S.H. 461:32. M.B. 458:4 states that there are scrupulous people who are stringent and do not let matzah become wet for the duration of Pesach, due to the concern that there might be some residual flour below the surface of the matzah which could become chometz upon contact with water. This is the custom of not eating gebrokts. See further Shaarei Teshuva 460:1.

^{96.} M.B. 475:9.

^{97.} Shiurin Shel Torah page 67, based on Chasam Sofer 6:16.

^{98.} See Igros Moshe, Orach Chaim 4:41; Aruch HaShulchan 202:8; Orchos Rabbeinu vol. 2 page 70.

^{99.} See Shiurin Shel Torah page 67.

^{100.} S.A. 475:1; M.B. 475:10.

^{101.} M.B. 472:22.

^{102.} S.A. 475:1: M.B. 475:2.

top and broken middle *matzos*.¹⁰³ He should then give each person at the *Seder* a *kezayis*, including within the *kezayis* some of the top and middle *matzos* over which the bracha has been made.¹⁰⁴

A person should preferably chew the *matzah* without swallowing, until he has a *kezayis* of matzah in his mouth, and then swallow the *kezayis* at one time. ¹⁰⁵ Regarding this, one may rely upon the more lenient measurements of a *kezayis*, which is less than a ¹/₄ of a matzah. ¹⁰⁶

People who find it impractical to swallow an entire *kezayis* at one time should instead eat the *kezayis* in the normal manner, which includes some of the top and broken middle *matzos* over which the *bracha* has been made. ¹⁰⁷

The Shulchan Aruch brings an opinion that one should eat a kezayis from the top matzah followed by a second kezayis from the broken middle matzah. However, a person who fulfills the requirement of eating a kezayis by eating the size of half of a matzah is actually eating two kezaysim, when calculated according to the more lenient measurements of a kezayis. 109 It is, therefore, sufficient to eat the size of half of a matzah in order to comply with the opinion that suggests eating two kezaysim. 110

103. M.B.475:2.

104. S.A. 475:1; M.B.475:2; M.B. 475:6; M.B. 475:8. Piskei Tesuvos 475:2 describes an alternative custom for the recitation of the brachos and division of the matzah. The leader of the Seder makes the bracha of Hamotzi and then divides the kezayis of matzah for each person at the Seder. He includes within the kezayis some of the matzah over which he made the bracha. Each individual then recites the bracha of 'Al Achilas Matzah'.

105. M.B. 475:9.

106. Shiurin Shel Torah siman 11 states that, fundamentally, the Chazon Ish paskened in accordance with Rav Chaim of Volozhin, who stated that a kezayis is measured as the average size of a present day olive – which at a maximum would be the volume of ½ of a present day egg. Based on his statement that ½ of a machine matzah contains the volume of a present day egg, ½ of a machine matzah would contain the volume of a kezayis. See also Sefer Kezayis Hashalem, page 24; Orchos Rabbeinu vol. 2 pages 66-69.

107. See S.A. 475:1. Orchos Rabbeinu vol. 2 page 70 quotes Rav Chaim Kanievsky zt"l as stating that the Chazon Ish did not put a whole kezayis of matzah in his mouth at one time, but ate it in the normal manner within three minutes. Orchos Rabbeinu vol. 2 page 66 similarly quotes the Steipler Gaon as saying that one should eat the matzah in the normal manner. See also Halichos Shlomo Pesach 9:41 and Halichos Shlomo Tefilla page 380, quoting Rav Shlomo Zalman Auerbach zt"l.

108. See S.A. 475:1; M.B. 475:9; Orchos Rabbeinu vol. 2 page 69. B.H. 475:1 'kezayis' questions the necessity of eating two kezaysim and quotes sources to the contrary. Orchos Rabbeinu vol. 2 pages 69-70 quotes Rav Chaim Kanievsky as stating that the Chazon Ish told him that the Halacha follows the opinion that it is necessary to eat only one kezayis.

109. As stated above, fundamentally the *Chazon Ish paskened* that a *kezayis* is measured as the volume of a present day olive, which is smaller than the volume of ¼ of a machine matzah.

110. Heard from Rav Heinemann. Kol Dodi shares this opinion. See also Orchos Rabbeinu vol. 2 page 66.

PRODUCT

KASHERING GUIDELINES

QUICK REFERENCE LISTS & CHARTS

MEDICINE LIST

PERSONAL CARE LIST

KASHERING & SEDER GUIDE

> ADDENDA: CHOMETZ LISTS

Before eating, a person should have in mind that he is about to perform the mitzvah of eating matzah. When reciting or hearing the *bracha* of *Al Achilas Matzah*, he should also have in mind the eating of the *Afikomen*. 112

Maror

Nowadays, in the absence of the *Korban Pesach*, it is no longer a Torah requirement to eat *maror* at the *Seder*; however, there is a rabbinic obligation to do so.¹¹³ This obligation applies equally to men and women.¹¹⁴

Children who have reached the age of *chinuch* should also be given *maror* to eat, just like an adult. ¹¹⁵

A person may use romaine lettuce for Maror, 116 although it must be checked before Pesach to ensure that it does not harbor insects. 117 He may use either the leaves or the lettuce stalks for Maror. 118 The lettuce does not need to be bitter, 119 although there is an opinion that the lettuce must have some element of bitter taste. 120 Some people have the custom not to use lettuce for Maror. 121

Raw horseradish may also be used for Maror. It is customary that people who use lettuce for Maror put some horseradish on the lettuce, although it is not necessary to do so. There is no need to use a lot of horseradish for this. 124

The *maror* should be dipped into *charoses*, and the excess *charoses* shaken off.¹²⁵ A person must eat a *kezayis* of *maror*.¹²⁶ The amount of lettuce which will displace

111. See S.A. 475:4; M.B. 475:34; B.H. 60:4'yesh omrim'; B.H. 60:4've'yesh omrim'; M.B. 60:10 quoting the Chayei Odom.

112. S.H. 477:4.

113. M.B. 473:33.

114. M.B. 472:45.

115. See M.B. 443:2.

116. See S.A. 473:5; M.B. 473:34. Kol Dodi states that it is customary to specifically use romaine lettuce.

117. M.B. 473:42.

118. S.A. 473:5, M.B. 473:38.

119. Chayei Odom 130:3, Shulchan Aruch HaGra"z 473:30, M.B. 473:42, Aruch HaShulchan 473:16.

120. Chazon Ish, Orach Chaim 124 comments on Pesachim 39a. See the letter written by the Steipler Gaon, which is reproduced at the end of Sefer Hilchos Chag Be'chag.

121. See Orchos Rabbeinu vol. 2 page 74.

122. S.A. 473:5; M.B. 473:34. M.B. 473:39 states that the horseradish has to be raw.

123. Aruch HaShulchan 473:14. See also Piskei Teshuva 473:18 footnote 102. Halichos Shlomo Pesach 9:48 discourages this.

124. See the letter that the *Netziv* wrote to his son, printed in *Merumei Sodeh Pesachim* 39a, in which he discourages using horseradish for *Maror* due to the difficulty of eating it.

125. S.A. 475:1; M.B. 475:13.

126. S.A. 473:5, M.B. 473:41. See the letter written by Reb Akiva Eiger, printed in Chut

MEDICINE

PRODUCT DIRECTORY

KASHERING GUIDELINES

QUICK REFERENCE

LISTS &

PERSONAL CARE LIST

KASHERING & SEDER GUIDE

ADDENDA: CHOMETZ LISTS

25 cm³ of water would constitute a *kezayis*, according to Rav Chaim Noeh.¹²⁷ This is equivalent to slightly less than 1 fl. oz. According to the Chazon Ish¹²⁸ and Rav Dovid Feinstein,¹²⁹ one should take 1.1 fl. oz. of lettuce for *Maror*. Rav Heinemann is of the opinion that a person should take 1 fl. oz. of lettuce.¹³⁰ One large lettuce leaf or two large stalks displaces approximately 1 fl. oz. of water.¹³¹

The *kezayis* of *maror* should be eaten within the time span of *kedei achilas* pras.¹³² The *kezayis* should preferably be eaten within two minutes.¹³³ If this cannot be done, it should at least be eaten within three¹³⁴ or four minutes.¹³⁵ One does not lean when eating the *maror*.¹³⁶

Koreich

The leader of the *Seder* should take the remaining bottom *matzah* and use it to give each person at the Seder a portion of *Koreich*.¹³⁷ It is customary to prepare *Koreich* with two pieces of matzah sandwiching some *Maror*.¹³⁸ The *maror* could be dipped into *charoses*, and the excess *charoses* shaken off.¹³⁹ Some have the custom not to dip the *maror* into *charoses* for *Koreich*.¹⁴⁰

HaMeshulash pages 205-206.

127. M.B. 486:1 states that with regard to Maror, which is nowadays a rabbinic obligation, one can measure a kezayis as being the size of half of a present day egg. Rav Chaim Noeh, Shiurei Torah page 191, states that half a present day egg has a volume of 28.8 cm³ = 0.97 fl. oz.

128. Chazon Ish, Orach Chaim 100 and 39:17, states that with regard to Maror one can measure a kezayis as being equivalent to the volume of ½ of a present day egg. Shiurin Shel Torah page 65 states that a present day egg has a volume of 50 cm³. Therefore, a kezayis will have a volume of 33.3 cm³ = 1.13 fl. oz. Shiurin Shel Torah siman 11 states that, fundamentally, the Chazon Ish paskened in accordance with Rav Chaim of Volozhin, that a kezayis is measured as the size of a present day olive which at a maximum would have the volume of ½ of a present day egg. He also states that a person who has difficulty eating maror can rely upon this measurement, which calculates as 17cm³ or 0.58 fl. oz. Also see the letter written by the Steipler Gaon, which is reproduced at the end of the Sefer Hilchos Chag Be'chag.

129. Kol Dodi.

130. Heard from Ray Heinemann. This is in accordance with the view of Ray Chaim Noeh.

131. Sefer Kezayis Hashalem, pages 98-101, states that one large lettuce leaf or two large lettuce stalks contain the volume of a *kezayis*. This was calculated in accordance with the view that a *kezayis* is equivalent to 0.96 fl. oz.

132. M.B. 473:43; S.H. 473:60.

133. Shiurin Shel Torah page 67, based on Chasam Sofer 6:16.

134. See Igros Moshe, Orach Chaim 4:41; Aruch HaShulchan 202:8; Orchos Rabbeinu vol. 2 page 70.

135. See Shiurin Shel Torah page 67.

136. S. A. 475:1. M.B. 475:14 states that if a person does lean while eating the maror it is also fine.

137. S.A. 475:1.

138. See S.A. 475:1; Aruch HaShulchan 475:7.

139. See S.A 475:1; Rama 475:1; M.B. 475:17; M.B. 475:19.

140. See Rama 475:1; M.B. 475:18.

PRODUCT DIRECTORY

KASHERING GUIDELINES

QUICK REFERENCE LISTS & CHARTS

MEDICINE LIST

PERSONAL CARE LIST

KASHERING & SEDER GUIDE

ADDENDA: CHOMETZ LISTS

A person should eat one *kezayis* of matzah and one *kezayis* of *maror* for *Koreich*,¹⁴¹ and measure the *kezayis* of *maror* as described above.¹⁴² For the *kezayis* of matzah, it is sufficient to take half of the volume of matzah.¹⁴³ Therefore, following the larger measurement as described above, one should eat ¹/₄ of a *Pupa Tzelem* hand matzah.¹⁴⁴

Before eating Koreich, one should recite the paragraph, 'נזכר למקדש כהלל וכו', Tor למקדש בהלל וכו', Some suggest saying this paragraph after one has started to eat Koreich. A man should consume Koreich while leaning to his left side; if he did not do so, he does not need to eat another portion. From the time a person recites the bracha over the matzah until he eats the Koreich portion, it is preferable not to discuss matters unrelated to the eating of the matzah, Maror, Koreich and the Seder meal.

Afikomen

The leader of the *Seder* should give each person at the *Seder* a *kezayis* of matzah, ¹⁵⁰ including within the *kezayis* some of the remaining half of the middle matzah. ¹⁵¹ Ideally, he should take the same volume of matzah as was used for the initial eating of matzah at the *Seder*. ¹⁵²

A man should eat the *Afikomen* while leaning to his left side. ¹⁵³ If he did not lean and has not started *Birchas Hamazon*, he should eat the *Afikomen* a second

MEDICINE LIST

PRODUCT DIRECTORY

KASHERING GUIDELINES

QUICK REFERENCE

LISTS &

CARE LIST 141, M.B. 475:16.

142. See Kol Dodi and Orchos Rabbeinu vol. 2 page 75, who suggest that for Koreich one may use a smaller amount of Maror.

143. See M.B. 486:1.

144. Heard from Ray Heinemann.

145. S.A. 475:1.

146. See B.H. 475:1've'omar'.

147. S.A. 475:1.

148. Kaf HaChaim 475: 36 quoting Pri Chadash.

149. See S.A. 475:1; M.B. 475:24.

150. S.A. 477:1.

151. S.A. 477:6; M.B. 477:58.

152. M.B. 487:1 states that for Afikomen, which is a mitzvah d'rabanan, one may follow the smaller measurement of kezayis. However, M.B. 477:1 states that for Afikomen one should ideally eat two kezaysim of matzah. Two kezaysim following the smaller measurement of a kezayis is equivalent to one kezayis of the larger measurement. Furthermore, S.H. 477:4 states that the Afikomen is the primary matzos mitzvah according to rashi and the rashbam. Kol Dodi states that this is a further reason to take a volume of matzah consistent with the larger measurement of a kezayis. See, however, Orchos Rabbeinu vol. 2 page 67.

153. S.A. 477:1.

PERSONAL.

KASHERING & SEDER GUIDE

ADDENDA: CHOMETZ LISTS

time, providing that it is not too difficult for him to do so.¹⁵⁴ If he has started *Birchas Hamazon*, he should not wash and eat the *Afikomen* again.¹⁵⁵

Chazal debate as to whether the Afikomen may be eaten all night long or by chatzos, halachic midnight. In order to fulfill both opinions, one must be careful to eat the Afikomen before chatzos. After eating the Afikomen, one may not consume other food. 157

Rav Moshe Feinstein zt"l states that according to both opinions of Chazal, a person may not eat other food for the duration of the night. He also may not drink wine or fruit juice, with the exception of the remaining two cups of the *Arba Kosos*; 159 he may drink water 160 or tea. 161

It has been argued that, according to the opinion that the *Afikomen* must be eaten by *chatzos*, the prohibition against consuming additional food also ends at *chatzos*. ¹⁶² If so, when *chatzos* is approaching and a person has not yet finished his meal, he may eat a *kezayis* of matzah and verbally state the following: "If the correct opinion is that one may eat the *Afikomen* until *chatzos*, then this matzah should be regarded as the *Afikomen*; however, if one has all night to eat the *Afikomen*, then it should not be regarded as such." He may eat the *matzah*, wait until *chatzos*, and then continue his meal. After the meal, he should eat another *kezayis* of matzah and state the following: "If the correct opinion is that one has all night to eat the *Afikomen*, then this matzah should be regarded as the *Afikomen*; but, if the *Afikomen* must be eaten before *chatzos*, then it should not be regarded as such." However, Rav Moshe Feinstein rejects this position and states that the *Afikomen* must simply be eaten before *chatzos*. ¹⁶⁴

PRODUCT

KASHERING GUIDELINES

QUICK REFERENCE LISTS & CHARTS

MEDICINE LIST

PERSONAL CARE LIST



ADDENDA: CHOMETZ LISTS

^{154.} M.B. 477:4; S.H. 477:4.

^{155.} See M.B. 472:22; M.B. 474:4; Igros Moshe O.C. 3:67.

^{156.} See S.A. 477:1, M.B. 477:6; B.H. 477:1 'veyehei'.

^{157.} S.A. 478:1.

^{158.} Igros Moshe O.C. 5:38#8.

^{159.} S.A. 481:1; M.B. 481:1; M.B. 478:2.

^{160.} S.A. 481:1.

^{161.} M.B. 481:1. See Be'er Heitev 481:1 concerning drinking coffee after eating the Afikomen.

^{162.} Avnei Nezer O.C. 361.

^{163.} Avnei Nezer O.C. 361. See also the Haggadah 'MiBeis Halevi' that the Brisker Rav was of the opinion that this may be done without any verbal statement.

^{164.} Igros Moshe O.C. 5:38#8. See also Tosefos Maaseh Rav 52 that the Vilna Gaon skipped the Seder meal in order to eat the Afikomen before chatzos.

Conclusion of The Seder

After eating the *Afikomen*, the third cup of wine is poured and *Birchas Hamozon* is recited. If there is a *zimun* present, it is customary for the *baal habayis* to lead the bentching. ¹⁶⁵ After drinking the third cup, the *Kos Shel Eliyahu* is filled; ¹⁶⁶ others fill it at the start of the *Seder*. ¹⁶⁷ The fourth cup of wine is poured and held during the recital of *Sh'foch Chamoscha*; ¹⁶⁸ others pour the fourth cup after *Sh'foch Chamoscha*. ¹⁶⁹ It is customary to stand and open the door of the house for the recital of *Sh'foch Chamoscha*. ¹⁷⁰

The second portion of *Hallel* is then recited. If three adult males are present, the *pesukim* following, "*Hodu l'Hashem ki tov ki l'olam chasdo*" should be recited responsively as is done when *Hallel* is said in shul, with the leader of the Seder calling and the others responding. If no guests are present, the person leading the *Seder* should initiate and his wife and children should respond. ¹⁷¹ *Nusach Sephard* concludes *Hallel* at the beginning of the final paragraph "*Ye'halelucha*". ¹⁷² *Nusach Ashkenaz* recites the paragraph and conclude *Hallel* at "*Me'olam ve'ad olam ata Keil*". ¹⁷³

Hallel is followed by Perek 136 of Tehillim, known as Hallel Hagodol, which in turn is followed by the tefilla of "Nishmas Kol Chai". Nishmas is recited until the start of the final sentence at the end of "Yishtabach". Nusach Sephard follows this with the "Yehalelucha" final paragraph of Hallel; ¹⁷⁴ Ashkenazim conclude with the final bracha of Hallel, "Melech Me'hulal Be'tishbachos". ¹⁷⁵ Some Ashkenazim conclude Yishtabach with the usual bracha of "Melech Keil Chei Ha'olamim". ¹⁷⁶

PRODUCT DIRECTORY

KASHERING GUIDELINES

QUICK REFERENCE LISTS & CHARTS

MEDICINE LIST

PERSONAL CARE LIST

KASHERING & SEDER GUIDE

ADDENDA: CHOMETZ

INDEX

165. Rama 479:1.

166. Likutei Maharich "hanhagas ha'seder".

167. Kitzur Shulchan Aruch 119:1.

168. Yosef Ometz 788.

169. Chayei Odom 130:19, Aruch Hashulchan 480:2.

170. Remo 480:1, Aruch Hashulchan 480:1.

171. M.B. 479:9, Halichos Shlomo page 315.

172. S. A. 480:1.

173. M.B 480:5.

174. S.A. 480:1.

175. Bach 486, M.B. 480:5.

176. Chok Yaakov 480:4, M.B 480:5.

The fourth cup of wine is drunk, and a *bracha acharona* is recited. If one drinks less than a *revi'is*, he cannot recite a *bracha acharona* and should listen to someone else's recital. The *tefilla* of *Chasal Siddur Pesach* and the subsequent *piyutim* are sung, ending with *Chad Gadya*. *L'Shana Habaa B'Yerushalayim* is recited at the end of the *Seder*.¹⁷⁷

One should discuss the events of Yetziyas Mitzrayim and Hilchos HaPesach until he falls asleep.¹⁷⁸ However, if doing so will hamper his ability to daven the next day, he should go to bed.¹⁷⁹ Some have the custom to recite Shir Hashirim after the Seder.¹⁸⁰ Krias Shema Al Ha'mitah after the Seder consists of the first parsha of Shema and the bracha of Hamapil.¹⁸¹ If one davened Maariv before tzeis hakochavim and did not repeat Krias Shema after tzeis, all three parshiyos of Shema should be recited.¹⁸²

PRODUCT

KASHERING GUIDELINES

QUICK REFERENCE LISTS & CHARTS

MEDICINE LIST

PERSONAL CARE LIST



ADDENDA: CHOMETZ LISTS

^{177.} Many recite it after the fourth kos or after Chasal Siddur Pesach.

^{178.} S.A. 481:2.

^{179.} Siddur Ya'avetz.

^{180.} Chayei Odom 130:19.

^{181.} Rama 481:2, M.B. 481:4.

^{182.} M.B. 481:4.

HOW TO CHECK MATZOS

Rabbi Moshe Heinemann, STAR-K Rabbinic Administrator

The production of Kosher l'Pesach (KFP) matzos involves a great deal of meticulous work. The process begins with the inspection of wheat kernels to ensure that they have not been adversely affected by moisture in the air or prematurely sprouted. Grinding of the grain must be performed according to the dictates of Halacha, which precludes any pre-grind soaking of the grain and requires special preparation of the milling equipment to ensure that no contamination exists from non-Passover flour in the grinders and filters. The KFP flour is then loaded onto trucks, either pneumatically or in bags under controlled conditions, and shipped

> A bakery which has been kashered for Pesach will have already prepared special water (mayim shelanu) to be used for Pesach matzos. Hand matzah bakeries do not use regular municipal water for fear that the chemicals added to the water may affect the leavening qualities of the dough. After the dough has been mixed, rolled out and perforated the matzos go into ovens for baking. This entire process, from the time that water first comes into contact with the flour until the matzah is completely baked, takes just a few minutes. Unquestionably, on Pesach every conscientious Jew would use only matzos made under the supervision of a reliable hashgacha.

> Despite all the precautions and attention to detail by the bakeries involved in making matzos, it is possible for the consumer to purchase matzos that may still have issues. The following is a brief discussion of some problem areas. It should be noted that these problems can exist in both hand and machine-baked matzos, although they are more prevalent in the hand-baked matzos than machine-baked matzos.

1. Matzah Kefula

to the bakeries.

If there is an area on the matzah that is bent over, the doubled over portion is not Kosher l'Pesach (see Fig. 1a). One must remove and discard this area together with a one inch margin of regular matzah. This is required, even if the bent over

part is very small. However, if a matzah is bent over but the two layers do not actually touch one another, then the matzah remains kosher and removal of this area is not required (see Fig. 1b).

In handmade matzos, the dough is rolled out manually. At



Fig. 1a: Note the two layers of matzah are touching.



Fig. 1b: Note the two layers of matzah are not touching

PRODUCT DIRECTORY

KASHERING GUIDELINES

QUICK REFERENCE LISTS & CHARTS

MEDICINE LIST

PERSONAL. CARE LIST

KASHERING F SEDER GUIDE

ADDFNDA: CHOMET7

times during the rolling process, some dough may get slightly doubled over, creating a crease in the dough. As the rolling process continues, the crease gets flattened, and a noticeable line remains where the crease had been. If one finds a matzah with a line on one side of the matzah and a corresponding line on the other side, one should assume that the dough probably doubled over during the rolling process, creating the crease. Although this is not a true matzah kefula, as the creased matzah was rolled further until it had uniform thickness, it is customary to remove and discard the creased area (see Fig. 1c).



Fig 1c. Note the remnant of the crease indicated by the line.

An important difference between a true *matzah kefula* that is doubled over and a matzah that is only creased on both sides is that in the former case, the doubled over portion must be disposed of as though it were chometz as soon as it is discovered, while in the latter situation the creased matzah may be kept in one's possession. If the creased matzah is a *shaleim* (complete), one may use if for *lechem mishneh*. After reciting the *bracha*, one should put aside the creased area so it will not be eaten.

To avoid any problems on Shabbos regarding the *melachah* of *Borer*, separating, the non-kosher part of the matzah (the *kefula*) should be held in one hand and the kosher part in the other. The matzah should be broken, and the good part should be removed from the bad part. If it is a real *kefula*, it is considered to be chometz. Since one sold his chometz before Pesach, technically this *kefula* belongs to the non-Jew. One may not discard the non-Jew's chometz on Pesach, and it must be put away until the conclusion of the *chag*. If it is just a *chashash* chometz, the custom is not to discard it in the garbage. It may be placed in the non-*Pesachdig* sink after it has been broken into small pieces and washed down the drain.

2. Matzah Nefucha

During the baking of a matzah, the dough may balloon, forming a closed pocket of air akin to a blister (see Fig. 2). This blister requires special examination and handling. If the blister formed is so small that an average sized hazelnut (with its shell) cannot fit inside of the blister, between the upper and lower layers, then

the matzah is kosher. Certainly, *matzos* that have not formed any blisters but are merely uneven in appearance are kosher. *Matzos* which do not have small holes all over them should not be used.



PRODUCT

KASHERING GUIDELINES

QUICK REFERENCE LISTS & CHARTS

MEDICINE LIST

PERSONAL CARE LIST

KASHERING & SEDER GUIDE

ADDENDA: CHOMETZ

3. Underbaked Matzos

A matzah that is completely white on both sides should not be used, since it may not have been thoroughly baked. Matzah meal should be slightly brown in color, which indicates a better bake on the *matzos* that were used for the matzah meal.

4. Chipped Matzos/A Missing Shaleim

In order for *matzos* to be considered *shaleim*, complete (so they can be used for *lechem mishneh*), no more than one forty-eighth (1/48, approximately 2%) of the matzah may be missing. Hand *matzos* that are irregularly shaped are still considered whole, as long as no pieces broke off after baking.

Matzos left over from previous years that were stored in places free of chometz may be used. TIP: If your oven has been kashered for Pesach, simply put them in the oven for a few minutes so the matzos will regain their crispness.

Through our meticulous observance of the mitzvah of eating matzah, and all the other laws of Pesach, may *Hashem* soon grant our most fervent wish - the coming of *Mashiach* - so that we may once again eat our matzah together with the *Korban Pesach in Yerushalayim Ir Hakodesh*.

PRODUCT DIRECTORY

KASHERING GUIDELINES

QUICK REFERENCE LISTS & CHARTS

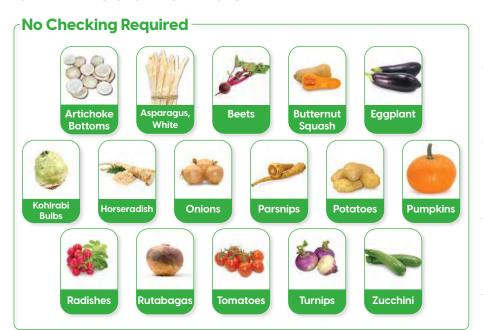
MEDICINE

PERSONAL CARE LIST

KASHERING & SEDER GUIDE

ADDENDA: CHOMETZ LISTS

STAR-K BUG CHECKING CHART



No Checking Required; Store Properly

These items should be purchased from companies that employ proper quality control and storage practices. Make sure they are properly sealed and stored in a cool, dry area. Improper storage can lead to infestation issues. No additional checking is required.





PERSONAL CARE LIST

MEDICINE LIST

PRODUCT DIRECTORY

KASHERING GUIDELINES

QUICK REFERENCE LISTS & CHARTS

KASHERING & SEDER GUIDE

ADDENDA: CHOMETZ LISTS

INDEX

Rinse Well

- 1. Wash the produce under a strong stream of water.* 2. For peppers: remove stem and surrounding area. 3. No further checking is necessary.
- * For celery stalks & peppers: scrub by hand or a vegetable brush while washing





Belgian



Grapes



Mushrooms, **Button**



Mushrooms, **Portobello**



Bell & Mini

Visual Check & Thrip Cloth

Remove triangular side leaves and use the thrip cloth method on the tops. NOTE: Many people find peeling asparagus completely like a carrot yields a tasty kosher result, with no further checking required.



Thrip Cloth Method -

- 1. Wash the produce well. (Use warm water for broccoli and cauliflower.)
- Fill a basin with warm water and add a non-toxic dishwasher detergent so the water feels "slippery."
- 3. Agitate the produce in the solution for 15 seconds.
- 4. Remove the produce and shake off excess water over the basin. Set the produce aside.
- 5. Line a colander with a thrip cloth and pour the water through it.
- 6. Place thrip cloth over a light box and check for insects.
- 7. If insects are found, repeat steps 1-6. This can be done up to 3 times. If insects are still found on the third try, the produce should not be used.



PRODUCT DIRECTORY

KASHERING GUIDELINES

QUICK REFERENCE LISTS & CHARTS

MEDICINE LIST

PERSONAL CARE LIST

KASHERING & SEDER GUIDE

ADDENDA: CHOMETZ LISTS

INDEX

Peel Properly

Rosemary

Parsley

Mites are being found in the crown and outer rind, as well as inside the blossom cups and crevices, if the pineapple is not peeled properly. The pineapple should be peeled until only yellow fruit is visible. The fruit and cutting board should be rinsed after peeling since the insects often crawl onto the cutting board. The crown and rind should not be used on decorative platters since the insects can migrate to other fruit.

Sage

Spinach



a color copy of

info@star-k.org.

this chart call

410.484.4110

or email

Watercress

Visual Check

Look for holes, webbing or insects inside the fruit. See our website for pictures and more detailed instructions. For Leeks and Scallions: Check inside tube and between leaves, as well as outside the tube for leaf-miner trails.





Mites can be









PRODUCT DIRECTORY

KASHERING GUIDELINES

Remove Peel & Rinse



found between the layers of the peel. Garlic



Note: Quinoa requires KFP certification due to concerns of being processed on chometz equipment.

1. Place quinoa in a strainer that won't allow the quinoa to fall through (approx. 15-25 mesh) 2. Shake over white paper or lightbox for approx. 30 seconds. 3. Inspect paper for insects (specifically booklice).

QUICK REFERENCE LISTS & CHARTS

> MEDICINE LIST

PERSONAL **CARE LIST**

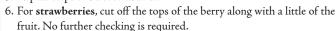
Soap Wash

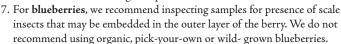


Blueberries

Strawberries

- 1. Prepare a basin of detergent solution, using at least two tablespoons of detergent per gallon of water.
- 2. Agitate the berries in the solution for 10-15 seconds.
- 3. Let the berries soak for at least one minute.
- 4. Rinse the berries well. NOTE: Strawberries must be rinsed individually under a strong stream of water.
- 5. Repeat steps 1-4 a second time.







ADDENDA: CHOMETZ LISTS

Not Recommended

Checking is not practical.













PESACH SHIURIM FOR MATZAH AND WINE FOR HEALTHY INDIVIDUALS AND THOSE WITH DIABETES OR OTHER MEDICAL CONDITIONS

PRODUCT DIRECTORY Halacha tells us how much wine and matzah one must eat at the Seder. Anyone whose healthcare providers recommend dietary modifications that affect eating matzah or wine should consult with a *rav* to find out how to follow those health recommendations within halachic guidelines.

KASHERING GUIDELINES

MATZAH

QUICK REFERENCE LISTS & CHARTS The guidelines for minimum shiurim for matzah shown below are based on the *psak* of Rav Moshe Heineman *shlit"a*. For hand matzah, these calculations are based on Pupa-Tzelem matzos, which are approximately 9 matzos/lb. Note that matzos baked by other matzah bakeries have different sizes and measurements, which will affect the amount required for a shiur as well as the carbohydrate content of that *shiur*.

Those in good health should eat the following for Achilas Matza and Afikomen:¹

MEDICINE LIST

ТҮРЕ	MINIMUM SHIUR	DIMENSIONS	CARBS (g)
Hand matzah (round)	one half (1/2) of a matzah	43.3 sq. in. ²	22
Machine matzah	one half (1/2) of a matzah	24.5 sq. in. ³	11.5-16

PERSONAL CARE LIST

KASHERING & SEDER GUIDE In the case of a <u>medical condition</u> (e.g., diabetes) which could be negatively impacted by matzah consumption, one may fulfill the mitzvah of *Achilas Matzah, Koreich* and *Afikomen* with the following:⁴

ADDENDA: CHOMETZ LISTS

¹ For Koreich, see Rabbi Mordechai Frankel's article, "Halachos of the Pesach Seder," in the Koreich section on page 161.

² This assumes the whole hand matzah (before it was broken) had a diameter of 10.5 in., which means the entire matzah has an area of 86.6 sq. in., hence, 1/2 of the matzah is 43.3 sq. in.

³ This assumes a full rectangular machine matzah is $7" \times 7"$, which means the entire matzah has an area of 49 sq. in. Hence, 1/2 of the matzah is 24.5 sq. in. (This means one could eat a piece of square matzah that is 5 in. on each side.)

⁴ This means for each mitzvah one eats the designated amount within a 4 minutes span. For example, in case of a medical condition one may eat 1/4 of a machine matzah within a four-minute span to fulfill the mitzvah of *achilas matzah*. The same amount within the same span of time should be done for *Koreich* (with a *kezayis* of *maror*) and then for *Afikomen*.

INDEX

ТҮРЕ	MINIMUM SHIUR	DIMENSIONS	CARBS (g)
Hand matzah (round)	One-quarter (1/4) of a matzah	217 sq. in. ⁵	11
Machine matzah	One-quarter (1/4) of a matzah	12.25 sq. in. ⁶	6-8

NOTE: If someone is only able to eat a total of three-quarters of the above hand or machine matza at the Seder he should eat in the following manner: Eat one-quarter of a matzah for Motzei Matzah. Following that, eat a very small amount of matzah for Koreich. Then eat one-half of a matzah for the Afikomen.⁷

If you need to know the carbohydrate amount for machine matzos, use the carbohydrate data on the nutrition facts label for a more accurate value.

The Arba Kosos (Four Cups)

A. Wine

Cup Requirements: The cup you use for the Four Cups must hold at least a *revi'is* (3.8 oz. or 112 mL).

Minimum shiur to drink for the Four Cups: One must drink at least 1.9 oz. (56 mL) for each of the Four Cups.⁸

Additional Requirements:

- The basic requirement is to drink wine with at least 4% alcohol.
- When drinking each cup, complete the shiur within 30 seconds.

B. Adjusting for Medical Concerns

If someone needs to minimize carbohydrate intake (for example, they have Type 2 diabetes), the best choice of wine is a dry red wine. These have 1g (or less) of carbohydrates per ounce of wine. At the regular *shiur*, if one drinks the minimum

PRODUCT DIRECTORY

KASHERING GUIDELINES

QUICK REFERENCE LISTS & CHARTS

MEDICINE LIST

PERSONAL CARE LIST

KASHERING & SEDER GUIDE

ADDENDA: CHOMETZ LISTS

⁵ This assumes the whole hand matzah (before it is broken) has a diameter of at least 10.5 inches, which means the entire matzah has an area of 86.6 sq. in. Hence, 1/4 of the matzah equals 21.7 sq. in. This is the minimum *shiur* for someone with a medical condition. If someone requires *shiurim* even smaller than this, or is unable to eat matzah, *Koreich* and *Afikomen*, he should consult his *rav*. For a discussion of such *shiurim*, see Rabbi Mordechai Frankel's article "Halachos of the Pesach Seder" at star-k.org/passover.

⁶ This assumes a full rectangular machine matzah is 7 in. x7 in., which means the entire matzah has an area of 49 sq. in., hence, 1/4 of the matzah equals 12.25 sq. in. (This also means that one could eat a piece of matzah that is square, each side with a length and width of 3.5 in.) This is the minimum shiur for someone with a medical condition.

⁷ In this case, before eating *Motzei Matzah* and the *Afikomen*, a person should have in mind that he is about to perform the mitzvah of eating matzah – see page 160 footnote 111.

⁸ This is the minimum *shiur*. Regarding how much of the cup one must drink *l'chatchila*, see Rabbi Frankel's article, "The Halachos of the Pesach Seder," in the *Four Cups* section beginning on page 154.

of 1.9 oz., they will only consume about 2 g of carbohydrates per cup. If one with type 2 diabetes is not able to drink alcohol, the best option is diluted grape juice.

People taking insulin or sulfonylureas (e.g., glimepiride, glipizide, or glyburide) for their diabetes must consult with their healthcare provider before drinking wine, as these medications are more likely to cause hypoglycemia when a person has consumed alcohol.

If one is taking medications that should not be taken with alcohol, they must avoid wine at the Seder and drink grape juice instead. Do not stop any medication in order to drink wine at the Seder without consulting your healthcare provider. Those with alcohol use disorder who are abstinent from alcohol must not drink wine at the Seder. In all cases, consult your rav for guidance.

C. Diluting Wine with Grape Juice and Water

Higher carbohydrate wine may be diluted in the maximum ratios listed below. These ratios allow the wine to retain enough of its properties to qualify it being used for the Four Cups:

WINE	GRAPE JUICE	WATER
1/3	2/3	-
1/3	1/3	1/3
1/3	-	2/3 (see NOTE below)

NOTE: The diluted wine must contain at least 4% alcohol. If there is a health issue, it is advisable to start with wine that has at least 12% alcohol, then dilute it to 4% alcohol by adding up to 2 parts water to 1 part wine (i.e., a ratio of 2:1). 10 When diluting to have 1/3 wine in your cup, you will consume slightly more than 0.6 oz. wine per kos. This is about 2.6 oz. for all four cups. This is assuming you drink 1.9 oz. from a 3.8 oz. cup. When using dry red wine, this is less than 1g of carbohydrates per kos.

D. Grape Juice and Diluted Grape Juice

Although drinking wine is preferable for someone with no medical concerns, when it is necessary for medical reasons, a person should drink grape juice. The minimum shiur (1.9 oz. from a 3.8.oz. cup) of regular Kedem grape juice has about 9g of carbohydrates. If pure grape juice is not acceptable due to medical needs, diluted grape juice should be used. If using Light Grape Juice, it should not be further diluted. The minimum shiur (1.9 oz. from a 3.8 oz. cup) of Light Kedem Grape Juice has about 6g of carbohydrates.

KASHERING GUIDELINES

QUICK REFERENCE LISTS & CHARTS

MEDICINE LIST

PERSONAL CARE LIST

KASHERING F SEDER GUIDE

ADDFNDA: CHOMETZ

PRODUCT DIRECTORY

This is to fulfill the obligation of wine. If one cannot drink wine, he can fulfill his obligation with grape juice. This is discussed further below, in Section D.

¹⁰ If the alcohol content is 9%, then dilute it with less than 55% water.

GR	APE JUICE	WATER

51% or more (i.e., more than half)

49% or less (i.e., less than a half)

Ideally, this mixture should be prepared before Yom Tov to allow for the most diluted concentration of grape juice that can be used for the Four Cups. In a dedicated container, prepare 16 oz. of grape juice and 15 oz. of water. This mixture will provide enough grape juice for the Four Cups for both Seder nights, assuming your Seder cups are the minimum 3.8 oz. size. Drinking the minimum shiur (1.9 oz.) of this mixture equals about 4.5g of carbohydrates.

E. Egg Matzah

Matzah made with more than just flour and water is known as "egg matzah." Egg matzos can include eggs, fruit juice, honey, seasonings, among other ingredients. According to Ashkenazic practice, they may not be eaten on Pesach except by those who are sick or elderly. These include "Kosher for Passover" Egg Matzah Crackers and Egg Matzah Tams.

Although it is permissible for those who are ill or elderly to eat these products on Pesach, they may not be used to fulfill the obligation to eat matzah at the Seder. Medical conditions that may necessitate eating egg matza on Pesach are gastrointestinal conditions and eating disorders. Unless there are other complicating factors, people with diabetes would not benefit from choosing to eat egg matzah instead of regular matza. Consult with your rav.

F. Sugar Substitutes

Powdered Equal, Splenda, and NutraSweet sold year-round are NOT Kosher for Passover, and may not be used on Pesach. For a list of Kosher for Passover sugar substitutes available in stores, see page 22.

STAR-K thanks Mrs. Brendel Plonka, MS, RDN, CDCES, CNSC for her invaluable assistance with this article. Brendel provides medical nutrition therapy for adults and children in her private practice. She can be reached at brendelplonkardn.com.

PRODUCT

KASHERING GUIDELINES

QUICK REFERENCE LISTS & CHARTS

MEDICINE LIST

PERSONAL CARE LIST

KASHERING & SEDER GUIDE

> ADDENDA: CHOMETZ LISTS

ADDENDUM I

2025 CHOMETZ LISTING MEDICATIONS I VITAMINS I SUPPLEMENTS

MAY/DO CONTAIN CHOMETZ

PRODUCT
DIRECTORY

- KASHERING GUIDELINES
- QUICK REFERENCE LISTS & **CHARTS**
- MEDICINE LIST
- PERSONAL CARE LIST
- KASHERING & SEDER GUIDE
- ADDENDA: CHOMETZ LISTS

INDEX

- Abilify Maintena (Otsuka)
- * Advil Junior Strength Chewable Tablets (Haleon)
- * Afinitor Imprint NVR; D2, D3, D5 (Novartis)
- * Alimta Inj. (Lilly)
- * Alka Seltzer Heartburn (Bayer)
- * Alka-Seltzer Gold (Bayer)
- * Alka-Seltzer Plus Severe Cold & Cough (Bayer)
- * Alka-Seltzer Plus Severe Cold & Flu (Bayer)
- * Alka-Seltzer Plus Severe Cold Powerfast Fizz (Bayer)
- * Alloderm, Select (Allergan)
- * Alprazolam ODT (Endo)
- * Alprolix (Genzyme-Sanofi)
- * Amlodipine/Valsartan HYCLZ Tablets (Lupin)
- * Amoxicillin / Clavulanate Tablets [Made in Austrial (Sandoz)
- * Amoxicillin / Clavulanate Chewable Tablets [Made in Austria] (Sandoz)
- * Amoxicillin / Clavulanate ER Tablets [Made in Austria] (Sandoz)
- * Aquadeks Chewable Tablets (Allergan)
- * Aquadeks Pediatric Liquid (Allergan)
- * Aricept Film Coated Tablets (Eisai)
- * Aricept Orally Dissolving Tablets (Eisai)
- * Aripiprazole Orally Disintegrating Tablets
- (ScieGen)
- * Artia (Allergan)
- ^t Ascriptin (Novartis)
- * Astagraf XL Capsules (Astellas)
- Atelvia (Allergan)
- Atorvastatin Calcium Tablets (ScieGen)
- * Avanafil Tablet (Camber)

- Aveeno Baby Calming Comfort Bath (Kenvue)
- * Aveeno Baby Cleansing Therapy Moisturizing Wash (Kenvue)
- * Aveeno Baby Eczema Therapy Moisturizing Cream (Kenvue)
- * Aveeno Baby Eczema Therapy Nighttime Balm (Kenvue)
- * Baby Organic Soothing Gel Daytime, Nighttime (Hyland's)
- * Baby Organic Soothing Drops Daytime, Nighttime (Hyland's)
- * Banzel Oral Suspension (Eisai)
- Bayer Rapid Relief (Bayer)
- Benefiber Chewables (Haleon)
- Benefiber Healthy Shape (Haleon)
- Benefiber Original (Haleon)
- Benefiber Prebiotic Caplets (Haleon)
- Benefiber Prebiotic Fiber Supplement (Haleon)
- Brilinta (AstraZeneca)
- Butalbital/Aspirin/Caffeine (Allergan)
- Byooviz (Biogen)
- Calcitriol Capsules (Teva)
- Calms, Calms Forte [Tablets] (Hyland's)
- Carbamazepine Tablet, ER (Northstar)
- Cavilon Extra Dry Skin Cream (3M Skin)
- Cefixime Capsule (Lupin)
- Cetaphil Eczema Flare Up Cream (Galderma)
- Cetaphil Eczema Itch Relief Gel (Galderma)
- Cholestyramine/Suc Powder for Suspension (Zydus)
- Clarinex Reditab (Merck)
- Claritin Chewable Tablets (Bayer)
- Claritin Redi-Tabs (Bayer)
- * Clonazepam ODT (Teva)

* Products on this page are NOT Kosher for Passover

MEDICATIONS | VITAMINS | SUPPLEMENTS

MAY/DO CONTAIN CHOMETZ

* Clopidogrel (Camber)	* Fluoxetine HCl (Lupin)
* Clopidogrel Tablets (Amneal)	* Fluoxetine Tablets (ScieGen)
* Clopidogrel Tablets (ScieGen)	* Forteo (Lilly)
* Clozapine ODT Tablets (Teva)	* Fycompa (Eisai)
* Colon Care Caps (Yerba Prima)	* Gabapentin (Cipla)
* Colon Care Formula (Yerba Prima)	* Gabapentin Capsule (Camber)
* Comtan (Novartis)	* Gabapentin Capsule (Ascend)
* Cortizone-10 Cooling Relief Gel (Chattem)	* Gabapentin Tablets (ScieGen)
* Cortizone-10 Intensive Healing Eczema Care Lotion (Chattem)	* Gabapentin Tablets (Zydus)
* Cortizone-10 Quick Shot (Chattem)	* Gaviscon Xtra Strength Cool Mint (Haleon)
* Cortizone Poison Ivy Relief Pads (Chattem)	* Generess Fe (Allergan)
* Crexont (Amneal)	* Gilenya (Novartis)
* Culturelle Kids Probiotic + Fiber Packets	* Glyxambi (Boehringer Ing.)
(i-Health)	* Gold Bond Anti-Itch Lotion (Chattem)
* Cymetra (Allergan)	* Gold Bond Diabetic Dry Skin Relief Lotion (Chattem)
* Daily Fiber Capsules (Yerba Prima)	* Gold Bond Eczema Hand Cream (Chattem)
* Daily Fiber Formula (Yerba Prima)	* Gold Bond Medicated Eczema Relief Cream
* Dalvance (Allergan)	(Chattem)
* Droxidopa (Lupin)	* Gold Bond Pain & Itch Relief with Lidocaine
* Droxidopa (Camber)	(Chattem)
* Droxidopa Capsules (ScieGen)	* Gold Bond Psoriasis Relief Cream (Chattem)
* Eczema Care (CVS)	* Gold Bond Ultimate Diabetic's Dry Skin Relief Hand Cream (Chattem)
* Eltrombopag Olamine (Amneal)	* Gold Bond Ultimate Eczema Relief Cream
* Emtricitabine /Tenofovir (Lupin)	(Chattem)
* Enbrel (Amgen)	* Goody's Cool Orange Headache Powder
* Escitalopram Oxalate Oral Solution (Amneal)	(Prestige Brands)
* Estrostep Fe Inert pill (Allergan)	* Goody's Mixed Fruit Blast Powder (Prestige
* Evekeo ODT (Arbor)	Brands)
* Exemestane Tablets (Zydus)	* Graceful Age Gummies [Not Kosher] (Hyland's)
* Exemestane Tablets, USP 25mg (Breckenridge)	* Grastek (Merck)
* Ezetimibe, Ezetimibe/Simvastatin Tablets (Amneal)	* Grifulvin V[Wheat] (Organon)
* Farydak (Novartis)	* Griseofulvin Ultramicrosize Tablet [Wheat] (Amneal)

PRODUCT DIRECTORY

KASHERING GUIDELINES

QUICK REFERENCE LISTS & CHARTS

> MEDICINE LIST

PERSONAL CARE LIST

KASHERING & SEDER GUIDE

> ADDENDA: CHOMETZ LISTS

> > INDEX

* Ferrex 28 Tablets (Breckenridge)

Kosher Gelatin] (Bayer)

* Flintstones Vitamin Gummies [Wheat, Not

* Humira (Abbvie)

* Hydrochlorothiazide Tablets (Teva)

MEDICATIONS | VITAMINS | SUPPLEMENTS

MAY/DO CONTAIN CHOMETZ

	* Icy Hot Advanced Pain Relief Cream	* Meta Fiber Wafers (P&G)
PRODUCT DIRECTORY	(Chattem)	* Meta Health (P&G)
	* Icy Hot Lidocaine Cream (Chattem)	* Metafolbic Plus RF Caplets (Breckenridge)
DIRECTOR	* Irbesartan Tablets (Lupin)	* MetaMucil Fiber Thins Wafers [Apple,
	* Isentress Chewable Tablet (Merck)	Cinnamon, Chocolate] Wheat (P&G)
	* Kaitlib Fe Chewable Tablets (Lupin)	* Methylergonovine Maleate Tablet (Amneal)
KASHERING GUIDELINES	* Kazano [Disc] (Takeda)	* Metoclopramide HCl (Lupin)
COIDELINES	* Lamotrigine OD Tablets (ScieGen)	* Minastrin 24 Fe [624] (Allergan)
	* Lamotrigine ODT (Endo)	* Minastrin 24 Fe [Brown placebo] (Abbvie)
QUICK	* Lamotrigine Tablets (Lupin)	* Montelukast Chewable Tablets (Merck)
REFERENCE LISTS &	* Lanso ODT (Dexcel)	* Montelukast Chewable Tablets (Apotex)
CHARTS	* Lanzoprazole ODT DR (Northstar)	* Montelukast Sodium Chewable (Lannett)
	* Layolis Fe (Allergan)	* Montelukast Sodium Chewable Tablets (Amneal)
	* Lazcluze (Janssen)	* Montelukast Sodium Chewable Tablets
MEDICINE LIST	* Lenvima (Eisai)	(Macleods)
	* Levothyroxine Sodium (Lupin)	* Montelukast Sodium Tablets (Camber)
	* Levothyroxine Sodium (Amneal)	* Motrin, Children's Chewable Grape, Dye-Free Grape (Kenvue)
	* Levothyroxine Sodium (Amneal)	* Muscle Therapy w/ Arnica Gel [New Formula]
PERSONAL CARE LIST	* Lioresal [Wheat Starch] (Amneal)	(Hyland's)
	* Lisdexamfetamine Table, Chewable (Camber)	* NA/EE.Fe (Minastrin AG) (Allergan)
	* Lisinopril (Glenmark)	* NatureMade VitaMelts [Wheat] (NatureMade)
KASHERING	* Lisinopril Tablets (Ascend)	* Neosporin Eczema Essentials (J & J)
& SEDER GUIDE	* Lisinopril Tablets (Lupin)	* Nesina [Disc] (Takeda)
	* Livdelzi Capsule (Gilead)	* Nitisinone Capsule (Endo)
	* L-Methylfolate Forte Capsules (Breckenridge)	* Nivolumab (BMS)
ADDENDA:	* Lo Loestrin Fe (Allergan)	* Novoeight RT (Novo Nordisk)
CHOMETZ LISTS	* Losartan Potassium (Northstar)	* Noxafil Oral Suspension (Merck)
	* Lurasidone HCL (Lupin)	* Odansetron ODT (Northstar)
	* Lurasidone HGCl (Camber)	* Olanzapine ODT (Lannett)
INDEX	* Lyvispah (Baclofen oral granules (Amneal)	* Olanzapine Oral Dis Tablets (Macleods)
INDEX	* Maalox Advanced Maximum Strength (Haleon)	* Olanzapine Orally Disintegrating Tablets
	* Mavenclad [Sorbitol] (Serono)	(Apotex)
	* Mekinist (Novartis)	* Olanzapine Tablets (Macleods)
	* Mentholatum Lidocaine Cool (Menthltm)	* Olanzapine ODT (Teva)
	* Mentholatum Lidocaine Heat (Menthltm)	* Olumiant (Lilly)

MEDICATIONS | VITAMINS | SUPPLEMENTS

MAY/DO CONTAIN CHOMETZ

* Omeprazo	le 20 Mg (ODT (Dexcel)

- * Omeprazole Capsule (Horizon)
- * Omeprazole Capsule, DR (Northstar)
- * Omeprazole Delayed-Release Capsules (Apotex)
- * Ondansetron Oral Solution [Generic for Zofran] (Amneal)
- * Onureg (Celgene)
- * Opdivo (BMS)
- * Orapred (Concordia)
- * Orilissa (Abbvie)
- * Oseltamivir Capsule, Suspension (Lannett)
- * Oseni [Disc] (Takeda)
- * Oxybutynin ER Tablet (Lannett)
- ' Pantoprazole DR Tablet (Aphena)
- * Pantoprazole Sodium DR Tablet (Horizon)
- * Pantoprazole, DR (Northstar)
- * Pedia-Lax Probiotic Chewable Tablets (Prestige Brands)
- * Phenelzine Sulfate Tablet (Lupin)
- * Phenelzine Sulfate Tablets (Gavis)
- * Piqray (Novartis)
- Pomalyst (Celgene)
- * Posaconazole Oral Suspension (Merck)
- * Pramipexole (Camber)
- * Pramipexole DiHCl, ER (Northstar)
- * Pramipexole Dihydrochloride Tablets (ScieGen)
- * Prasugrel (Lupin)
- * Prasugrel Tablets (Apotex)
- * Prasugrel Tablets (Amneal)
- * Pravastatin Sodium Tablet (Northstar)
- * Prednisolone Sodium Phosphate ODT (Prasco)
- * Pregabalin (Camber)
- * Pregabalin ER Tablets (ScieGen)
- * Prevacid Solutabs (Takeda)

- * Prid Salve, Reformulated (Hyland's)
- * Prograf Granules, Tablets (Astellas)
- * Promacta (Novartis)
- * Qulipta Tablet (Abbvie)
- * Ragwitek (Merck)
- * Rapaflo (Allergan)
- * Remeron Sol-Tab Orally Disintegrating Tablets (Merck)
- * Retevmo (Lilly)
- * Rinvoq (Abbvie)
- * Risperidone ODT (Endo)
- * Risperidone Tablets (Zydus)
- * Ritonavir Tablets (Camber)
- * Rizatriptan Benzoate ODT Tablets (Breckenridge)
- * RoflumilastTablet (Camber)
- * Saphris (Abbvie)
- * Saphris [5,10] (Allergan)
- * Sapropterin DHCl (Northstar)
- * Savaysa (Daiichi Sankyo)
- * Secale Cornutum (Rye) pellets (Boiron)
- * Sevelamer Carbonate for Oral Suspension (Amneal)
- * Sevelamer Carbonate Tablet (Northstar)
- * Silodosin Capsule (Lupin)
- * Silodosin Capsules (Amneal)
- * Silodosin Capsules (Camber)
- * Singulair Chewable Tablets (Merck)
- * Soluble Fiber Capsules (Yerba Prima)
- * Soluble Fiber Formula (Yerba Prima)
- * Sovaldi Pellets [150 mg, 200 mg] (Gilead)
- * Sovaldi Tablets (Gilead)
- * Sporanox Oral Solution (Janssen)
- * Stalevo Imprint LCE; 50,75, 100, 125, 150, 200 (Novartis)

PRODUCT

KASHERING GUIDELINES

QUICK REFERENCE LISTS & CHARTS

> MEDICINE LIST

PERSONAL CARE LIST

KASHERING & SEDER GUIDE

> ADDENDA: CHOMETZ LISTS

MEDICATIONS | VITAMINS | SUPPLEMENTS

MAY/DO CONTAIN CHOMETZ

PRODUCT
. KODOO!
DIDECTORY

KASHERING

GUIDELINES

QUICK

LISTS &

CHARTS

MEDICINE

PERSONAL

CARE LIST

KASHERING

& SEDER

LIST

REFERENCE

- * Strattice (Allergan)
- * Stye Stye Sterile Lubricant Eye Ointment [Wheat] (Prestige Brands)
- * Sunitinib M Capsule (Northstar)
- * Sunlenca (Gilead)
- * Suprax Capsule, Chewable Tablet (Lupin)
- * Tambrecta (Novartis)
- * Tamoxifen Tablet (Zydus)
- * Tegretol Imprint T;10, 200, 400 (Novartis)
- * Tekturna HCT Imprint NVR; LCI, CVI, CLL, CVV (Wheat) (Novartis)
- * Telmisartan and Amlodipine Tablets (Lupin)
- * Telmisartan Tablets (Zydus)
- * Telmisartan/HCTZ Tablets (Lupin)
- * Temozolomide Capsule (Lannett)
- * Teriparatide Solution (Prasco)
- * Ticagrelor (Amneal)
- * Tradjenta (Boehringer Ing.)
- * Trintellix 5, 10, 15, 20 (Takeda)
- * Trulicity Inj (Lilly)
- * Ubrelvy [50, 100] (Allergan)
- * Ubrelvy Tablet (Abbvie)
- * Unisom Sleepmelts (Chattem)
- * Unisom Natural Nights Nighttime Sleep Strips (Chattem)
- * Uptravi (Actelion)
- * Uroxatral Tablets (Concordia)

- * Valcyte Powder for Solution (Genetech)
- * Valsartan Tablet (Camber)
- * Venlafaxine HCl Tablets (Zydus)
- * Venlafaxine HCl Tablets (Ascend)
- * Viberzi [50, 75] (Allergan)
- * Viread Oral Powder (Gilead)
- * Vyvanse Chewable Tablets (Takeda)
- * Welireg Tablets (Merck)
- * Wymzya Fe (Lupin)
- * Xarelto Oral Suspension (Janssen)
- * Yervoy Inj (BMS)
- * Zepatier Tablets (Merck)
- * Zileuton ER Tablets (Lupin)
- * Zileuton, ER (Northstar)
- * Zolmitriptan OD Tablets (Zydus)
- * Zolmitriptan Orally Disintegrating Tablets (Macleods)
- * Zolpidem Tartrate ER Tablets (Lupin)
- * Zolpidem Tartrate Sublingual (Endo)
- * Zurzuvae (Biogen)
- * Zyrtec Allergy Dye-Free Chewables (Kenvue)
- * Zyrtec, Children's Allergy Dye-Free Chewables for ages 2+ (Kenvue)
- * Zyrtec, Children's Allergy Dye-Free Chewables for ages 6+ (Kenvue)

ADDENDA: CHOMETZ LISTS

ADDENDUM II

LIST OF COMMON INGREDIENTS **DERIVED FROM CHOMETZ**

The following are common ingredients that are or may be derived from chometz:

* Amino Peptide Complex	* Oat Extract
* Amp-Isostearoyl Hydrolyzed Wheat Protein	* Oat Flour
	* Phytosphingosine Extract
* Avena Sativa (Oat) Kernel Flour	* Prolamine
* Avena Sativa Flour	* Secale Cereal (Rye) Seed Flour
* Avena Sativa Kernel Protein	* Sodium C8-16 Isoalkyl Wheat Protein
* Barley Extract	Sulfonate
* Beta Glucan	* Sodium Lauroyl Oat Amino Acids
* Cyclodextrin	* Steardimonium Hydroxypropyl
* Dextrin	Hydrolyzed Wheat Protein
* Dextrin Palmitate	* Triticum Vulgare (Wheat) Flour Lipids
* Disodium Wheat germamido Peg-2	* Triticum Vulgare (Wheat) Germ Extract
Sulfo	* Triticum Vulgare (Wheat) Germ Oil
* Hordeum Vulgare Extract	* Triticum Vulgare (Wheat) Gluten
* Hydrolyzed Malt Extract	* Triticum Vulgare (Wheat) Starch
* Hydrolyzed Oat Flour	* Wheat Amino Acids
* Hydrolyzed Vegetable Protein	* Wheat Bran Extract
* Hydrolyzed Wheat Flour	* Wheat Germ Extract
* Hydrolyzed Wheat Gluten	* Wheat Germ Glycerides
* Hydrolyzed Wheat Protein	* Wheat Germ Oil
* Hydrolyzed Wheat Protein Pg-Propyl Silanetriol	* Wheat Germamidopropyl Ethyl Dimethyl Sulfate
* Hydrolyzed Wheat Protein/ PVP Crosspolymer	* Wheat Germamidopropalkonium Chloride
* Hydrolyzed Wheat Starch	* Wheat Germamidopropyldimonium
* Hydroxypropyltrimonium Hydro Wheat Protein	Hydroxypropyl Hydrolyzed Wheat Protein
* Malt Extract	* Wheat Protein
* Maltodextrin	* Wheat Sphingolipids
* Oat Beta Glucan	* Yeast Extract

PRODUCT

DIRECTORY

KASHERING **GUIDELINES**

QUICK REFERENCE LISTS & **CHARTS**

> MEDICINE LIST

PERSONAL **CARE LIST**

KASHERING & SEDER GUIDE

ADDENDA: CHOMETZ LISTS

INDEX

INDEX

PRODUCT DIRECTORY

KASHERING GUIDELINES

QUICK REFERENCE LISTS & CHARTS

MEDICINE LIST

PERSONAL **CARE LIST**

KASHERING & SEDER GUIDE

ADDENDA: CHOMETZ

A	Body Wash 49
	Bikur Cholim 13
Addendum 176, 181	Brachos (Pesach Foods) 67
AdinaB 145	Broiler 33
Advil 48, 86, 89	Buckwheat 66
AirBNB 44	Bugs 169
Air Freshener 7, 28	Bugo 10)
Alcohol 7, 28	C
Alcoholic Beverages 7, 26	Candy 8
Allergy 48, 172	Canola Oil 66
Almond Milk 8, 52	Can Opener 40, 59
Aluminum Foil 8, 19, 28, 29	Caterers 8
Ammonia 8, 28	Cat Food 53
Amway 11	Charcoal Briquettes 9, 28
Antacids 48	Cheesecloth 9, 28
Anti-Perspirants 49, 128	Children. See Baby
Apple Sauce/Fruit Pouches 8	China 38
Appliance Companies 75	Cholim 78, 172
Arba Kosos 154, 173	Chometz
В	After Pesach 72
	Burning 4
Baby	Chometz Gamur 63
Bottle 8, 40	Cosmetics 125
Cereal 8, 52, 64	Ingredients in Cosmetics 181
Food 8, 52	Medication 176
Formula 51, 80 High Chair 40	Chronic conditions 79
Powder 8, 28	Cleansers 11
Wipes 8, 28	Cocoa 9, 28
Bakery Products 8	Coconut Products 9
Baking Powder 8	Coffee 9
Baking Soda 8, 28	Coffeemaker 40, 59
Balloons 8, 28	Cold, Allergy & Decongestants 48
Band-Aids 8, 28	Community Food Services 10
Barbeque Grill 36, 59	Conditioner 49, 136
Bath Treatment 8	Contact Lens Solution 10, 28
Beans 66	Cooktop
Beer 63,72	Electric 34
Benadryl 48, 92	Gas 34
Bird Food 55	Glass-Ceramic 35
Bite Plates 10, 40	Induction 36
Bleach 8, 9, 28	Corelle 39,59
Blech 40	Cosmetics 125, 144, 145
Blender 59	Halachos 123
Blush 8, 28,126	Countertops
Baby Powder 8, 28	Corian 38
	Granite Composite 38

Marble 39 Flax Seed 9, 22 Metal 39 Food Processor 40 Plastic/Formica 38 Foot Care 137 Porcelain Enamel 38 Formula. See Baby Four Cups. See Arba Kosos Quartz 38 Silestone 38 Freezer 40 Stainless Steel 39 Fruit 8, 169 PRODUCT DIRECTORY Wood 39 G Crayola 10 Creams 49, 126 Gastrointestinal Remedies 48 Gecko Food 55 Cumin 66 Glasses, Drinking 39 **KASHERING** GUIDELINES D Gloves, Rubber 13, 28 Dairy Products 10, 24 Glue 13, 29 Dental Floss 10, 28 Grape Juice 13, 154, 174 Denture Care 127 Grater 40, 60 QUICK REFERENCE Dentures 40,60 Grates 34 LISTS & **CHARTS** Deoderants 49, 128 Grill 36 Dextrose 66 H Diabetic Diluting Wine 173 Hagola 31 MEDICINE Matzah Chart 172 Hair Care 49 Dishwasher 40 Hemp Seed 13, 29 Dishwashing Soap 9, 22 Honey 13 Dramamine 40, 98 Horseradish 13 Dog Food 54 Hotels 44 PERSONAL **CARE LIST** Drip Pan 34 Hospitals 13 Hydrogen Peroxide 13, 29 E Eggs 11, 28 KASHERING Ice 13, 29 Electrolytes 51 & SEDER GUIDE Enfacare 51 Ice Cream 13 Enfamil 51 Illness 78, 172 Ensure 50 Immersion Blender 42, 60 Erev Pesach on Shabbos 146 Infant. See Baby ADDENDA: CHOMETZ ES-GE Cosmetics 144 Insect/Rodent Bait 13, 29 LISTS Exhaust Fans 33 Instant Hot Device 41 Isomil 51 Eye Cosmetics 128, 144, 145 Eyedrops 11, 28 INDEX F Juices 14, 29 Face Powder 28, 144, 145

Facial Care 132, 144-145 Fever Reducers 48 Finger Paints 11 Fish Food 54

PRODUCT	K Kashering 31, 43, 46 Cannot be Kashered 42 Kashering Checklist 40 Ketchup 11 Kezayis 157, 172 Kitniyos 27, 66	Motrin 48, 107, 108 Mouthwash 49, 123, 141 MSG 66 N Nail Products 15, 144 Nutritional Supplements 50-51, 86 Nuts 15, 29
DIRECTORY	Kosherization See Kashering $oldsymbol{\mathrm{L}}$	O
KASHERING GUIDELINES	Lactaid 15 Libun 31 Light Box 41 Lip Products 137	Oil Avocado 15 Coconut 9 Grapeseed 15 Mineral 15
QUICK REFERENCE LISTS & CHARTS	Liquor 70 Lotions 126 M Makeup 138, 144, 145	Olive 15 Spray 19 Ointments 49 Orange Juice 19 Oven
MEDICINE LIST	Maltodextrin 64, 66 Matzah 14 Brands 14 How To Check 166 Oat 14	Cleaner 19 Hoods 33 Kashering 32, 46
PERSONAL CARE LIST	Seder 157 Shiur 157, 172 Mayonnaise 14, 64, 73 Meat 14	P Pain Reliever 48 Paper/Plastic Disposables 19 Parchment Paper 20 Pediasure 50
KASHERING & SEDER GUIDE	Mechush 79 Medicine Baby/Children 86 Halachos 78 Medication List 88	Pediatric Supplements 51 Perfume 123, 142, 144 Personal Care 125, 144, 145 Pet Food 53 Pets 53
ADDENDA: CHOMETZ LISTS	Quick-Pick 48 Metal Goblet 41 Polish 20 Wine Tray 41 Milk 8, 10, 24, 29	PicNTell 144 Pitchers 42 Plastic, Disposable 19 Polish Furniture 29
INDEX	Almond 8, 52 Coconut 9, 52 Lactaid 15 Soy 22, 52 Millet 55, 66 Mineral Oil 15, 29 Mixer 41, 59	Nail 29 Shoe 20, 29 Silver/Metal 20 Poly-Vi-Sol 51 Prepared Food 21 Pump Pot 41 Pyrex 42, 61

R	T	
Raisins 21, 169, 171	Tablecloths 20,42	
Real Chometz 63	Tea Bags 22	
Refrigerator 41	Teflon 42	
Rice 27, 66	Tevilas Keilim 58	
Cereal 52	Thick-It 51	
Rubber Bands, Orthodondic 21	Times, Erev Pesach 4, 47	PRODUC
Rubbing Alcohol 21	Tolaim (Bugs) 169	DIRECTOR
C	Toothpaste 49, 142	
S	Toveling 58	
Safety Tips (Kashering) 46	Towel 42	
Salmon 26	Tuna 22, 26	KASHERIN
Salt 21, 30	Tylenol 48, 88, 120	GUIDELINE
Saphyre By Tova 144	X 7	
Sauces/Dips 21	\mathbf{V}	
Scouring Pads 21, 30	Vegetables 22-23, 27, 30, 169	QUIC
Seder 150	Vinegar 23, 65, 74	REFERENC LISTS
Seltzer 22, 30	Vitamin C 66	CHART
Shabbos Mode 75	***	
Shaklee 11, 144	W	
Shampoo 49, 136	Warming Drawer 33	MEDICIN
Sheimos 69	Washes (Soap) 49, 142	LIS
Silly Putty 10	Washing Cup 42, 62	
Similac 51	Water 23, 30	
Sinks	Water Coolers 42	
China 38	Water Filter 42	PERSONA
Corian 38	Wax Paper 23	CARE LIS
Granite 38	Webinar 4, 186	
Kashering 38	Whipped Topping 23	
Porcelain 38	Wine, Shiurim 154, 173	KASHERIN
Stainless Steel 38	\mathbf{Z}	& SEDE
Smoothie Machine 41	Zmanim 4, 47	GUID
Soap 49, 142	Zanamin 4, 47	
Soy Milk 22, 52		
Spices & Seasonings 22		ADDENDA
Sponges 21 STAR-D P 25		CHOMET LIST
STAR-S for Sephardim 27		
STAR-S for Sephardim and Ashkenazim 26		
STAR-S Non-Kitniyot 26		
Static Cosmetics 145		INDE
Stoneware 42		
Store Information 70		
Sugar		
Brown/Other 22		
Granulated 22, 30		

Substitutes 22 Sunscreen 143



STAR-K's MONTHLY

TELEKOSHER CONFERENCE PROGRAM

Hosted by

RABBI ZVI GOLDBERG

Join our **Pesach Products Webinar - SPECIAL EDITION**

On Thursday, March 27, 2025, 12 Noon ET

Contact us at **webinar@star-k.org** to receive signup info

If you missed it:

All webinars are archived at vimeo.com/channels/7215O3 and at star-k.org/videos



The Chesed Fund and Project Ezra invite the entire community to the



Harry A. & Lillian Frid, コ"ツ

Annual Baltimore Converte

BURNING

Pimlico Race Course Clubhouse Parking Lot See driving directions below:

Friday, April 11, 2025 | 7:00 - 11:30 AM sharp

NOTHING WILL BE ACCEPTED AFTER 11:30AM

WITH MUCH APPRECIATION

to City Councilman Isaac "Yitzy" Schleifer for making this year's event free to the public!

FOOD DONATION DRIVE - Non-perishable items will be collected for distribution in the Park Heights community.

FOOD TRASH ONLY! Please be considerate; burn chometz, not plastic. If you wish to burn wrapped chometz, wrap it in paper bags - not plastic, not styrofoam, not aluminum foil. When plastic burns, it releases toxins which harm those present and the environment. Please do not attempt to burn frozen food items.

CLOSED CANS AND BOTTLES can explode when placed in the fire. You must put them in the provided dumpsters.

PLEASE RECYCLE - Designated dumpsters will be available.

BULK TRASH, such as furniture, appliances, etc., **WILL NOT BE ACCEPTED.** Food garbage can be placed in our dumpsters.

Easy Directions to Pimlico Race Course Clubhouse

Parking Lot:

- Head southeast down Park Heights Avenue, passing the Park Heights JCC on your right.
- 2. Proceed through the intersection at Northern Parkway, and continue through the intersection at West Rogers Avenue.
- 3. Make a left at the next light, onto Hayward Avenue.
- Make the next right at Maple Avenue, into the Pimlico Parking Lot.



STAR-K KOSHER CERTIFICATION

A non-profit agency representing the kosher consumer in promoting kashrus through education, research and supervision

KASHRUS KURRENTS SUBSCRIPTIONS

\$10 (USD) annually for 4 issues - USA & Canada \$15 (USD) annually for 4 issues - Overseas

is also available online at

www.star-k.org/kashrus-kurrents.

To receive an email when the most recent issue has been uploaded, please send your request to **kashruskurrents-subscribe@star-k.org**.

(*The STAR-K Passover Guide* is not included in your subscription. It is available for purchase in Jewish bookstores after Purim.)

NAME		
ADDRESS		
CITY	_STATE	_ZIP
PHONE		

Please send your tax deductible checks made payable to:

KASHRUS KURRENTS c/o STAR-K Certification, Inc 122 Slade Avenue, Suite 300 Baltimore, MD 21208-4996

STAR-K's

INSTITUTE OF HALACHAH

Directed by

RABBI MORDECHAI FRANKEL

Email your shailos to

halachah@star-k.org

or call

410.484.4110 x 238

Monday-Thursday: 2 - 5 p.m. Friday: 11 a.m. - 2 p.m.

Feel free to leave a message at any time and Rabbi Frankel will call you back.

STAR-K PROGRAMS & CONSUMER SERVICES

STAR-K promotes *kashrus* worldwide through ongoing education, research, outreach to the kosher consumer and supervision of kosher manufacturers. See below for highlights of our many initiatives, programs, and publications.

- STAR-K website go to star-k.org for kosher lists, articles, appliance info, letters of certification, and much more
- STAR-K mobile app available on iTunes and Google Play stores
- Annual Kashrus Training Programs held at our Baltimore office, these include our upcoming Foodservice Mashgiach Training Program July 21-23, 2025 and Kashrus Training Program July 28-31, 2025
- Ask the Rabbi archive of halachic questions in Q&A format, available both on our site and mobile apps, and at baltimorejewishlife.com
- Bug Checking Information continually updated charts, checking methods and instructional videos available at star-k.org/checking or checkforinsects.com
- Consumer Kosher Hotline use our contact form at star-k.org/contact or call 410-484-4110 Monday-Thursday from 9 am to 5 pm and Friday from 9 am -2:30 pm for answers to your questions
- Institute of Halacha available Monday-Thursday from 2 to 5 pm, and Friday from 11 am to 2 pm, at 410-484-4110 x238, or email halacha@star-k.org anytime for answers to halachic matters
- Kashrus News & Alerts available via email or on our site; sign up at alerts-subscribe@
 star-k.org Kashrus Kurrents quarterly publication on timely topics of interest to the kosher
 consumer, archived on our site; to subscribe email kashruskurrents-subscribe@star-k.org
- Kosher Classroom offers posters and videos for educational purposes at no charge; email kosherclassrooms@star-k.org or call our office for more info
- Monthly TeleKosher Conference Program Webinars previous recordings are archived on our site; email webinar@star-k.org for signup info
- Organic Certification joint kosher and organic certification available through our partnership with QAI (Quality Assurance International)
- Pre-Purchase Advice recommendations for countertops, and cooking, refrigeration, and dishwashing appliances at star-k.org/prepurchase
- Sabbath Mode Appliance Directory a searchable database of STAR-K certified appliances at star-k.org/appliance
- Sephardic Mehadrin Kashrut Certification STAR-S certification for the Sephardi community
- Shatnez Testing items can be dropped off at the STAR-K office during regular business hours and will be checked for a nominal fee
- Shul Kitchen Guidelines guidance for shul foodservice staff available upon request
- Speakers Bureau offers shiurim and training to community groups upon request

BEHIND SCENES



OF STAR-K KOSHER CERTIFICATION

Sign up now for one of our popular summer training seminars at our Baltimore headquarters

JULY 21-23, 2025

12th Annual Foodservice Mashgiach Training Seminar

An intensive three-day training program for people currently involved – or who wish to become involved – in *hashgacha* in restaurants, catering halls, hotels, and the like. For men and women. Separate seating.

JULY 28-31, 2025

22nd Annual Kashrus Training Program

This four-day program provides *rabbonim*, certifying agency administrators, kollel members, and others serving in *klei kodesh* with a hands-on, practical application of the *Shulchan Aruch* covering the entire spectrum of kosher certification. For men only.

FOR MORE INFORMATION

Contact R' Zvi Goldberg, STAR-K's seminar coordinator, at 410-484-4110 ext. 219

Early registration is advised as each program is limited to 25 attendees and spaces fill up early. To download an application for either seminar, please go to star-k.org/training.



